



Review Substituted Pyrazoles and Their Heteroannulated Analogs—Recent Syntheses and Biological Activities

Mohamed Ramadan ¹, Ashraf A. Aly ²,*¹, Lamiaa E. Abd El-Haleem ², Mohammed B. Alshammari ³, and Stefan Bräse ^{4,5,*}

- ¹ Organic Chemistry Department, Faculty of Pharmacy, Al-Azhar University, Assiut Branch, Assuit 71524, Egypt; elbashamohammed@yahoo.com
- ² Chemistry Department, Faculty of Science, Minia University, El-Minia 61519, Egypt; lamiaaelsayed2013@yahoo.com
- ³ Chemistry Department, College of Sciences and Humanities, Prince Sattam Bin Abdulaziz University, P.O. Box 83, Al-Kharij 11942, Saudi Arabia; m.alshammari@psau.edu.sa
- ⁴ Institute of Organic Chemistry, Karlsruhe Institute of Technology, 76131 Karlsruhe, Germany
- ⁵ Institute of Biological and Chemical Systems (IBCS-FMS), Karlsruhe Institute of Technology, 76344 Eggenstein-Leopoldshafen, Germany
- * Correspondence: ashrafaly63@yahoo.com (A.A.A.); braese@kit.edu (S.B.)

Abstract: Pyrazoles are considered privileged scaffolds in medicinal chemistry. Previous reviews have discussed the importance of pyrazoles and their biological activities; however, few have dealt with the chemistry and the biology of heteroannulated derivatives. Therefore, we focused our attention on recent topics, up until 2020, for the synthesis of pyrazoles, their heteroannulated derivatives, and their applications as biologically active moieties. Moreover, we focused on traditional procedures used in the synthesis of pyrazoles.

Keywords: pyrazole; heteroannulated; synthesis; reactions; biological activity

1. Introduction

Pyrazoles consist of two nitrogen atoms adjacent to three carbon atoms in a fivemembered aromatic ring structure (Figure 1). Due to the broad spectrum of biological activities, the pyrazole ring is considered an interesting class in drug discovery [1].



Figure 1. Structure of pyrazole.

Unsubstituted pyrazole can be represented in three tautomeric forms [2] (Figure 2).

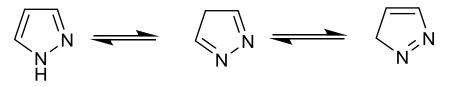


Figure 2. Tautomeric forms of unsubstituted pyrazole.

Interestingly, pyrazoles as a class of azoles, are found in naturally occurring compounds. Kikuchi et al. [3] reported on two compounds, 1-[2-(5-hydroxymethyl-1*H*-pyrrole-



Citation: Ramadan, M.; Aly, A.A.; El-Haleem, L.E.A.; Alshammari, M.B.; Bräse, S. Substituted Pyrazoles and Their Heteroannulated Analogs—Recent Syntheses and Biological Activities. *Molecules* 2021, 26, 4995. https://doi.org/10.3390/ molecules26164995

Academic Editor: Mohammad Alam

Received: 16 July 2021 Accepted: 13 August 2021 Published: 18 August 2021

Publisher's Note: MDPI stays neutral with regard to jurisdictional claims in published maps and institutional affiliations.



Copyright: © 2021 by the authors. Licensee MDPI, Basel, Switzerland. This article is an open access article distributed under the terms and conditions of the Creative Commons Attribution (CC BY) license (https:// creativecommons.org/licenses/by/ 4.0/). 2-carbaldehyde-1-yl)ethyl]-1*H*-pyrazole (**1**) and 1-({[$5-(\alpha-D-galactopyranosyloxy)methyl]-1$ *H* $-pyrrole-2-carbaldehyde-1-yl}-ethyl)-1$ *H*-pyrazole (**2**), which were isolated from an extract of watermelon seeds (Figure 3). Pyrazoles also display innumerable chemical, biological, agrochemical, and pharmacological properties [4]. Moreover, a large number of structurally diverse natural compounds containing azole nucleus constitute an important class of biologically active heterocycles that are gaining more attention in the field of medicinal chemistry [5].

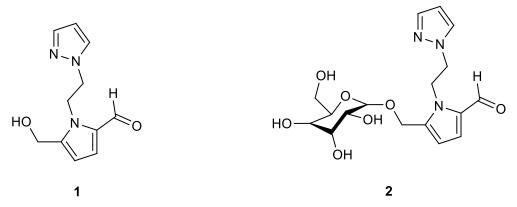


Figure 3. Structure of isolated pyrazoles of watermelon seeds.

Many pyrazoles have shown luminescent and fluorescent agents. Some of these compounds have important applications in material chemistry [6] and as brightening agents [7]. Others exhibit solvatochromic [8] and electroluminescence [9] properties. Moreover, some pyrazoles act as semiconductors [10], liquid crystals [11], and organic light-emitting diodes [12].

In biological aspects, pyrazoles are known to exhibit antibacterial [13], anticancer [14,15], anti-tubercular [16], anti-inflammatory [17,18], antidepressant [19,20], antifungal [21], anxiolytic [22], anti-AIDS [23], and anti-malarial activities [24]. Pyrazoles also exhibit promising antioxidant activities [25], analgesic properties [26], they bind to estrogen receptors [27], they have neuroprotective properties [28], have the capability of binding to the monoamine oxidase enzyme [29], they have antihepatotoxicity properties [30], antileishmanial properties [31], antiproliferative properties [32], are preferred for tissue non-specific alkaline phosphatase inhibitor inhibition [33], act as cyclin-dependent kinase inhibitors [34], have anti-hyperglycemic properties [35], anti-nitric oxide synthases (NOSs) [36], have immuno-suppressant properties [37], and demonstrate insecticidal activities [38].

Pyrazoles are frequently observed as bioactive components in commercially available medicines. For example, **rimonabant** is a cannabinoid ligand and is used for treating obesity; **fomepizole** prevents alcohol dehydrogenase, **celecoxib** is a nonsteroidal antiinflammatory drug (NSAID), specifically, a COX-2 inhibitor, which relieves pain and inflammation, and **sildenafil** is a PDE₅ inhibitor used in the treatment of erectile dysfunction [39] (Figure 4).

This review summarizes the updated methods (until the end of 2020) that are generally used to prepare substituted pyrazoles and their heteroannulated pyrazoles and sheds light on their biological activities. Different approaches can be considered for synthesizing pyrazoles, such as 2 + 2 + 1, 2 + 3, 4 + 1, 6 - 1, etc. (Scheme 1).

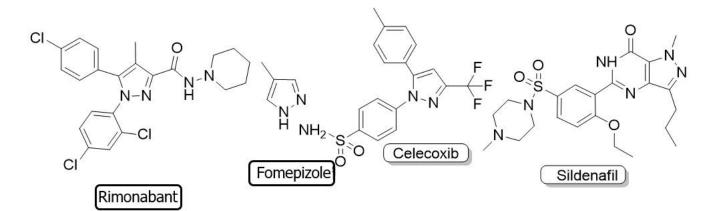
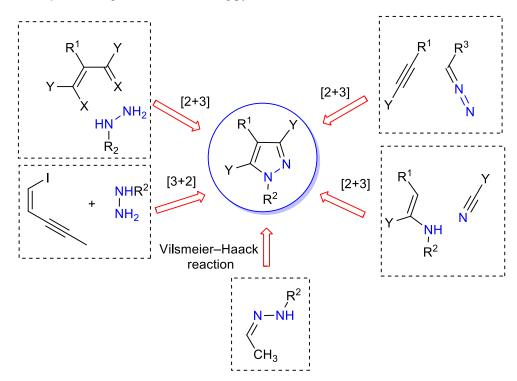


Figure 4. Drug molecules containing pyrazole scaffolds.



Scheme 1. The general approach to form pyrazole derivatives.

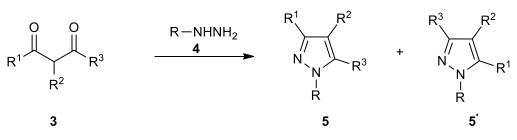
In addition, these methods can be combined with metal-catalyzed, organo-catalyzed, flow chemistry, and other methods. In this context, many methods address atom economy ("green") and multi-component reactions.

2. Synthesis of Pyrazoles

2.1. Cyclocondensation of Hydrazines

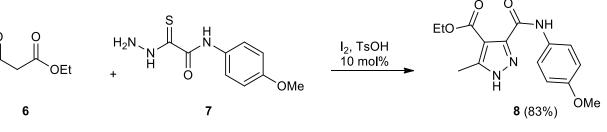
2.1.1. Cyclocondensation of Hydrazines with 1,3-Dicarbonyl Compounds

Cyclocondensation of 1,3-dicarbonyl compounds **3** with substituted hydrazines **4** gave the corresponding substituted pyrazoles regioisomers **5** and **5'** (Scheme 2) in different yield percentages depending on the electronic effects, such as the inductive (electron or withdrawing character) and the steric factors of both substituents R¹ and R³ (R¹ and R³ are unequal). For example, if R¹ constitutes an aryl group and R³ constitutes an alkyl substituent, the reaction proceeds, under conventional conditions, to give the regioisomer **5** as the major product, whereas **5'** is formed in traces. The selectivity obtained is of the order of 98:2 (i.e., R¹ = Ar and R³ = CH₃) [40].



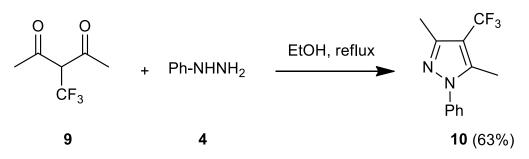
Scheme 2. Knorr synthesis of pyrazoles 5 and 5'.

Iodine was used as a halogenated agent that enhances the cyclization process. Starting with ethyl acetoacetate (6) and oxamic acid thiohydrazide 7 as model substrates (Scheme 3), using an equimolar amount of I_2 in the presence of 10 mol% of TsOH as an additive, afforded pyrazole derivative 8 in 83% yield within 48 h [41]. Different trials using other halogenated agents, such as Br₂, NCS, or NBS, were also carried out. Iodine was proven as the proper one that gave high yields.



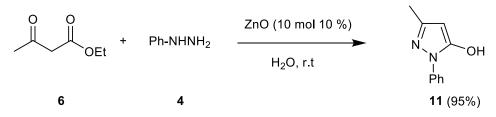
Scheme 3. Synthesis of pyrazole derivative 8.

Ohtsuka et al. [42] prepared 1,3,4,5-tetrasubstituted pyrazole **10** in 63% yield by the condensation of phenyl hydrazine (**4**) with the 2-(trifluoromethyl)-1,3-diketone (**9**) in refluxing ethanol (Scheme 4) [42].



Scheme 4. Synthesis of the 1,3,4,5-tetrasubstituted pyrazole 10.

Girish et al. [43] showed an efficient nano-ZnO procedure that catalyzed the preparation of 3-methyl-1-phenyl-1*H*-pyrazol-5-ol (11) in excellent yield (95%) during the condensation reaction between ethyl acetoacetate and phenylhydrazine (Scheme 5) [43]. Table 1 summarizes the experimental trials used and the optimal conditions of the chosen catalyst and its concentrations.

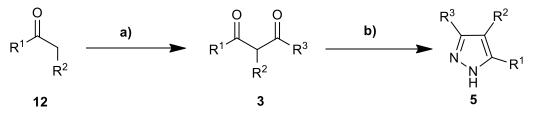


Scheme 5. Synthesis of 3-methyl-1-phenyl-1*H*-pyrazol-5-ol (11).

Entry	Catalyst	Amount (mol%)	Time (min)	Yield (%)
1	ZnO (Bulk)	5	45	50
2	TiO ₂	5	40	30
3	Al_2O_3	5	45	55
4	ZnO (nano)	10	15	95
5	ZnO (nano)	10	25	85
6	ZnO (nano)	20	15	93

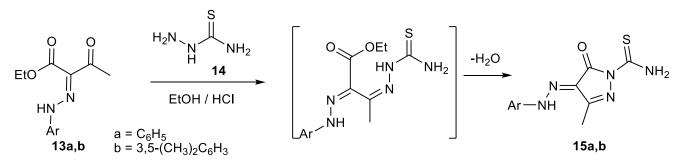
Table 1. Synthesis of 11 under different reaction conditions.

In 2006, Heller and Natarajan synthesized pyrazoles **5** from the reaction between hydrazine and 1,3-diketones (Scheme 6). The diketo compounds **3** were successfully prepared in good yields by lithiation, using lithium bis(trimethylsilyl)amide (LiHMDS), followed by subsequent addition of the acid chlorides (Scheme 6) [38].



Scheme 6. Synthesis of trisubstituted pyrazoles 5. Reagents and conditions; (a) i—2.1 eq LiH-MDS, Toluene/THF, 0 °C, 1 min, ii—1 eq R³COCl, r.t, 1 min; (b) i—34 eq NH₂NH₂·₂O, ii—EtOH/THF/Toluene/AcOH (10:7:5:5), reflux 5 min.

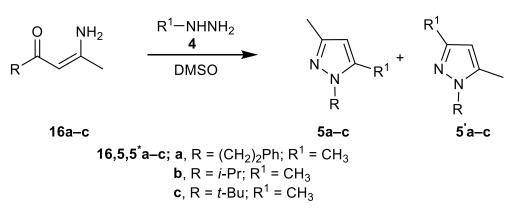
3-Methyl-5-oxo-4-(2-arylhydrazono)-4,5-dihydro-1*H*-pyrazole-1-carbothioamides **15***a*,**b** obtained from the reaction of ethyl 3-oxo-2-(2-arylhydrazono)butanoates **13***a*,**b** with thiosemicarbazide (**14**) (Scheme 7) [44]. Reaction proceeds via condensed products are shown in Scheme 7.



Scheme 7. Synthesis of pyrazoles 15a,b.

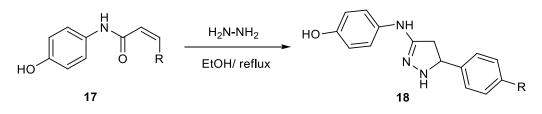
2.1.2. With α , β -Unsaturated Ketones

The regioselectivity of the reaction of various β -aminoenones on different monoalkyl, acetyl-, methoxycarbonylhydrazine, and semicarbazide was studied by Alberola et al. [45]. They found that the smallest bulky group, when attached at the β -position of the enone, obtained high regioselectivity from the reaction of β -aminoenones **16a**-**c**, which possessed the least bulky substituent (CH₃) in the β -position with alkyl hydrazines **4**, in DMSO. Subsequently, pyrazoles **5a**-**c** and **5'a**-**c** were obtained with high regioselectivity (Scheme 8) [45]. When different β -aminoenones **16a**-**c** with bulkier β -substituents were used, the reactivity towards product formation decreased, but more important than this decrease in reactivity was the drop in regioselectivity. This phenomenon was greater when R¹ and the alkyl hydrazine were bulkier [45]. Compounds **5a**-**c** were formed in yield percentages from 78–97% compared with their regioisomers **5'a**-**c** [45].





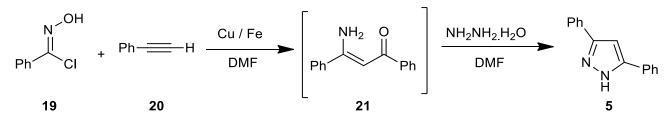
Sahu et al. [46] prepared a group of 4-(5-substituted aryl-4,5-dihydropyrazole-3-ylamino)phenols **18** (Scheme 9) from the reaction of *N*-(4-hydroxyphenyl)-3-phenylacrylamides **17** with hydrazine hydrate [46].



 $R = H, NO_2, OCH_3, CI, OH$

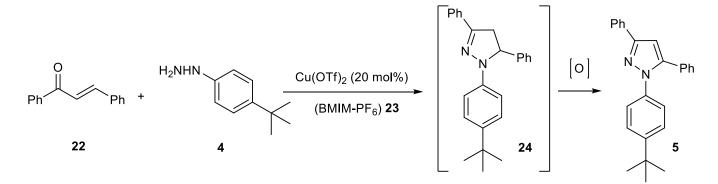
Scheme 9. Synthesis of 4-(5-substituted aryl-4,5-dihydropyrazole-3-yl-amino)phenols 18.

Kovacs et al. [47] developed a technique for preparing 3,5-disubstituted pyrazole 5 via Cu/Fe catalyzed coupling between phenylacetylene (20) and an oxime 19 in DMF as a solvent provided the β -aminoenone 21. In the one-pot procedure, the valuable β -aminoenone was transformed into 5 with the addition of hydrazine hydrate (Scheme 10) [47].



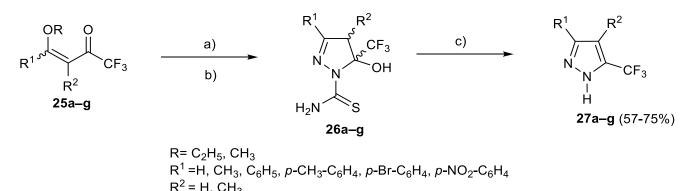
Scheme 10. Synthesis of 3,5-diphenyl-1*H*-pyrazole 5.

Rao et al. [48] described a method to prepare pyrazole derivative 5 via condensation of a chalcone 22 with *p*-((*t*-butyl)phenyl)hydrazine 4 in the presence of copper triflate and 1-butyl-3-methylimidazolium hexafluorophosphate [BMIM-PF₆] 23 as a catalyst. The reaction proceeded via the formation of compound 24 (Scheme 11) [48]. Further optimization of the reaction conditions was carried out by changing solvents, catalysts, and catalyst loading. The use of 20 mol% Cu(OTf)₂ in 23 gave the desired product 5 in excellent yield (82%). When Cu(OTf)₂ was replaced with other catalysts, such as *p*-TSA, Sc(OTf)₃, Ce(OTf)₃, Zn(OTf)₂, AgOTf, or Yb(OTf)₃, a mixture of 24 and 5 was observed. The use of Ce(OTf)₃ in 23 resulted in a 75% yield of 24 along with 10% of 5, whereas the use of *p*-TSA in 23 gave 69% of 24. The obtained data indicate that Cu(OTf)₂ was involved in the aerobic oxidation of 24 to 5. It is necessary to mention that 5 was not formed in the absence of $Cu(OTf)_2$ in 23 ionic liquids, and only 24 was isolated in 20% yield along with the starting material, and the yield of 24 did not increase with increasing the time up to 2 h [48].



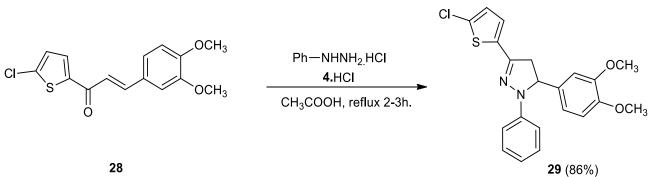
Scheme 11. Synthesis of 1,3,5-trisubstituted pyrazole 5.

Bonacorso et al. [49] synthesized a series of 3-aryl(alkyl)-5-triflfluoromethyl-1*H*-pyrazoles **27a–g** from the reaction of 4-alkoxy-4-aryl(alkyl)-1,1,1-triflfluoro-3-buten-2-ones **25** with thiosemicarbazide (**14**). The reaction gave the corresponding 5-hydroxy-5-triflfluoromethyl-1-pyrazole thiocarboxamides **26**. Subsequently, dehydration and removal of the thiocarboxyamide group with sulfuric acid 96% produced the desired products **27a–g** in 57–75% yields (Scheme 12) [49]. It was concluded that the presence of the thiocarboxyamide group on position 1 of the pyrazolines **26** acts as a protective group with an electron-withdrawing effect, hindering the elimination of water and the subsequent aromatization of the five-membered ring. The presence of a trifluoromethyl group on the vinyl ketones **25** and the thiocarboxyamide group on the dinucleophile (thiosemicarbazide) was the determining factor of the regiochemistry of the reaction. Moreover, the presence of α -alkyl- and β -alkyl[aryl]-substituent on the vinyl ketones **25** did not show observable effects on the regiochemistry of the reaction.



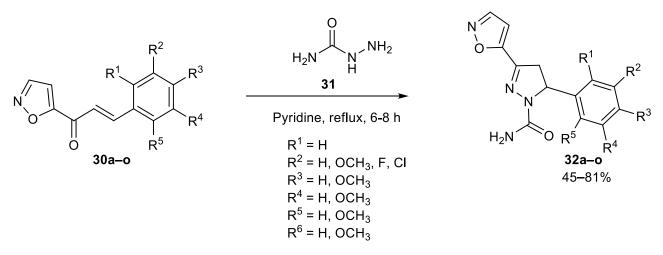
Scheme 12. Synthesis of 3-aryl(alkyl)-5-triflfluoromethyl-1*H*-pyrazoles **27a–g**. Reagents and conditions; (a) NH₂NHC(S)NH₂ (**14**), CH₃OH; (b) r.t. to 45 °C, 20–24 h; (c) H₂SO₄ 96%, reflux, 4 h.

Synthesis of pyrazoles substituted by thiophene moiety **29** could be carried during the reaction of chalcone-type compound **28** with phenyl hydrazine hydrochloride **4**-HCl via 3 + 2 annulations (Scheme 13). The obtained thiophene-pyrazole hybrids **29** were screened as antimicrobial and antioxidant agents (Scheme 13) [50].



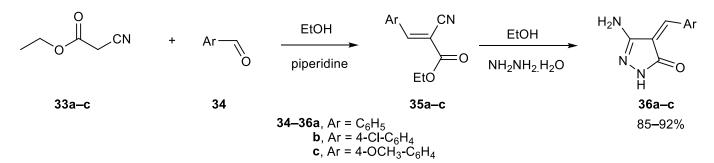
Scheme 13. Synthesis of pyrazole derivatives 29.

A series of dihydropyrazole-1-carboxamides 32a-o were obtained by the base-catalyzed condensation of isoxazolyl chalcones 30 with semicarbazide (31) (Scheme 14) [51]. The preliminary in vitro antitubercular activity of the synthesized pyrazoles 32a-o was performed by the microplate Alamar Blue assay (MABA) using isoniazid ($0.25 \ \mu g/mL$) as the positive control.



Scheme 14. Synthesis of isoxazole appended 1-carboxamido-4,5-dihydro-1*H*-pyrazoles 32a-o.

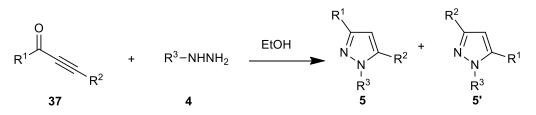
Similarly, pyrazole derivatives **36a–c** were obtained via reaction of α_{β} -unsaturated ketones 35, together with hydrazine, as indicated in Scheme 15. The carboxylated multiwalled carbon nanotubes/dolomite (MWCNTs) successfully grafted the surface of the obtained compounds. Good antibacterial activity toward some pathogenic types of bacteria was found for the synthesized compounds [52].



Scheme 15. Synthesis of pyrazole derivatives 36a-c.

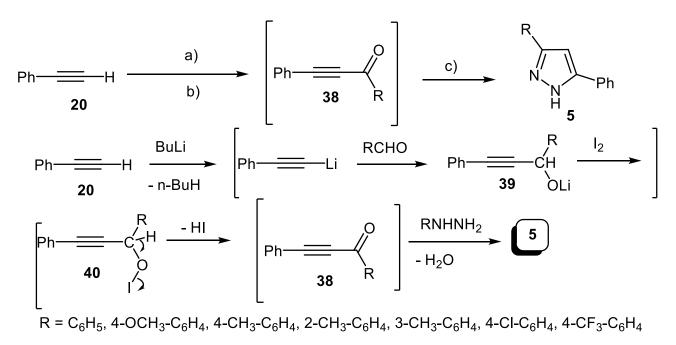
2.1.3. With Acetylenic Compounds

The cyclocondensation reaction of acetylenic ketones **37** with hydrazine derivatives **4** yielded nearly equal yields percentages of the two regioisomers **5** and **5'** (Scheme **16**) [53].



Scheme 16. Cyclocondensation reaction of hydrazine derivatives on the acetylenic ketones 37.

Harigae et al. [54] reported on the synthesis of 3,5-disubstituted pyrazole 5 with high regioselectivity in a one pot procedure via the reaction of phenylacetylene (20) with aromatic aldehydes 34, molecular iodine, and hydrazines 4 (Scheme 17) [54]. The mechanism explains the formation of acyl phenylacetylene 38 due to the lithiation process that generates an acetylenic nucleophilic site and attacks the aldehydic carbonyl to form the intermediate 39 (Scheme 17). Subsequently, the formed nucleophilic center would attack to the iodine molecule to form the intermediate 40, which executes HI to form 38 (Scheme 17) [54]. The formed intermediate 38 with substituted hydrazines would give compounds 5 accompanied by the elimination of H_2O (Scheme 17).

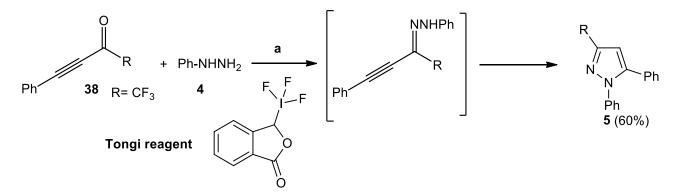


Scheme 17. Synthesis of 3,5-disubstituted pyrazole 5. Reagents and conditions; (a) *n*-BuLi (1.1 eq), THF, 0 °C; (b) ArCHO **34**/ I₂(1.05 eq); (c) RNHNH₂ **4** (2.0 eq).

Ji et al. [55] reported on an efficient procedure for synthesizing 3-trifluoromethylpyrazole 5 in 60% yield via trifluoromethylation/cyclization of acetylenic ketones **38** with phenylhydrazine **(4)** using (1-trifluoromethyl-1,2-benziodoxol-3(1*H*)-one) (Togni reagent) (Scheme **18**) [55].

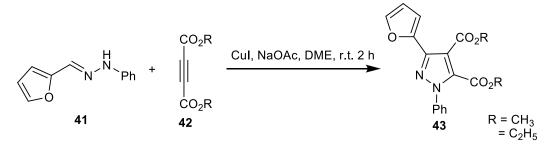


10 of 71



Scheme 18. Synthesis of 3-trifluoromethylpyrazoles 5. Reagents and conditions; (a) Togni reagent, CH₃CN, H₂O (20:1), r.t., 24 h.

Ma et al. [56] developed an efficient copper-catalyzed reaction to prepare polysubstituted pyrazoles **43** from phenylhydrazones **41** and dialkyl acetylenedicarboxylates **42** (Scheme 19). Table 2 summarizes the reaction conditions from the molar ratios of the catalyst and base. Moreover, the reaction yields the products in the absence of a catalyst and case of nitrogen atmosphere. The best condition was equal equivalents of the starting substances, base, catalyst, and N₂ atmosphere [56].



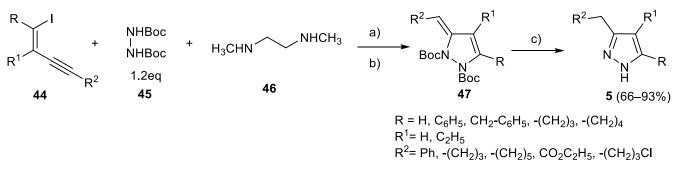
Scheme 19. Synthesis of polysubstituted pyrazoles **43** (**41** (0.2 mmol), **42** (0.2 mmol), base (0.2 mmol), catalysts (0.02 mmol) in 2 mL of solvent for 2 h under air).

Entry	Catalyst	Base	Solvent	Yield (%) ^a
1	CuI	NaOAc	DME	73
2 ^b	CuI	NaOAc	DME	44
3	CuI	-	DME	trace
4 ^c	CuI	NaOAc	DME	75
5 d	CuI	NaOAc	DME	75
6	-	NaOAc	DME	0

Table 2. Synthesis of 43 under different reaction conditions.

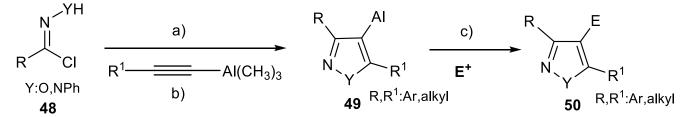
^a Isolated yield. ^b Reaction was carried out with 0.2 equiv. of base. ^c Reaction was carried out with 2 equiv. of base. ^d Reaction was carried out with 1.0 equiv. of base under nitrogen.

Martín et al. [57] reported a facile method in preparing pyrazoles 5 via Cu-catalyzed domino C-N coupling hydroamination reaction (Scheme 20). The procedure involving the reaction of acetylenes 44 and diamine 45 in the presence of copper (I) iodide and N^1 , N^2 -dimethylethan-1,2-diamine (46) under reflux of THF at 80 °C to give 47 and then pyrazoles 5 were formed in 66–93% yields (Scheme 20) [57].



Scheme 20. Synthesis of pyrazoles **5**. Reagents and conditions; (a) 5 mol% CuI; (b) 1.5 eq Cs₂CO₃, THF, 80 °C, 6–16 h, (c) 10 eq TFA, CH2Cl2, r.t.-2h.

In 2011, Jackowski et al. showed heterocycles **50** could be obtained by a simple metalation cyclization process (Scheme 21).

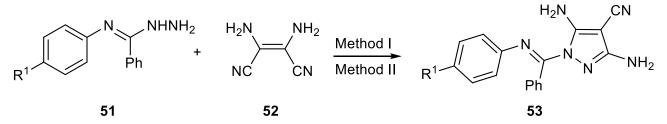


Scheme 21. Synthesis of trisubstituted pyrazoles **50**. Reagents and conditions; (a) Al(CH₃)₃, toluene, r.t. = 5 min; (b) 1 eq, 50 °C, 1 h; (c) E+ = (EX): D (CH₃OD, Cl (NCS), I (NIS), CONH₂ (Cl₃C-NCO).

The carbon–aluminum bond can react further with several electrophiles without the need for transmetalation, providing direct access to trisubstituted pyrazoles **50** (Scheme 21) [58].

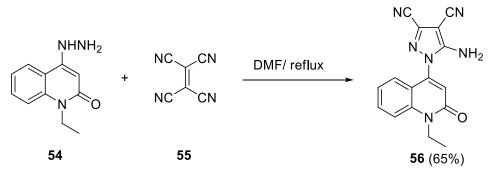
2.1.4. With π -Deficient Compounds

Aly et al. reported that *N*-arylbenzamidrazones **51** reacted with diaminomaleonitrile (**52**) in EtOH/Et₃N (Method I) to give substituted pyrazoles **53** (Scheme 22). When microwave irradiation assisted the former reaction for a few min, the corresponding compounds **53** were obtained in good yields (75–87%, Method II, Scheme 22) [59].



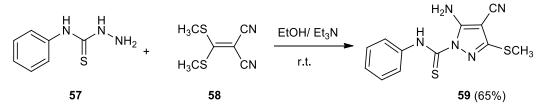
Scheme 22. MW assisted synthesis of pyrazoles 53. Reagents and conditions. Method (I) EtOH/Et3N, reflux 10–16 h (10–25%). Method (II) MW (75–87%).

In addition, Aly et al. prepared 5-amino-1-(1-ethyl-2-oxo-1,2-dihydroquinolin-4-yl)-1*H*-pyrazole-3,4-dicarbonitrile (**56**) from the reaction 2-quinolonyl hydrazine **54** with 1,1,2,2ethenetetracarbonitrile (**55**) (Scheme 23). Compound **56** was evaluated as good antiproliferative EGFR-TK inhibitors against many tumor cell lines (Scheme 23) [60].



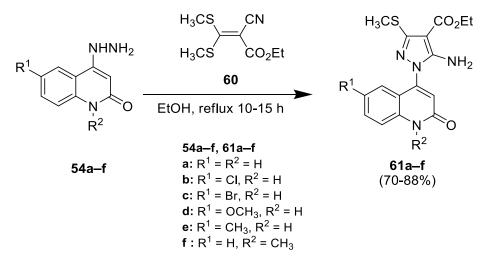
Scheme 23. Synthesis of 4-pyrazoloquinolin-2-one 56.

Gentle heating at 50 °C of equimolar solutions of *N*-phenylhydrazinecarbothioamide (57) and 2-bis(methylthio)methylene)malononitrile (58) in absolute ethanol containing 0.5 mL Et₃N for 3 h gave compound 59 in 65 % yield (Scheme 24) [61].



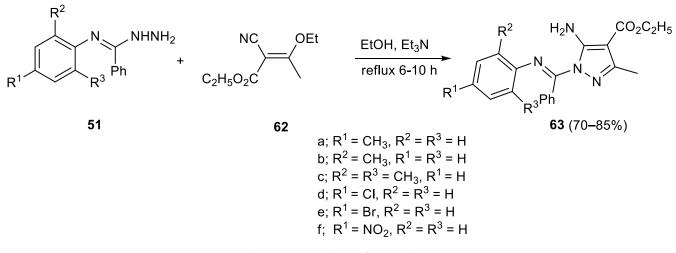
Scheme 24. Synthesis of pyrazole 59.

Aly and his co-workers also investigated the antioxidant activity, anti-apoptotic activity, and caspase-3 inhibition of pyrazoloquinolinones **61a–f** as described in Scheme 25. Formation of **61a–f** was established via the reaction of 2-quinoloyl-4-hydrazines **54a–f** with ethyl 2-cyano-3,3-bis(methylthio)acrylate (**60**) (Scheme 25). Compound **61c** was the most potent against inflammation, whereas **61d** showed the most active caspase-3 [61].



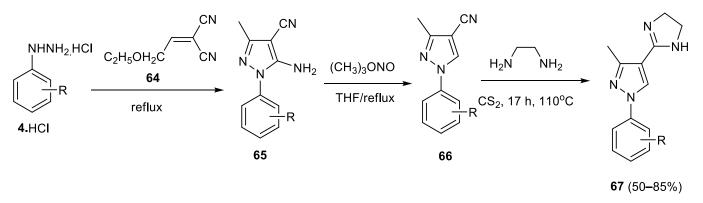
Scheme 25. Pyrazoloquinolinones 61a–f with antioxidant and anti-apoptotic activity, and caspase-3 inhibition.

In 2017, Aly et al. showed that amidrazones **51** reacted with ethyl 2-cyano-3-ethoxybut-2-enoate (**62**) in refluxing absolute EtOH containing triethylamine (Et₃N), compounds **63** (70–85%) were obtained, after chromatographic purification and recrystallization (Scheme 26) [62].



Scheme 26. Synthesis of pyrazoles 63.

1-Aryl-4-(4,5-dihydro-1*H*-imidazol-2-yl)-3-methyl-1*H*-pyrazoles **67** were obtained in three steps as outlined in Scheme 27.

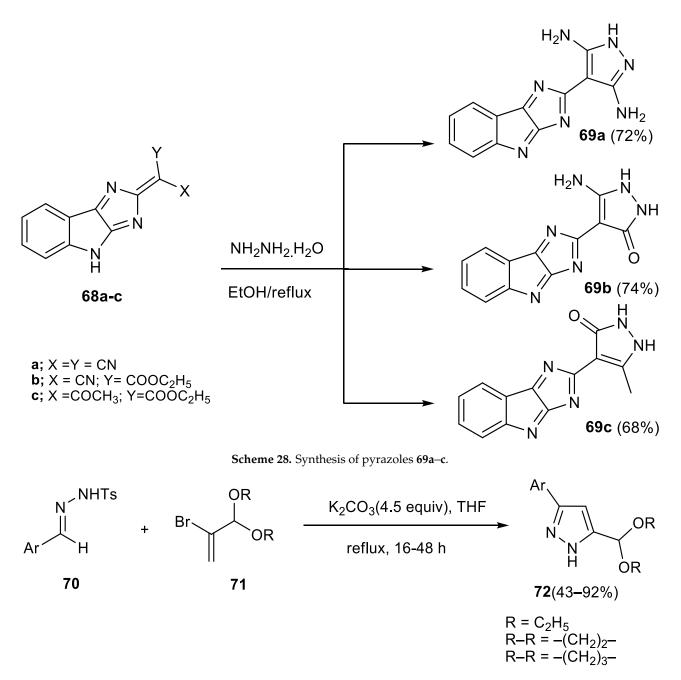


Scheme 27. Synthesis of pyrazoles 65-67.

Compounds **67**, which were obtained in 50–85% yields (Scheme 27), showed good antithrombotic activity in a murine model of arterial thrombosis [63].

Synthesis of pyrazole derivatives **69a–c** bearing imidazo[4,5-*b*]indole moiety was achieved by the reaction of ylidenes **68a–c** with hydrazine hydrate (Scheme 28). The obtained products were successfully examined for their antibacterial activities against four bacterial strains (*Bacillus subtilis, Staphylococcus aureus, Escherichia coli,* and *Pseudomonas aeruginosa*) and antifungal activities against two fungi (*Aspergillus flavus* and *Candida albicans*) [64].

N-Tosyl hydrazones **70** with unactivated bromovinyl acetals **71** via 1,3-dipolar cycloaddition reaction to give 3,5-disubstituted **72** pyrazoles was obtained in yields of up to 92% (Scheme 29) [65].



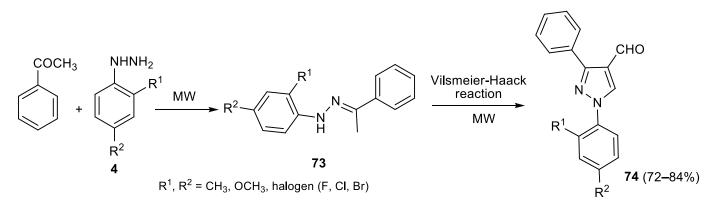
Scheme 29. Synthesis of 3,5-disubstituted pyrazoles 72.

2.1.5. Via Vilsmeier-Haack Reaction

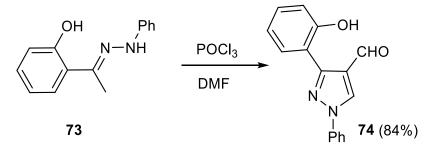
In 2014, Selvam et al. [66] reported that when acetophenone, substituted phenyl hydrazine (4) in DMF were exposed to MW at 200 W intermittently at 10 s intervals, reaction provided 1-substituted phenyl-2-(1-phenyl-ethylidene)hydrazines 73. When compound 73 was added portion-wise with Vilsmeier–Haack reagent (POCl₃–DMF/SiO₂), and the powder is then irradiated in a microwave oven at 400 W intermittently at 30 s intervals, pyrazoles 74 were obtained in moderate to good yields (Scheme 30) [66].

Lokhande et al. prepared 3-(2-hydroxyphenyl)-1-phenyl-1*H*-pyrazole-4-carbaldehyde (74) using the Vilsmeier–Haack reaction. The condensation process of a hydrazone 73 in $POCl_3/DMF$ as a solvent gave the 4-formyl pyrazole derivative 74 (Scheme 31) [67].



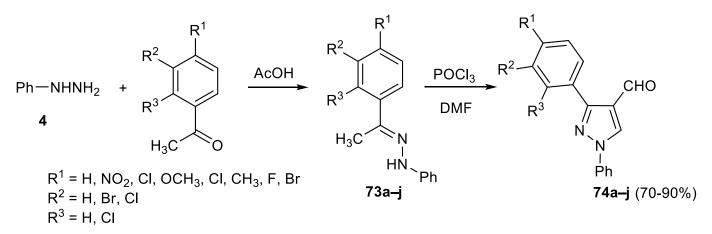


Scheme 30. MW assisted the Vilsmeier-Haack reagent in the synthesis of pyrazoles 74.



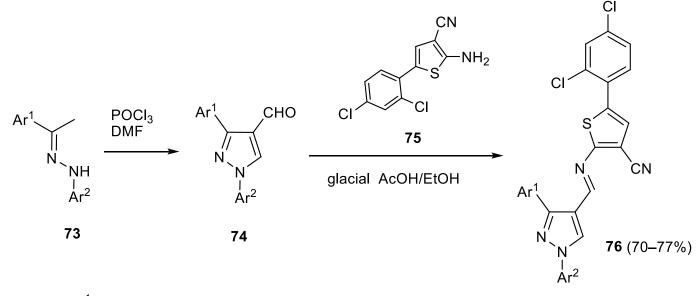
Scheme 31. Synthesis of pyrazole-4-carbaldehyde 74.

A series of pyrazole derivatives **74a**–**j** has been obtained from arylhydrazones **73a**–**j** via a Vilsmeier–Haack reaction. Among them, a *p*-nitrophenyl moiety connected to a pyrazole scaffold exerted the highest anti-inflammatory activity, which is superior to the standard diclofenac sodium (Scheme 32) [68].

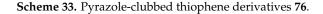


Scheme 32. Synthesis of pyrazole-4-carbaldehyde derivatives 74.

A series of pyrazole derived by thiophene derivatives **76** was achieved. As 1,3disubstituted-1*H*-pyrazole-4-carbaldehydes **74** were synthesized by Vilsmeier–Haack reaction of hydrazones **73** (Scheme **33**). Subsequently, a reaction of **74** with 2-amino-5-(2,4dichlorophenyl)thiophene-3-carbonitrile (**75**) in the presence of a catalytic amount of glacial acetic acid in ethanol provided **76** in good yields (Scheme **33**) [69]. The obtained products were then evaluated for their antibacterial, anti-inflammatory, and antitubercular studies.



 $Ar^{1} = C_{6}H_{5}, 4-F-C_{6}H_{4}, 4-CI-C_{6}H_{4}, 4-Br-C_{6}H_{4}, 4-CH_{3}-C_{6}H_{4}, 4-OCH_{3}-C_{6}H_{4}, 3-thienyl Ar^{2} = C_{6}H_{5}, 4-CI-C_{6}H_{4}$



Pyrazole-4-carbaldehyde sulfonate derivatives **74a**–**f** were synthesized via Vilsmeier– Haack reaction hydrazone of sulfonic acids **73a**–**f** with acetophenones. Treatment of compounds **74a**–**f** with thiazolidine-2,4-dione gave the corresponding condensed products **77a**–**f** (Scheme 34) [70].

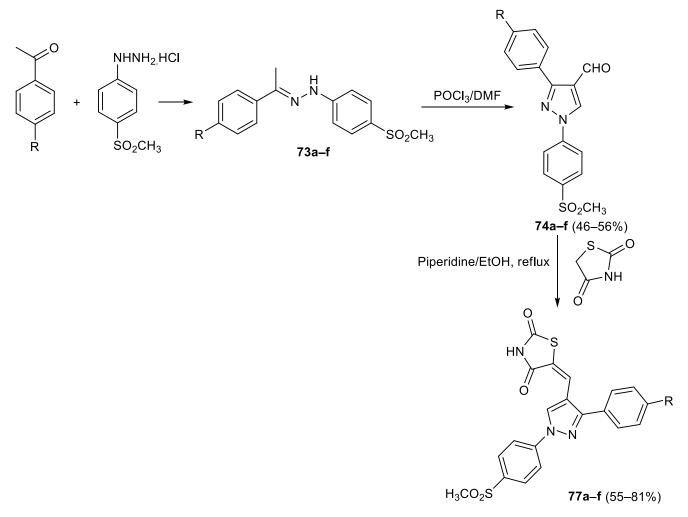
Compounds **77a–f** were evaluated for their COX inhibition, AI activity, ulcerogenic liability, and anti-diabetic activity. The target compounds were assessed in vitro against α -glucosidase and β -glucosidase, in vivo hypoglycemic activity in addition to PPAR γ activation study. Two derivatives gave higher COX-2 S.I. (8.69–9.26) than the COX-2 selective drug celecoxib (COX-2 S.I. = 8.60) and showed the highest AI activities and the lowest ulcerogenic than other derivatives. Moreover, these derivatives showed higher inhibitory activities against α - and β -glucosidase (% inhibitory activity = 62.15 and 55.30 for α -glucosidase and 57.42 and 60.07 for β -glucosidase) than reference compounds (acarbose with % inhibitory activity = 49.50 for α -glucosidase and D-saccharic acid 1,4-lactone monohydrate with % inhibitory activity = 53.42 for β -glucosidase) and also showed good PPAR- γ activation and good hypoglycemic effect in comparison to pioglitazone and rosiglitazone.

Similarly, two sets of trisubstituted pyrazole derivatives **78a–e** and **79a–e** were synthesized by the steps shown in Scheme 35. The obtained products were evaluated for their anti-inflammatory effects, cyclooxygenase (COX) inhibitory activity, and ulcerogenic liability (Scheme 35) [71]. Some derivatives of compounds **78a–e** and **79a–e** showed considerable edema inhibition percentage range compared with celecoxib (13–93% and 58–93%, respectively) at different time intervals. Compound **79e** showed the best screening results if compared with celecoxib (inhibition % = 93.62 and 93.51% at 5 h, COX-1/COX-2 selectivity index SI = 215.44 and 308.16, and ulcer index = 7.25 and 8, respectively).

2.2. Pyrazoles from Diazo Compounds

Diazoalkanes served as starting materials for the classical Pechmann reaction. Aggarwal et al. reported a one-pot approach proposed using diazo compounds **81** generated in situ from tosyl hydrazone salts **80** (Scheme 36). Direct 1,3-cycloaddition of diazo compounds **81** would afford the pyrazole **5** after an aromatization of the cycloadduct intermediate **82** (Scheme 36) [72].



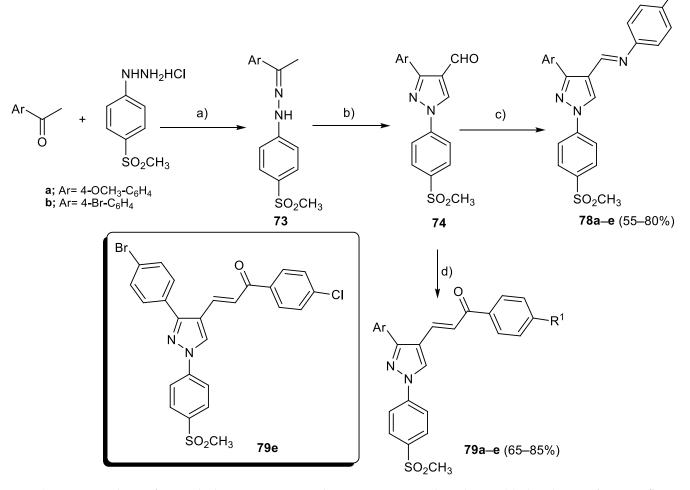


Scheme 34. Synthesis of pyrazole sulfonate derivatives 77a–f.

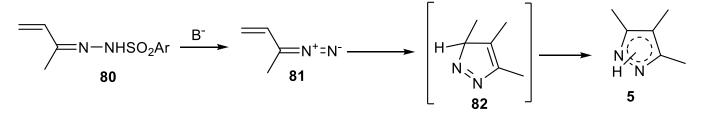
1,3,4,5-Tetrasubstituted pyrazoles **85** were synthesized in moderate to good yields through the one-pot reaction of the Huisgen zwitterion from triphenylphosphine in dimethoxyethane (DME) and dialkyl azodicarboxylates **83** with 3-substituted allenoates **84** (Scheme 37) [73].

In 2006, Hari et al. [74] synthesized di- and trisubstituted pyrazoles **89** by the reaction of (diazomethyl)trimethylsilane (**86**) with MgBr₂ and ketones to give **87**, which subsequently reacted with ethyl propiolate (**88**) or dimethyl acetylenedicarboxylate (**42**) under reflux of THF to give pyrazoles **89** (Scheme 38) [74].

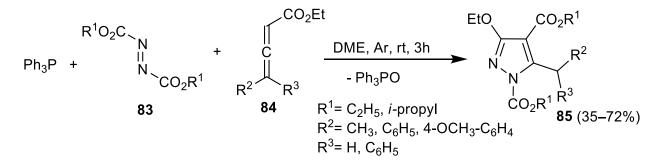
Cross-coupling/electrocyclization reaction of substituted acyclic and cyclic enol triflates **90** with diazoacetates **91** provided the corresponding 3,4,5-trisubstituted pyrazoles **93** [75]. The reaction of **90** with **91** in the presence of *N*-methylmorpholine (NMM, Scheme 39) was established via the formation of intermediate **92** (Scheme 39) [75].



Scheme 35. Synthesis of pyrazole derivatives **78a–e** and **79a–e**. Reagents and conditions; (a) glacial AcOH/EtOH, reflux; (b) POCl3/DMF; (c) R1-Ph-NH2, glacial AcOH/EtOH, Reflux; (d) R₂-Ph-CO-CH₃, glacial AcOH/EtOH, reflux.

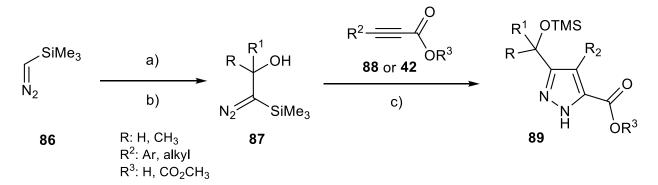


Scheme 36. Formation of pyrazoles 5 via intramolecular cycloaddition of vinyldiazonium salt 81.

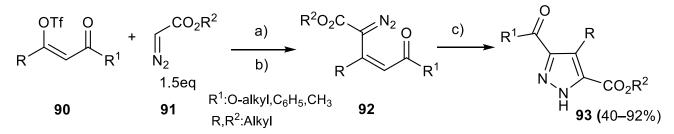


Scheme 37. One-pot synthesis of pyrazoles 85.

 R^1

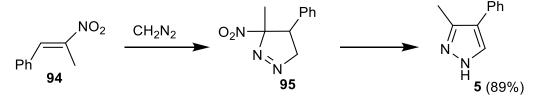


Scheme 38. Synthesis of pyrazole derivatives **89**. Reagents and conditions; (a) 1.2 eq. *n*-BuLi/THF, -78 °C, 20 min; (b) 1–1.2 eq.MgBr₂,10 min, 2.1 eq.RCOR',1.5 h; (c) THF, reflux, 1 d.



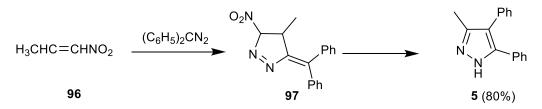
Scheme 39. Synthesis of pyrazole derivatives **93**. Reagents and conditions; (a) 5 mol% Pd(PPh₃)₄; (b) 2 eq. NMM. DMF, r.t., 3–6 h; (c) 60 °C, 12–18 h.

Parham et al. [76] developed a facile reaction of (*Z*)-(2-nitroprop-1-en-1-yl)benzene **94** with diazomethane to give pyrazoline **95** that lose the nitro group as oxides of nitrogen on heating, or with acids or bases, to give 3-methyl-4-phenyl-1*H*-pyrazole **5** (Scheme 40) [76].



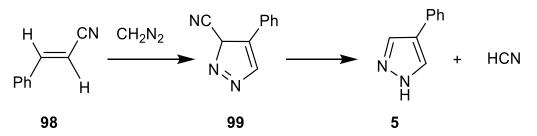
Scheme 40. Synthesis of 3-methyl-4-phenyl-1H-pyrazole 5.

The group mentioned above also reported that diphenyl diazomethane and secondary nitroolefin **96** gave 5,5-diphenyl-3-nitro pyrazoline **97**, which rearrange as shown when treated with acids or bases to give 3-methyl-4,5-diphenyl-1*H*-pyrazole **5** (Scheme 41) [77].



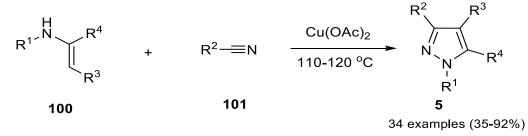
Scheme 41. The reaction of diphenyl diazomethane and secondary nitro olefins **96**; synthesis of pyrazole **5**.

Auwers et al. [78] prepared the pyrazole **5** from the reaction of cinnamonitrile **98** with diazomethane, which gave an unstable pyrazoline **99** that losses hydrogen cyanide and gave **5** (Scheme 42) [78].



Scheme 42. The reaction of cinnamonitrile 98 with diazomethane.

Julia et al. [79] reported on the synthesis of 1,3,4,5-tetrasubstituted pyrazoles **5** (Scheme 43) via the reaction **100** with various substituted nitriles **101** in the presence of cupper acetate at 110–120 $^{\circ}$ C (Scheme 43) [79].



 $\begin{array}{l} \mathsf{R}^{1} = 4\text{-}\mathsf{NO}_{2}\text{-}\mathsf{C}_{6}\mathsf{H}_{4}, \, 4\text{-}\mathsf{F}\text{-}\mathsf{C}_{6}\mathsf{H}_{4}, \, 4\text{-}\mathsf{C}\mathsf{H}_{3}\text{-}\mathsf{C}_{6}\mathsf{H}_{4}, \, 3\text{-}\mathsf{C}\mathsf{H}_{3}\text{-}\mathsf{C}_{6}\mathsf{H}_{4}, \, 2\text{-}\mathsf{C}\mathsf{H}_{3}\text{-}\mathsf{C}_{6}\mathsf{H}_{4}, \\ \mathsf{R}^{2} = \mathsf{C}_{2}\mathsf{H}_{5}, \, \mathsf{C}_{6}\mathsf{H}_{5}, \, 3\text{-}\mathsf{C}\mathsf{F}_{3}\text{-}\mathsf{C}_{6}\mathsf{H}_{4}, \, \mathsf{C}\mathsf{H}_{3}, \, \mathsf{C}\mathsf{D}_{3}, \, \mathsf{C}\mathsf{H}(\mathsf{C}\mathsf{H}_{3})_{2} \\ \mathsf{R}^{3} = \mathsf{C}\mathsf{O}_{2}\mathsf{C}\mathsf{H}_{3}, \, \mathsf{C}\mathsf{O}_{2}\mathsf{C}_{2}\mathsf{H}_{5}, \, \mathsf{C}\mathsf{O}_{2}\mathsf{C}\mathsf{H}_{2}\text{-}\mathsf{C}_{6}\mathsf{H}_{5} \\ \mathsf{R}^{4} = \mathsf{H}, \, \mathsf{C}\mathsf{H}_{3}, \, \mathsf{C}_{6}\mathsf{H}_{5} \end{array}$

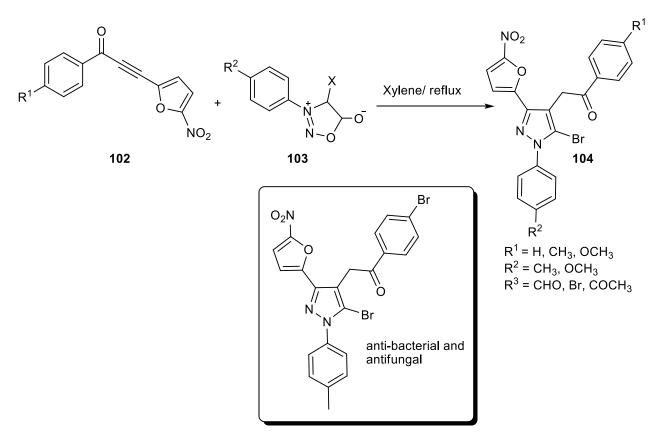
Scheme 43. Facile synthesis of tetrasubstituted pyrazoles 5.

2.3. Heterocyclic Ring Rearrangement

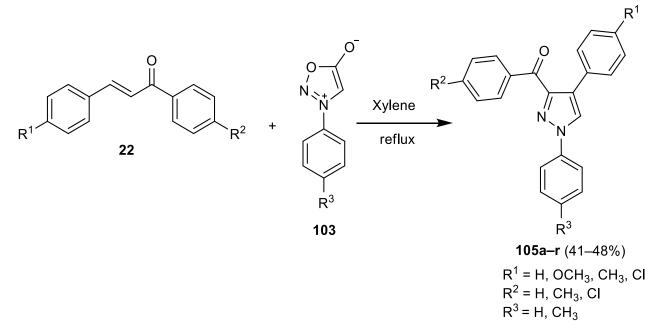
Rai et al. [80] reported on the synthesis of nitrofuran containing 1,3,4,5-tetrasubstituted pyrazole derivatives **104** (Scheme 44). Compounds **104** were obtained by refluxing 3-(5-nitrofuran-2-yl)-1-phenylprop-2-yn-1-ones **102** with 4-bromo-3-(aryl)-4,5-dihydro-1,2,3-oxadiazol-3-ium-5-olates **103** in xylene. Compound 2-(5-bromo-3-(5-nitrofuran-2-yl)-1-(*p*-tolyl)-1*H*-pyrazol-4-yl)-1-(4-bromophenyl)-ethan-1-one (Scheme 44) showed highest antibacterial and antifungal activity than all other compounds [80].

Chen et al. conducted the synthesis of a trisubstituted pyrazole **105**, in 41–48% yields, via 1,3-dipolar cycloaddition reaction between arylsydnones **103** and α , β -unsaturated ketones **22** in dry xylene (Scheme 45) [81].

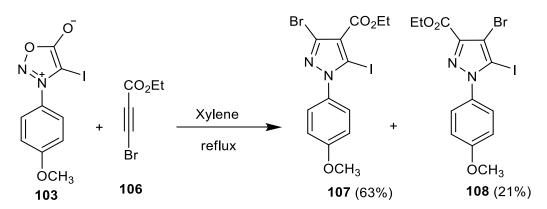
Delaunay et al. [82] described the synthesis of the two regioisomeric 1,3,4,5-substituted pyrazoles **107** and **108** by a cycloaddition reaction of a 4-iodo-3-(4-methoxy phenyl)-1,2,3-oxadiazol-3-ium-5-olate **103** with ethyl bromopropiolate (**106**). The separation of pyrazoles **107** and **108** was easily performed by silica gel chromatography (Scheme 46) [82].



Scheme 44. Synthesis of 1,3,4,5-tetrasubstituted pyrazole derivatives **104**.

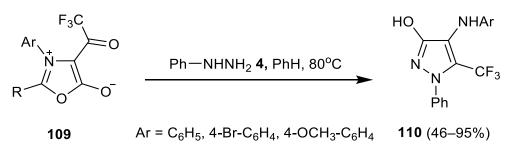


Scheme 45. Synthesis of trisubstituted pyrazoles 105.



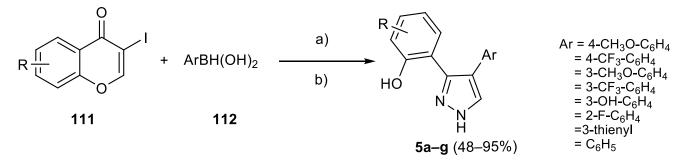
Scheme 46. Synthesis of the two regioisomeric 107 and 108.

5-Trifluoromethyl-3-hydroxypyrazoles **110** (Scheme 47) were readily prepared from 4-trifluoroacetyl-1,3-oxazolium-5-olates **109** and phenyl hydrazine (**4**) [83].



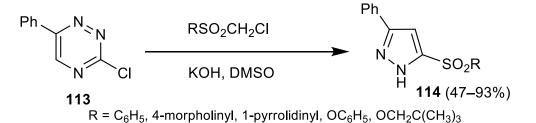
Scheme 47. Transformation of oxazoles 109 into pyrazoles 110.

Xie et al. [84] have developed an efficient protocol to prepare 3,4-diarylpyrazoles 5 in 48–95% yields [84]. The strategy involves sequential Suzuki coupling between iodochromones **111** and phenylboronic acids **112** in the presence of $Pd(PPh_3)_4$ and K_2CO_3 , followed by condensation with hydrazine hydrate (Scheme 48) [84].

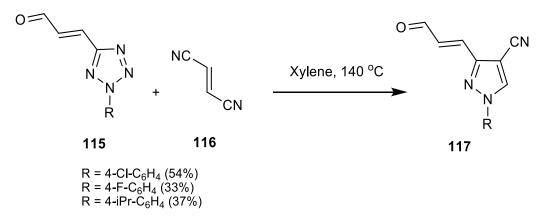


Scheme 48. Preparation of 3,4-diarylpyrazoles 5. Reagents and conditions; (a) 2% Pd(PPh₃)₄; (b) 2 eq K₂CO₃, THF, reflux.

Rykowski et al. [85] prepared pyrazoles from triazines by condensation of 3-chloro-6-phenyl-1,2,4-triazines **113** on α-chlorosulfonyls in the presence of KOH and DMSO as a solvent to give the corresponding pyrazoles **114** in 47–93% yields (Scheme 49) [85]. In 2000, Simoni et al. [86] reported that tetrazolyl acroleins **115** reacted with fumaronitrile (**116**) in xylene at 140 °C to give the corresponding pyrazoles **117** (Scheme 50) [86].



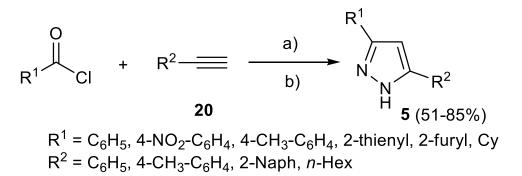
Scheme 49. Preparation of pyrazoles 114 from triazines 113.



Scheme 50. Synthesis of cyanopyrazoles 117.

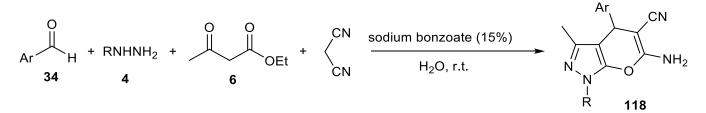
2.4. Multicomponent Synthesis

Liu et al. [87] reported on a one-pot, three-component approach consisting of acid chlorides, terminal alkynes, and hydrazine catalyzed by $Pd(PPh_3)_2Cl_2/CuI$ to give 3,5-diaryl-1*H*-pyrazoles 5 in moderate to good yields (Scheme 51). However, the aliphatic alkyne 1-octyne led to its corresponding pyrazole derivative in only 15% yield [87]. A general procedure for the preparation of compounds 5 was described as a mixture of $PdCl_2(PPh_3)_2$ (0.01 mmol), CuI (0.03 mmol), Et₃N (2.0 mmol) acid chloride (1.5 mmol), and alkyne **20** (1.0 mmol) in THF (5 mL) was stirred at room temperature for 2 h under N₂. Then hydrazine (3.0 mmol) in CH₃CN (2 mL) was added, and the reaction mixture continued to stir for 16 h. The reaction mixture was diluted with water and extracted with dichloromethane. Column chromatography to obtain the pure products 5.



Scheme 51. Cyclocondensation of acid chlorides with acetylenes and hydrazine in the presence of PdCl₂(PPh₃)₂/CuI. Reagents and conditions; (a) PdCl₂(PPh₃)₂/CuI, Et₃N, THF/CH₃CN, rt 2 h, THF; (b) NH₂NH₂/CH₃CN.

The four-component reaction of aromatic aldehydes **34**, malononitrile, phenylhydrazine (**4**), and ethyl acetoacetate (**6**) in the presence of sodium benzoate in an aqueous solution (Scheme 52) was reported to give compounds **118** [88]. Sodium benzoate was used

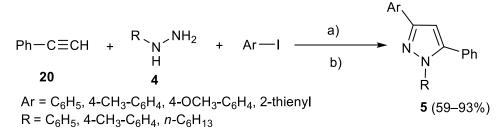


Scheme 52. Synthesis 1,4-dihydropyrano[2,3-c]pyrazole derivatives 118.

Table 3. Various trials to obtain best yields of compounds **118** obtained from the reaction in aqueous medium.

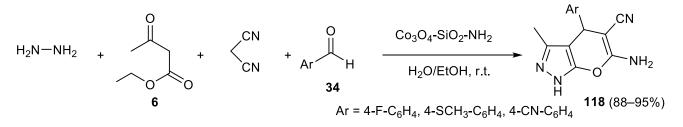
Entry	Solvent	Amounts of Catalyst (mol%)	Time (min)	Yield (%)
1	H ₂ O	2.5	35	45
2	H_2O	5	30	53
3	H_2O	10	30	84
4	H_2O	15	30	90
5	H_2O	20	35	81

It was reported that the pyrazoles **5** were obtained in 59–93% yields during the reaction of palladium-catalyzed four-component coupling of phenylacetylene (**20**), hydrazine derivatives **4**, aryl iodide, carbon monoxide under ambient pressure, and room temperature for 24 to 36 h (Scheme **53**) [89].



Scheme 53. Four component reaction for preparation of pyrazoles **5**. Reagents and conditions; (a) 1 mol, PdCl₂(PPh)₃, CO (ambient pressure); (b) THF/H₂O(1:1), r.t., 24–36 h.

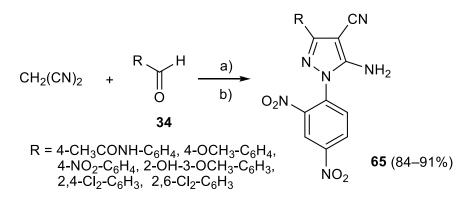
Pyranopyrazoles **118** were efficiently synthesized in 88–95% yields via the one-pot four-component reactions of ethyl acetoacetate (**6**), hydrazine hydrate, aldehydes **34**, and malononitrile in the presence of Co_3O_4 -SiO_2-NH₂ nanocomposites as a catalyst (Scheme 54) [90].



Scheme 54. Four component reaction for preparation of pyrazoles 118.

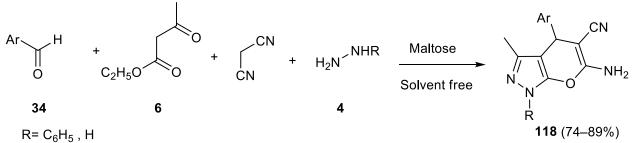
2.5. Eco-Friendly Methods for Pyrazole Synthesis

Beyzaei et al. [91] synthesized polysubstituted pyrazoles **65** in 84–91% yields through a two-step, one-pot procedure. In this technique, the reaction of 2,4-dinitrophenylhydrazine, malononitrile, and different aldehydes **34** in deep eutectic solvent (DES) were carried out (Scheme 55) [91].



Scheme 55. Synthesis of polysubstituted pyrazoles **65** using a deep eutectic solvent. Reagents and conditions; (a) Gly/K₂CO₃/H₂O (4:1:14; W; W), 80 °C, 2 min; (b) 2,4-(NO₂)₂-C₆H₃NHNH₂, 80 °C, 18–28 min.

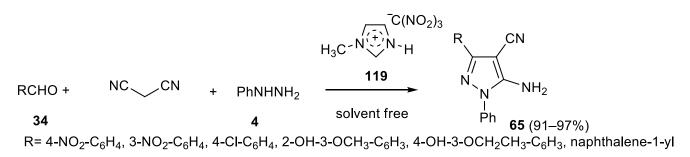
Four-component one-pot preparation of 1,4-dihydropyrano[2,3-*c*]pyrazoles **118** using phenylhydrazine **4** or hydrazine monohydrate, acetoacetic ester **(6)**, malononitrile, and aldehydes **34** under thermal and solvent-less conditions with maltose as a catalyst was reported by Kangani et al. The reaction efficiently proceeded to produce the respective products **118** in 74–89% yields (Scheme 56) [92].



Ar = C₆H₅, 2-CI-C₆H₄, 4-CI-C₆H₄, 2-NO₂-C₆H₄, 4-NO₂-C₆H₄, 4-Br-C₆H₄, 4-OH-C₆H₄, 4-OCH₃-C₆H₄, 4-CH₃-C₆H₄

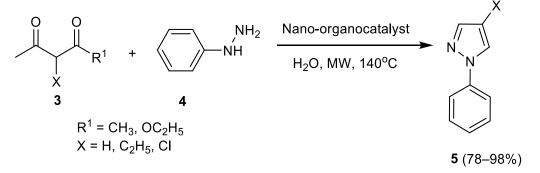
Scheme 56. Synthesis of polysubstituted pyrazoles 118.

Zolfigol et al. described an effective three-component condensation reaction of malononitrile, aryl aldehydes, and phenyl hydrazine (4) under solvent-free conditions using 1-methylimidazolium trinitromethanide {[HMIM]C(NO₂)₃} (**119**) as a catalyst in the formation of 5-aminopyrazole-4-carbonitriles **65** (Scheme 57) [93].



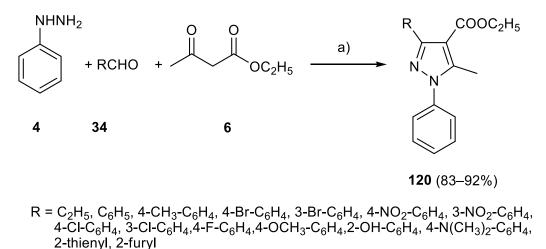
Scheme 57. Synthesis of polysubstituted pyrazoles 65.

Under microwave irradiation, the reaction of 1,3-diketones **3** with phenylhydrazine (**4**) in the presence of organic nanocatalyst in an aqueous medium produced pyrazoles **5** in 78–98% yields (Scheme 58) [94].



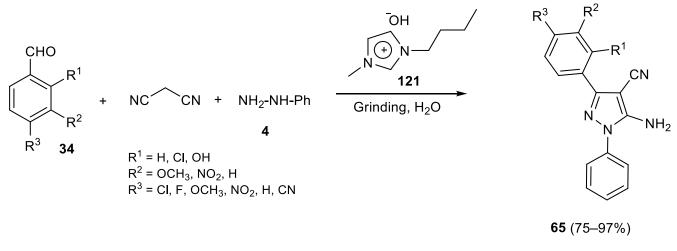
Scheme 58. Synthesis of pyrazoles 5.

Facile formation of functionalized pyrazole derivatives **120** under solvent-less conditions was achieved by treating **4** with aldehydes **34** and acetoacetic ester **(6)**. This methodology showed the synthetic potential of microwave irradiation and scandium (III) triflate Sc(OTf)₃ as a catalyst (Scheme 59) [95].



Scheme 59. Synthesis of polysubstituted pyrazoles **120**. Reagents and conditions; (a) Sc(OTf)₃, MW 200 W, 100 °C, 3–6 min.

A grinding induced the formation of highly substituted pyrazoles **65** by applying malononitrile, functionalized aldehydes **34**, and phenylhydrazine (**4**). Singh et al. reported this procedure utilizing IL **121** as a catalyst without the formation of any byproducts (Scheme 60). Most importantly, simple handling and attainment of high yield up to 97% are the advantages of this methodology [96].



Scheme 60. IL mediated formation of highly substituted pyrazoles 65.

3. Heteroannulated Pyrazoles

3.1. Heteroannulation with Six-Membered Heterocycles

3.1.1. Pyranopyrazoles

Pyranopyrazoles consists of four possible isomeric forms naming as pyrano[2,3*c*]pyrazole, pyrano[4,3-*c*]pyrazole, pyrano[3,2-*c*]pyrazole, pyrano[3,4-*c*]pyrazole and pyrano[2,3-*c*]pyrazole, are found as the most widely studied (Figure 5).

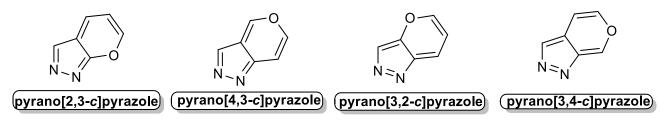
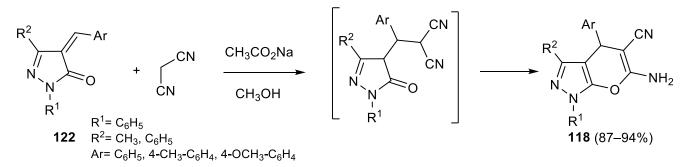


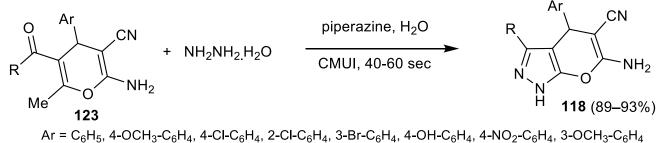
Figure 5. Isomeric structure of pyranopyrazoles.

4-Benzylide-pyrazol-5-one **122** with malononitrile in methanol in the presence of sodium acetate catalyst has been used to obtain pyrano[2,3-*c*]pyrazoles **118** (Scheme 61) [97].

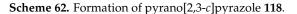


Scheme 61. Formation of pyrano[2,3-*c*]pyrazoles 118.

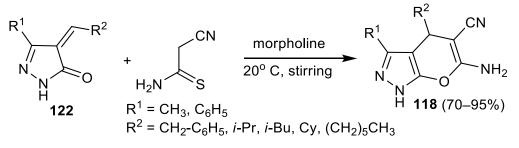
Peng and co-workers reacted 5-alkoxycarbonyl-2-amino-4-aryl-3-cyano-6-methyl-4*H*-pyrans **123** with hydrazine hydrate in the presence of a catalytic quantity of piperazine, and the corresponding pyranopyrazoles **118** were obtained (Scheme 62). The strategy of the synthesis was carried out in three methods, namely (i) heating; (ii) exposure to microwave irradiation; (iii) exposure to a combination of microwave and ultrasound irradiation (CMUI). The procedure was later found to be excellent in yield within a short time (Scheme 62) [98].



 $R = OC_2H_5, CH_3$

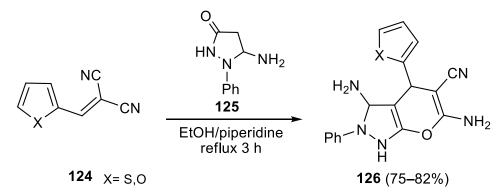


Dyachenko and Rusanov allowed stirring benzylidene-pyrazolone **122** with cyanothioacetamide in morpholine containing an ethanolic solution to obtain various pyranopyrazoles **118** (Scheme 63) [99].



Scheme 63. Synthesis of pyranopyrazoles 118.

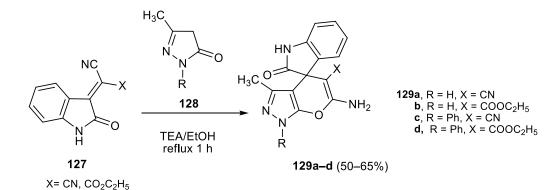
It was reported that the reaction of (2-cyano-3-furan/thiophen-2-yl)acrylonitriles **124** with 3-aminopyrazolin-5-one (**125**) in the presence of the base, which, via Michael addition to afford 3-aminopyrano[2,3-*c*]pyrazoles **126** (Scheme 64) [100].



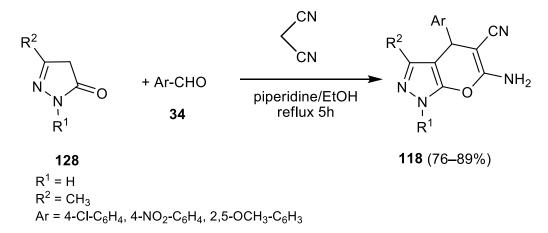
Scheme 64. Formation of 3-aminopyrano[2,3-c]pyrazoles 126.

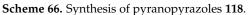
Hafez and co-workers reacted 2-oxo-3-substituted indole **127** with pyrazolone **128** in boiling ethanol and catalyzed by Et_3N to prepare spiropyranylindolones **129** (Scheme 65) [101].

Pyranopyrazoles **118** were obtained in good yields by a three-component reaction of aldehydes **34**, malononitrile, and pyrazol-5-one **128**, in refluxing ethanol with piperidine catalyst (Scheme 66) [102].

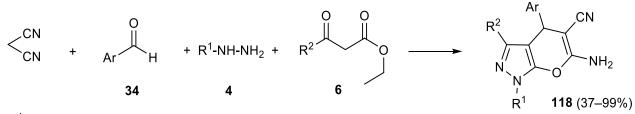


Scheme 65. Synthesis of spiropyranylindolones 129a–d.





Pyrano[2,3-*c*]pyrazoles **118** were prepared by a four-component reaction of aldehydes **34**, malononitrile, β -ketoester (**6**), and hydrazines **4** with/without catalyst. Several carbonyl compounds, β -keto ester, and un/substituted hydrazine were chosen together with various catalysts, solvents, temperatures, and green techniques, which were also applied (Scheme 67) [103].



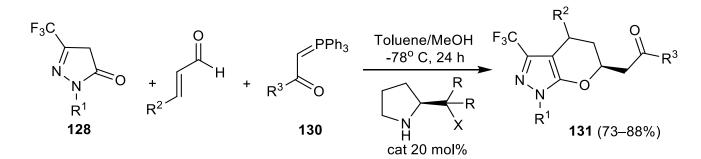
 $R^1 = H, C_6 H_5$

R²= CH₃, C₆H₅, C₃H₅, *i*-Pr

 $\begin{aligned} \mathsf{Ar} &= \mathsf{C}_{6}\mathsf{H}_{5}, 2-\mathsf{Cl-C}_{6}\mathsf{H}_{4}, 3-\mathsf{Cl-C}_{6}\mathsf{H}_{4}, 4-\mathsf{Cl-C}_{6}\mathsf{H}_{4}, 2-\mathsf{OCH}_{3}-\mathsf{C}_{6}\mathsf{H}_{4}, 3-\mathsf{OCH}_{3}-\mathsf{C}_{6}\mathsf{H}_{4}, 4-\mathsf{OCH}_{3}-\mathsf{C}_{6}\mathsf{H}_{4}, 2-\mathsf{HO-C}_{6}\mathsf{H}_{4}, 3-\mathsf{HO-C}_{6}\mathsf{H}_{4}, 3-\mathsf{HO-C}_{6}\mathsf{H}_{4}, 4-\mathsf{HO-Ph}, \\ & 2-\mathsf{NO}_{2}-\mathsf{C}_{6}\mathsf{H}_{4}, 3-\mathsf{NO}_{2}-\mathsf{C}_{6}\mathsf{H}_{4}, 4-\mathsf{NO}_{2}-\mathsf{C}_{6}\mathsf{H}_{4}, 4-\mathsf{CH}_{3}-\mathsf{C}_{6}\mathsf{H}_{4}, 2-\mathsf{F-C}_{6}\mathsf{H}_{4}, 4-\mathsf{EN-C}_{6}\mathsf{H}_{4}, 4-\mathsf{CN-C}_{6}\mathsf{H}_{4}, 2-\mathsf{Br-C}_{6}\mathsf{H}_{4}, 3-\mathsf{Br-C}_{6}\mathsf{H}_{4}, 4-\mathsf{Br-C}_{6}\mathsf{H}_{4}, 2-\mathsf{F-C}_{6}\mathsf{H}_{4}, 4-\mathsf{EN-C}_{6}\mathsf{H}_{4}, 4-\mathsf{NH}_{2}-\mathsf{C}_{6}\mathsf{H}_{4}, 4-\mathsf{CF}_{3}-\mathsf{C}_{6}\mathsf{H}_{3}, 4-\mathsf{EC}_{3}-\mathsf{C}_{6}\mathsf{H}_{3}, 4-\mathsf{F-3}-\mathsf{CH}_{3}-\mathsf{C}_{6}\mathsf{H}_{3}, 4-\mathsf{(CH}_{3})_{2}\mathsf{N-C}_{6}\mathsf{H}_{4}, 3-\mathsf{CH}_{3}-\mathsf{4}-\mathsf{F-C}_{6}\mathsf{H}_{3}, 4-\mathsf{OC}_{2}\mathsf{H}_{5}-\mathsf{C}_{6}\mathsf{H}_{4}, 3-\mathsf{CH}_{3}-\mathsf{C}_{6}\mathsf{H}_{3}, 4-\mathsf{C}_{3}-\mathsf{C}_{6}\mathsf{H}_{3}, 4-\mathsf{C}_{3}-\mathsf{C}_{6}\mathsf{H}_{3}, 4-\mathsf{C}_{3}-\mathsf{C}_{6}\mathsf{H}_{3}, 4-\mathsf{C}_{3}-\mathsf{C}_{6}\mathsf{H}_{3}, 4-\mathsf{C}_{3}-\mathsf{C}_{6}\mathsf{H}_{3}, 4-\mathsf{C}_{3}-\mathsf{C}_{6}\mathsf{H}_{3}, 4-\mathsf{C}_{3}-\mathsf{C}_{6}\mathsf{H}_{3}, 4-\mathsf{OC}_{3}-\mathsf{C}_{6}\mathsf{H}_{3}, 3-\mathsf{OC}_{3}-\mathsf{C}_{6}-\mathsf{H}_{3}, 2-\mathsf{OC}_{3}-\mathsf{C}_{6}-\mathsf{H}_{3}, 4-\mathsf{OC}_{3}-\mathsf{C}_{6}-\mathsf{H}_{3}, 4-\mathsf{OC}_{3}-\mathsf{C}_{6}-\mathsf{H}_{3}, 4-\mathsf{OC}_{3}-\mathsf{C}_{6}-\mathsf{H}_{3}, 4-\mathsf{OC}_{3}-\mathsf{C}_{6}-\mathsf{H}_{3}, 4-\mathsf{OC}_{3}-\mathsf{C}_{6}-\mathsf{H}_{3}, 4-\mathsf{OC}_{3}-\mathsf{C}_{6}-\mathsf{H}_{3}, 4-\mathsf{OC}_{3}-\mathsf{C}_{6}-\mathsf{H}_{3}, 4-\mathsf{OC}_{3}-\mathsf{C}_{6}-\mathsf{C}_{6}-\mathsf{H}_{3}, 4-\mathsf{OC}_{3}-\mathsf{C}_{6}-\mathsf{C}_{6}-\mathsf{H}_{3}, 4-\mathsf{OC}_{3}-\mathsf{C}_{6}-\mathsf{C}_{6}-\mathsf{H}_{3}, 4-\mathsf{OC}_{3}-\mathsf{C}_{6}-\mathsf{C}_{6}-\mathsf{H}_{3}, 4-\mathsf{OC}_{3}-\mathsf{C}_{6}-\mathsf{C}-\mathsf{C}_{6}-\mathsf{C}_{6}-\mathsf{C}-\mathsf{C}_{6}-\mathsf{C}-\mathsf{C}_{6}-\mathsf{C}_{6}-\mathsf{$

Scheme 67. Synthesis of pyranopyrazoles 118.

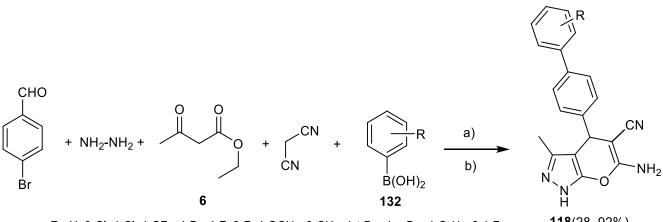
Enders and co-workers prepared the enantioselective tetrahydropyrano-pyrazoles **131** from the reaction of pyrazolone **128**, α , β -unsaturated aldehydes, and Wittig reagent **130** in the presence of secondary amines, such as catalysts (Scheme 68) [104].



R¹= CH₃, C₆H₅; R²= CH₃, C₂H₅, C₃H₇, C₄H₉, *i*-Pr, CH₂OTIPS, CH₂OBz R³= C₆H₅, OC₂H₅, 4-Br-C₆H₄, 3-OCH₃-C₆H₄ $R = C_6H_5$, 3,5-(CF₃)-C₆H₃, (CH₂)₁₁CH₃ X= OTMS, F

Scheme 68. Enantioselective formation of tetrahydropyrano-pyrazoles 131.

Lu and co-workers reported on a one-pot synthesis of pyranopyrazoles 118 via Suzuki coupling between 4-bromobenzaldehyde and aryl boronic acid 132 together with KF·2H₂O as a dehalogenating agent in the presence of Pd/C at 80 °C. Firstly, 4-bromobenzaldehyde and aryl boronic acid was added to form substituted biphenyl aldehydes; subsequently, other reagents were added and allowed to react for 5-6 h (Scheme 69) [105].



R= H, 3-Cl, 4-Cl, 4-CF₃, 4-Br, 4-F, 3-F, 4-OCH₃, 3-CH₃, 4-*t*-Bu, 4-*n*-Bu, 4-C₂H₅, 2,4-F

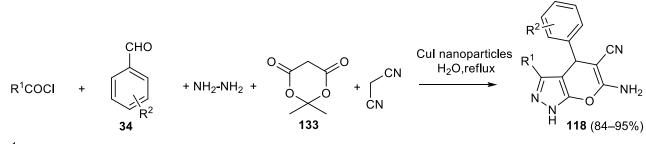
118(28-92%)

Scheme 69. Multicomponent synthesis of pyrano-pyrazoles 118. Reagents and condition: (a) Pd/C, DMF, 1 mol% Pd; (b) 50% DMF, KF·2H₂O, 80 °C.

> Another five components, synthesis of pyranopyrazoles 118, involved a mixture of acid chlorides, Meldrum's acid (133), aromatic aldehydes 34, hydrazine hydrate, and malononitrile in the presence of CuI nanoparticles (Scheme 70) [106].

3.1.2. Pyrazolopyrimidine

Pyrazolopyrimidines are considered the structural analogs of the biogenic purine class. Pyrazolopyrimidines are of interest as potential bioactive molecules. Pyrazolopyrimidines have four known structures, as illustrated in Figure 6.



R¹ = CH₃, C₂H₅, C₆H₅ R² = H, 4-Cl, 4-Br, 3-CH₃, 4-CH₃, 3-NO₂, 4-NO₂, 3-OCH₃

Scheme 70. Multicomponent synthesis of pyrano-pyrazoles 118.

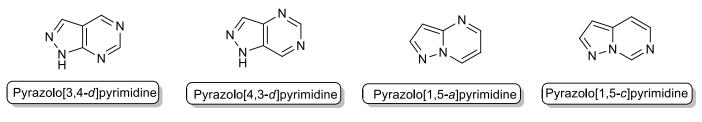


Figure 6. Isomeric forms of pyrazolopyrimidines.

One of the essential pharmacological applications of pyrazolo[4,3-*d*]pyrimidine derivatives is Sildenafil (Viagra^{®®}, **134**) and its analogs **135** (Figure 7). Compounds **135** were used as a selective phosphodiesterase 5 (PDE5) to treat male erectile dysfunction as an oral agent. Recently, a series of Sildenafil analogs (R = Me, Et; R2 = Me, Et, -CH₂CH₂OH) was prepared, and the in vitro PDE5 inhibitory activities were evaluated; the results revealed improved activity and selectivity [107].

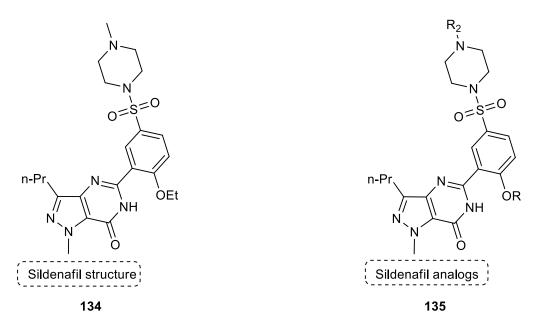
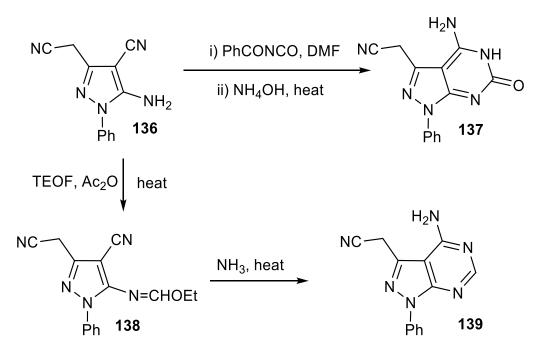


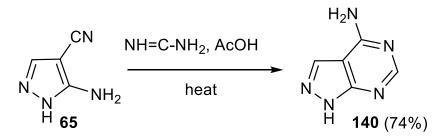
Figure 7. Chemical structure of Sildenafil 134 and Sildenafil analog 135.

The reaction of compound **136** with benzoyl isocyanate in the presence of ammonium hydroxide gave 5-amino-1-phenylpyrazolo[3,4-*d*]pyrimidinone derivative (**137**) (Scheme 71) [108]. Treatment of **136** with triethyl orthoformate in acetic anhydride afforded the methanimidate **138**, which on treatment with ammonia gave pyrazolo[3,4-*d*]pyrimidin-4-ylaminederivative **139** (Scheme 71) [109].



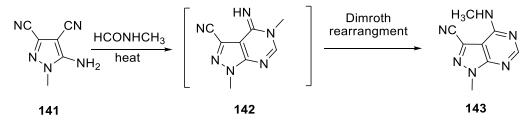
Scheme 71. Synthesis of pyrazolopyrimidinone derivatives 137 and 139.

5-Amino-1*H*-pyrazolo[3,4-*d*]pyrimidine derivative **140** could be obtained directly by treatment of 5-aminopyrazole-4-carbonitrile (**65**) formamidine in acetic acid (Scheme 72) [110].



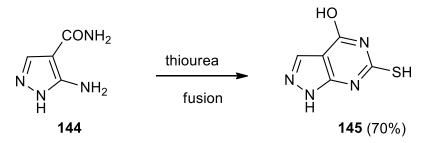
Scheme 72. Synthesis of 5-Amino-1*H*-pyrazolo[3,4-*d*]pyrimidine derivative 140.

The reaction of 5-amino-1-methyl-1*H*-pyrazole-3,4-dicarbonitrile **141** with *N*-methylformamide gave the imine intermediate **142**. The latter intermediate underwent ring opening by a typical Dimroth rearrangement and recyclized to furnish the pyrazolo[3,4-d]pyrimidine **143** carrying a methylamino group at 4-position (Scheme 73) [111].



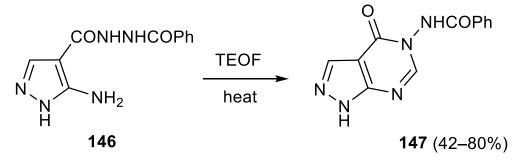
Scheme 73. Synthesis of pyrazolo[3,4-*d*]pyrimidine 143.

Conversion of compound **65** into corresponding carboxylic acid amide derivative **144** was achieved by the hydrolysis of the nitrile group using sulfuric acid. On the fusion of **144** with thiourea, the reaction proceeded to give 4-hydroxy-6-mercaptopyrazolo[3,4-*d*]pyrimidine **145** (Scheme 74) [112].



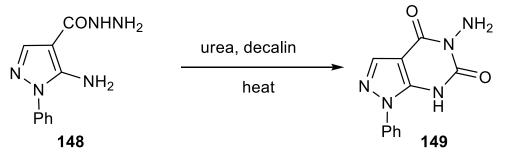
Scheme 74. Synthesis of 4-hydroxy-6-mercaptopyrazolo[3,4-d]pyrimidine 145.

5-Benzamido-1*H*-pyrazolo[3,4-*d*]pyrimidin-4-one (**147**) was prepared by reacting 5amino-1*H*-pyrazole-4(*N*-benzoyl)carbohydrazide (**146**) with triethyl orthoformate (TEOF) (Scheme 75) [113].



Scheme 75. Synthesis of 5-benzamido-1H-pyrazolo[3,4-d]pyrimidin-4-one 147.

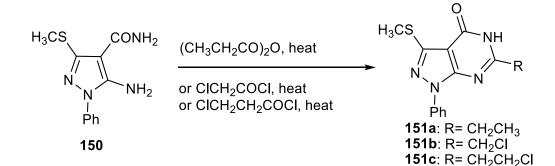
Similarly, reaction of 5-amino-1-phenyl-1*H*-pyrazole-4-carboxylic acid hydrazide (**148**) with urea in decalin gave pyrazolo[3,4-*d*]pyrimidine-4,6-dione derivative **149** (Scheme 76) [114].



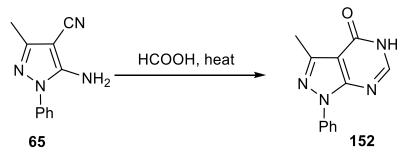
Scheme 76. Synthesis of pyrazolo[3,4-*d*]pyrimidine-4,6-dione 149.

El-Enany et al. [115] reacted 5-amino-3-methylsulphanyl-1-phenyl-1*H*-pyrazole- 4-carboxylic acid amide (**150**) with propionic anhydride, chloroacetyl chloride or 3-chloropropionyl chloride to produce the 6-substituted pyrazolo[3,4-*d*]pyrimidin-4(5*H*)-one derivatives **151a–c** in 83–96% yield (Scheme 77) [115].

Kandeel et al. [116] synthesized pyrazolo[3,4-*d*]pyrimidin-4(5*H*)-one **152** via the reaction of 5-amino-3-methyl-1*H*-phenylpyrazole-4-carbonitrile **65** with formic acid (Scheme 78) [116].

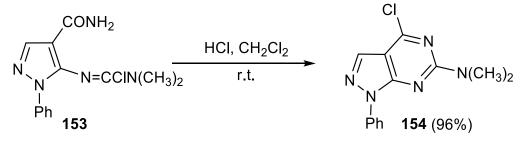


Scheme 77. Synthesis of 6-substituted pyrazolo[3,4-d]pyrimidin-4(5H)-one derivatives 151a-c.



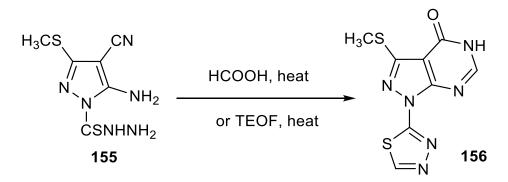
Scheme 78. Synthesis of pyrazolo[3,4-*d*]pyrimidin-4(5*H*)-one 152.

The chloroamidine **153** was cyclized, in the presence of hydrochloric acid, to pyrazolo[3,4-*d*]pyrimidines **154** (Scheme 79) [117].

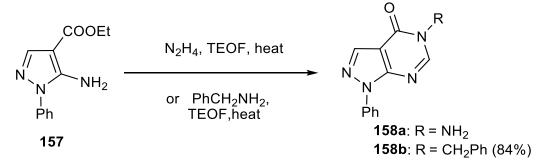


Scheme 79. Cyclization of chloroamidine 154.

When pyrazolylcarbothiohydrazide **155** was treated with formic acid or triethyl orthoformate, it gave 3-methylsulfanyl-1-(1,3,4-thiadiazolyl-2-yl)pyrazolo[3,4-*d*]pyrimidin-4(5*H*)-one **156** (Scheme 80) [118].

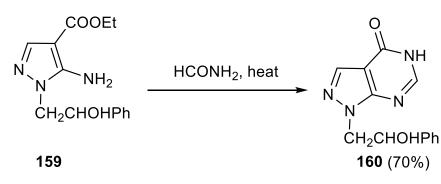


Scheme 80. Synthesis of pyrazolo[3,4-*d*]pyrimidin-4(5*H*)-one 156.



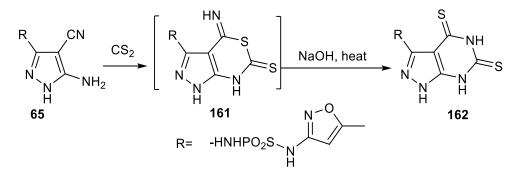
Scheme 81. Synthesis of 5-substituted pyrazolo[3,4-d]pyrimidin-4(5H)-ones 158a,b.

Fusion of **159** with formamide at 200 °C for 8 h afforded the corresponding pyrazolo[3,4-*d*]pyrimidin-4-one **160** (Scheme 82) [119].



Scheme 82. Synthesis of pyrazolo[3,4-*d*]pyrimidin-4-one 160.

5-Amino-1*H*-pyrazol-4-carbonitrile derivative **65** afforded with carbon disulfide in pyridine 4,6-dithioxopyrazolo[3,4-*d*]pyrimidine derivative **162** upon gentle refluxing. The reaction underwent a rearrangement process of the thiazine intermediate **161** during treatment with NaOH (Scheme 83) [120].



Scheme 83. Synthesis of 4,6-dithioxopyrazolo[3,4-d]pyrimidine derivatives 162.

3.1.3. Pyrazolopyridines

The pyrazolo[3,4-*b*]pyridine moiety is known as a privileged structural motif of druglike molecules. Tracazolate **163**, etazolate **164**, and glicaramide **165** are considered as drug-analogous containing pyrazolo[3,4-*b*]pyridine (Figure 8) [121–123].

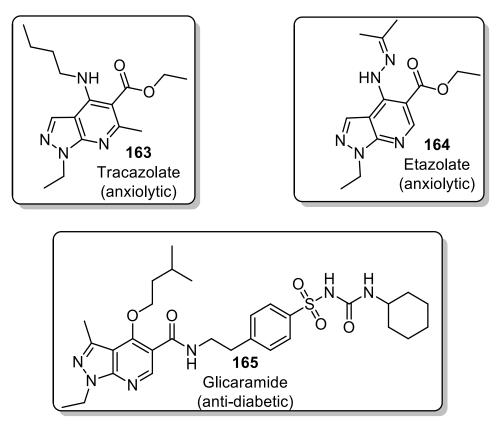
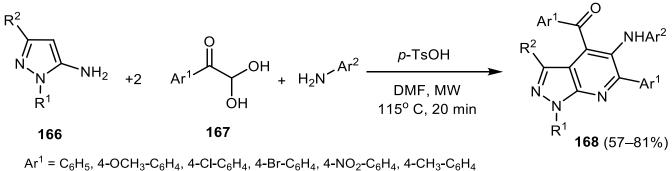


Figure 8. Drugs containing pyrazolo[3,4-b]pyridine scaffold 163–165.

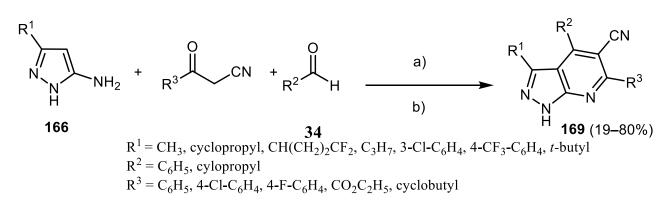
Jiang and co-workers [124] reported on microwave irradiation of a multicomponent reaction of 5-amino-pyrazoles **166** with arylglyoxal monohydrates **167** and aromatic amines in the presence of *p*-TsOH/DMF produced substituted acyl pyrazolo[3,4-*b*]pyridines **168** in good yields (Scheme 84) [124].



 $Ar^{1} = C_{6}H_{5}, 4-OCH_{3}-C_{6}H_{4}, 4-CI-C_{6}H_{4}, 4-Br-C_{6}H_{4}, 4-NO_{2}-C_{6}H_{4}, 4-CH_{3}-C_{6}H_{4}$ $Ar^{2} = C_{6}H_{5}, 4-OCH_{3}-C_{6}H_{4}, 4-CI-C_{6}H_{4}, 4-Br-C_{6}H_{4}, 4-CH_{3}-C_{6}H_{4}$ $R^{1} = C_{6}H_{5}, CH_{3}$ $R^{2} = CH_{3}, cyclopropyl$

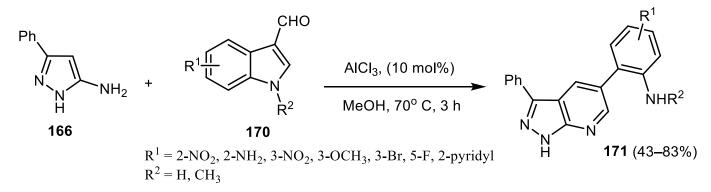
Scheme 84. Synthesis of pyrazolo[3,4-b]pyridines 168.

One-pot synthesis of fully substituted 1*H*-pyrazolo[3,4-*b*]pyridines **169** was established based on a three-component approach between 5-aminopyrazoles **166**, β -ketonitriles, and aromatic/aliphatic aldehydes **34** in the presence of triethylamine (Scheme 85) [125].



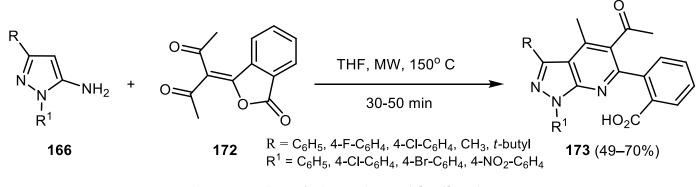
Scheme 85. Synthesis of substituted pyrazolo[3,4-*b*]pyridine derivatives 169. Reagents and conditions; (a) Et₃N (2 eq), DMF, 90 °C; (b) NaNO₂ (3 eq) AcOH, rt.

Lee and Park [126] reported on the synthesis of aryl pyrazolo[3,4-*b*]pyridines **171** from 5-aminopyrazoles **166** and indole-3-carboxaldehydes **170** catalyzed by AlCl₃ by the indole ring-opening without using catalysis with transition metals (Scheme 86) [126].



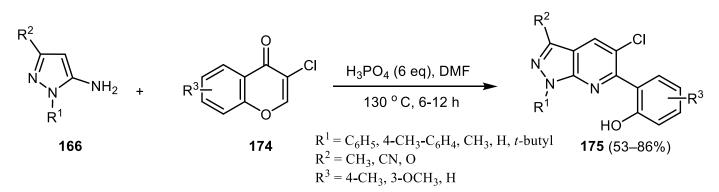
Scheme 86. Synthesis of aryl pyrazolo[3,4-b]pyridines 171.

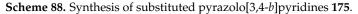
In 2017, Portilla and co-workers [127] reported on the synthesis of substituted pyrazolo[3,4-*b*]pyridines **173** under microwave-assisted regioselective reaction to 5-aminopyrazoles **166** with 3-(3-oxo-2-benzofuran-1(3*H*)-ylidene)pentane-2,4-dione **172**. The reaction was based on a domino aza-Michael-cyclization-dehydration sequence (Scheme 87) [127].



Scheme 87. Synthesis of substituted pyrazolo[3,4-*b*]pyridines 173.

An efficient facile synthesis of substituted pyrazolo[3,4-*b*]pyridines **175** in 53–86% yield was reported by Miliutina and co-workers [128]. The protocol was achieved by the reaction of 5-aminopyrazoles **166** with 3-chlorochromones **174** in the presence of phosphoric acid (Scheme 88) [128].

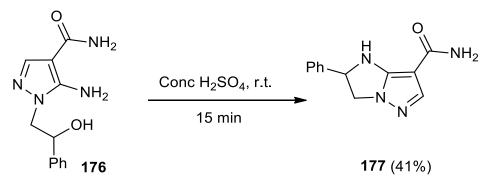




3.2. Heteroannulation with Five-Membered Heterocycles

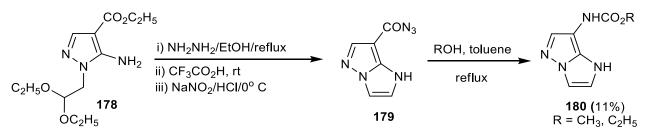
3.2.1. Imidazo-Pyrazole

2-Phenyl-2,3-dihydro-1*H*-imidazo[1,2-*b*]pyrazole-7-carboxamide **177** was prepared by cyclization of 5-amino-1-(2-hydroxy-2-phenylethyl)-1*H*-pyrazole-4-carboxamide **176** in the presence of concentrated sulfuric acid (Scheme 89) [129].



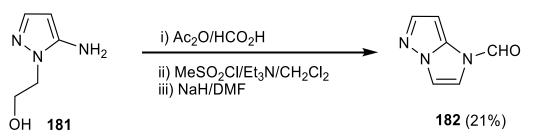
Scheme 89. Synthesis of imidazo[1,2-b]pyrazole-7-carboxamide 177.

Ethyl 5-amino-1-(2,2-diethoxyethyl)-1*H*-pyrazole-4-carboxylate **178** was reacted with hydrazine followed by a reaction with nitrous acid to afford 1*H*-imidazo[1,2-*b*]pyrazole-7-carbonyl azide **179** rearranged to produce carbamates **180** (Scheme 90) [130].



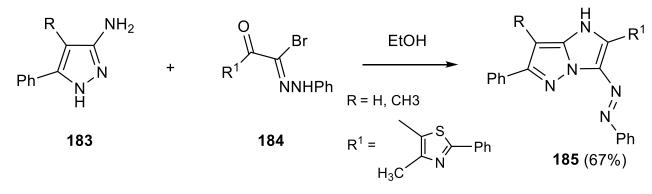
Scheme 90. Synthesis of 7-substituted 1*H*-imidazo[1,2-*b*]pyrazoles 180.

Amino-l-(2-hydroxyethyl)pyrazole **181** was formylated, treated with methanesulfonyl chloride and triethylamine, followed by cyclization with sodium hydride, to give 1-formyl-2,3-dihydro-1*H*-imidazo[1,2-*b*]pyrazole **182** (Scheme 91) [131].



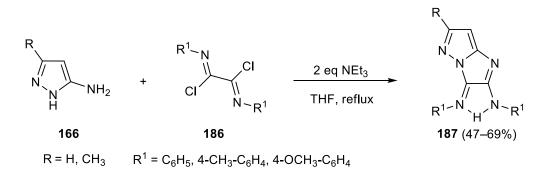
Scheme 91. Synthesis of 1-formyl-imidazo[1,2-b]pyrazole 182.

The 3-amino-5-phenylpyrazoles **183** reacted with 2-(4-methyl-2-phenyl-1,3-thiazol-5-yl)-2-oxo-*N*-phenylethanehydrazonoyl bromide **184** in boiling ethanol to give 3-phenylazo-2-(4-methyl-2-phenyl-thiazol-5-yl)-6-phenyl-5*H*-imidazo[1,2-*b*]pyrazoles **185** (Scheme 92) [132].



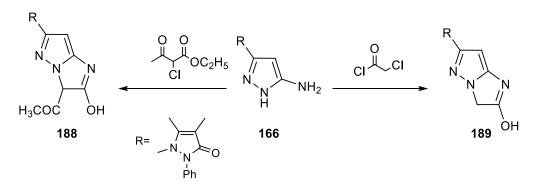
Scheme 92. Synthesis of imidazo[1,2-b]pyrazoles 185.

Regioselective cyclization reaction between compound **166** and oxaldiimidoyl dichlorides **186** in THF in the presence of triethylamine afforded 3*H*-imidazo[1,2-*b*]pyrazoles **187** in good yields (Scheme 93) [133].



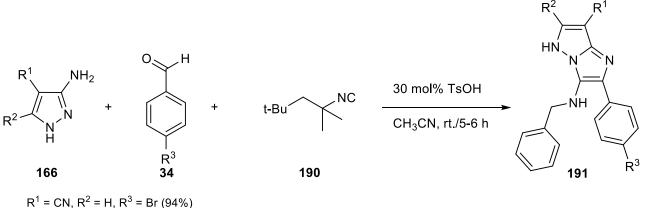
Scheme 93. Synthesis of 3*H*-imidazo[1,2-*b*]pyrazoles 187.

5-Aminopyrazole **166** was reacted with either ethyl α -chloroacetoacetate or chloroacetyl chloride to yielded 1-(2-hydroxy-3*H*-imidazo[1,2-*b*]pyrazole-3-yl)ethanone **188** and 3*H*-imidazo[1,2-*b*]pyrazole-2-ol **189**, respectively (Scheme 94) [134].



Scheme 94. Synthesis of imidazo[1,2-b]pyrazole derivatives 188 and 189.

A series of *N*-alkyl-2-aryl-5*H*-imidazo[1,2-*b*]pyrazole-3-amines **191** in good to high yields were synthesized by the three-component condensation of aromatic aldehydes **34**, amino-pyrazole **166**, and isocyanide **190** in acetonitrile in the presence of 4-toluenesulfonic acid as a catalyst at room temperature (Scheme 95) [135].



 $R^1 = CN, R^2 = H, R^3 = Ph (94\%)$

Scheme 95. Synthesis of *N*-alkyl-2-aryl-5*H*-imidazo[1,2-*b*]pyrazole-3-amines 191.

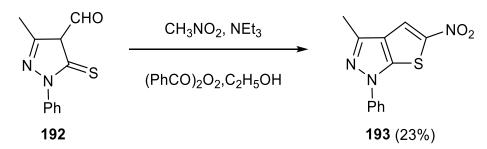
3.2.2. Thienopyrazoles

There are three different regioisomers of thienopyrazoles, as shown in Figure 9.



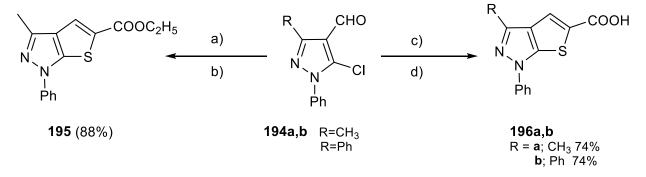
Figure 9. Regioisomers of thienopyrazoles.

4,5-Dihydro-3-methyl-1-phenyl-5-thioxo-1*H*-pyrazole-4-carboxaldehyde **192** reacted with nitromethane in the presence of dibenzoyl peroxide, Et_3N in ethanol to produce 5-nitro-3-methyl-1-phenylthieno[2,3-*c*]pyrazole **193** (Scheme 96) [136].



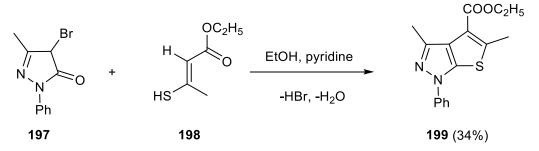
Scheme 96. Synthesis of 5-nitro-3-methyl-1-phenylthieno[2,3-c]pyrazole 193.

5-Chloro-3-methyl (or phenyl)-1-phenyl-1*H*-pyrazole-4-carbaldehyde **194a**,**b** reacted with ethyl thioglycolate in ethanol and presence of sodium ethoxide to give ethyl thienopyrazole carboxylate **195**. In a similar procedure, compounds **196a**,**b** were prepared after saponification with methanolic sodium hydroxide (Scheme 97) [137].



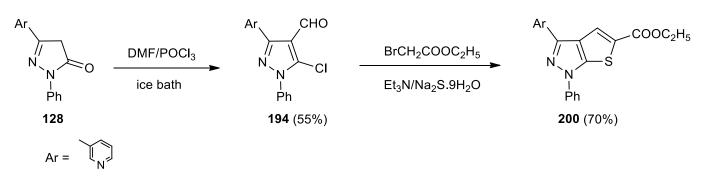
Scheme 97. Synthesis of thieno[2,3-*c*]pyrazoles **195** and **196***a*,**b**. Reagents and conditions; (a) HS-CH2-COOEt; (b) NaOEt/EtOH; (c) HS-CH2-COOMe; (d) 1-Me-ONa, MeOH, 60 °C, 2-NaOH, MeOH, reflux.

4-Bromo-3-methyl-1-phenyl-2-pyrazolin-5-one (**197**) reacted with ethyl 3-mercaptocrotonate (**198**) in an equimolar ratio in ethanol to afford thieno[2,3-*b*]pyrazole **199** (Scheme 98) [138].



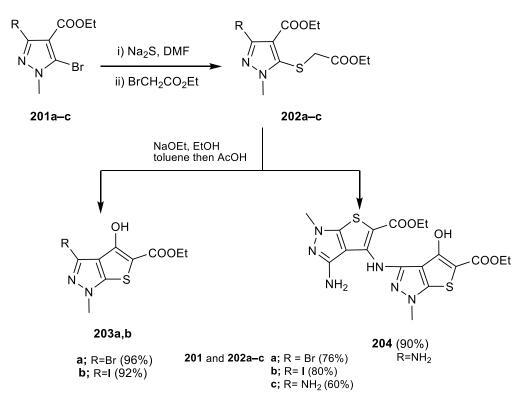
Scheme 98. Synthesis of thieno[2,3-b]pyrazole 199.

1-Phenyl-3-(pyridin-3-yl)-1*H*-thieno[2,3-*c*]pyrazole-5-carboxylic acid ethyl ester (**200**) was synthesized by the reaction of 5-chloro-1-phenyl-3-(pyridin-3-yl)-1*H*- pyrazole-4-carbaldehyde **194** with ethyl bromoacetate and sodium sulfide. First, reaction of 2-phenyl-5-pyridin-3-yl-2,4-dihydro-pyrazol-3-one (**128**) with Vilsmeier–Haack reagent gave **194** in 55% yield (Scheme 99) [139].



Scheme 99. Synthesis of thieno[2,3-c]pyrazole-5-carboxylic acid ethyl ester 200.

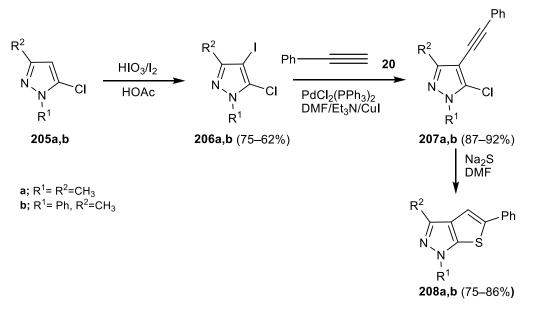
A practical and straightforward synthesis of 1-methyl-1*H*-thieno[2,3-*c*]pyrazoles from 3-amino-1*H*-pyrazole-4-carboxylic acid ethyl ester were reported by Toto et al. The 3-substituted ethyl pyrazole-5-sulfonylacetate derivatives **202a–c** were synthesized by the reaction of 3-substituted ethyl 5-bromo-*N*-methyl-pyrazole-4-carboxylates **201a–c** with ethyl bromoacetate and sodium sulfide in DMF. Base-catalyzed cyclization of the *S*-alkylated pyrazoles **202a,b** was accomplished using sodium ethoxide in toluene to afford the expected ethyl 4-hydroxythieno[2,3-*c*]pyrazole-5-carboxylate derivatives **203a,b**. Moreover, cyclization of the amine analog **202c** under the same conditions yielded the imine derivative **204**, which probably came from the self-condensation of the expected amino-thieno fused compound **202c** (Scheme 100) [140].



Scheme 100. Synthesis of thieno[2,3-c]pyrazoles 203a,b and 204.

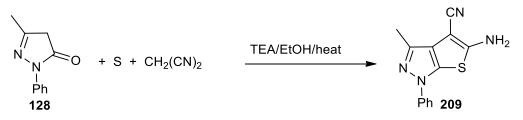
Using the Sonogashira coupling method and starting with pyrazole derivatives to synthesize thieno[2,3-*c*]pyrazole was reported by Eller et al. [141]. The strategy depends upon the treatment of the available 1,3-disubstituted-5-chloro-1*H*-pyrazoles **205a**,**b** with I₂–HIO₃ to obtain the corresponding 5-chloro-4-iodopyrazoles **206a**,**b**. The latter compounds were selectively connected to phenylacetylene (**20**) by a Sonogashira cross-coupling reaction, yielding only the 4-(phenylethynyl)pyrazoles **207a**,**b** in good yields (87–92%). The final

reaction step, compounds **207a**,**b**, was then subjected to sodium sulfide in DMF to produce compounds **208a**,**b** (Scheme 101) [141].



Scheme 101. Sonogashira coupling method to synthesize thieno[2,3-c]pyrazoles 208a,b.

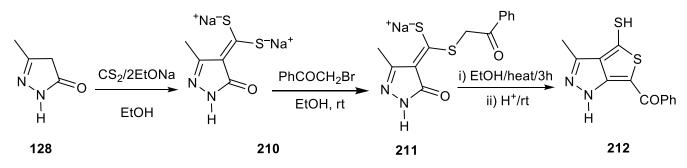
Sabaa et al. and Rabie et al. [142,143] have synthesized thieno[2,3-*c*]pyrazole **209** using the Gewald reaction. The *N*-phenyl pyrazolone **128** underwent the Gewald reaction and reacted with sulfur and malononitrile in equimolar ratios under reflux for 3 h in the presence of triethyl amine (TEA) and absolute ethanol as a solvent to give the amino cyano derivative of thienopyrazole **209** (Scheme 102) [142,143].



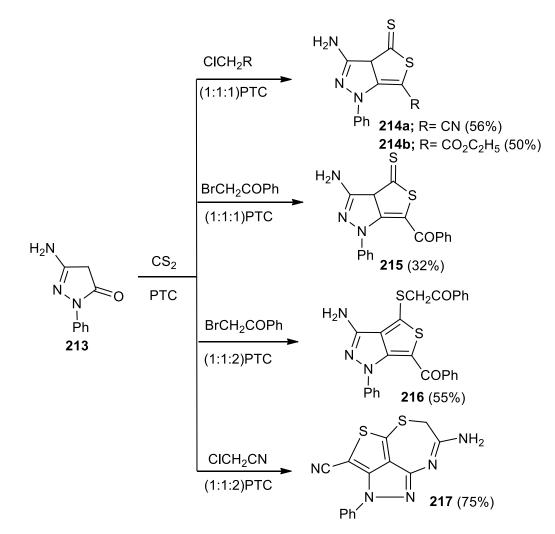
Scheme 102. Synthesis of amino cyano thieno[2,3-*c*]pyrazole 209.

Elgemeie et al. [144] reported the synthesis of thieno[3,4-c]pyrazole ring system 212 (Scheme 103). Preparation of 212 started through the reaction of pyrazolin-5-one 128 reacted carbon disulfide in the presence of sodium ethoxide to afford the sodium dithiolate 210. Then, one equivalent of phenacyl bromide was added to 210 to give the corresponding sodium salt of monoalkylated product 211. Finally, compound 211 was cyclized to afford the thienopyrazole-4-thiol 212 upon refluxing with sodium ethoxide, followed by acidification (Scheme 103) [144].

El-Saraf et al. [145] prepared a series of thieno[3,4-c]pyrazoles via reaction of the 3aminopyrazolin-5-one **213** with CS₂ and different molar ratios of various halo compounds having active methylene under phase transfer condition (PTC), which afforded compounds **214–217** (Scheme 104) [145].



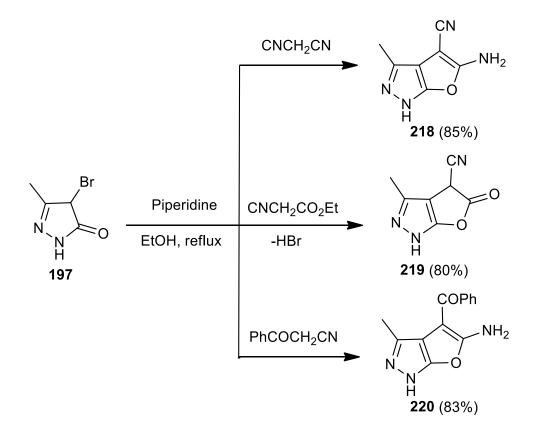
Scheme 103. Synthesis of thienopyrazole-4-thiol 212.



Scheme 104. Synthesis of thieno[3,4-c]pyrazoles 214-217.

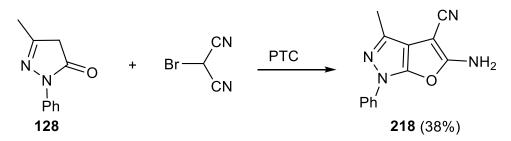
3.2.3. Furopyrazole

Furopyrazoles are known to have antitumor, antiproliferative, and antimicrobial activities. Aziz et al. observed that equimolecular amounts of 3-methyl-4-bromo-2-pyrazolin-5-one (**197**) and malononitrile reacted in absolute ethanol in the presence of piperidine under reflux for 3 h to give furo[2,3-*c*]pyrazole **218** in 85% yield (Scheme **105**) [146]. Then compound **197** reacted with ethyl cyanoacetate to give furo[2,3-*c*]pyrazole **219** in 80% yield. Whereas benzoylacetonitrile reacted with compound **197** to afford furo[2,3-*c*]pyrazole **220** in 83% yield (Scheme **105**) [147].



Scheme 105. Synthesis of furo[2,3-c]pyrazoles 218–220.

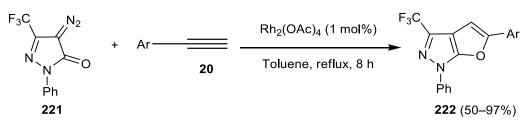
Reaction of 3-methyl-1-phenyl-pyrazol-5-one (**128**) with bromomalononitrile under PTC conditions [K_2CO_3 /benzene/tetrabutyl ammonium bromide (TBAb) catalyst] afforded 5-amino-4-cyano-3-methyl-*N*-phenyl-furo[2,3-*c*]pyrazole **218** in 38% yield (Scheme **106**) [148]. The formation of compound **218** was assumed to involve HBr elimination followed by a nucleophilic attack of the OH group to electrophilic carbonitrile, followed by cyclization and aromatization (Scheme **106**) [148].



Scheme 106. Synthesis of *N*-phenyl furo[2,3-*c*]pyrazole 218.

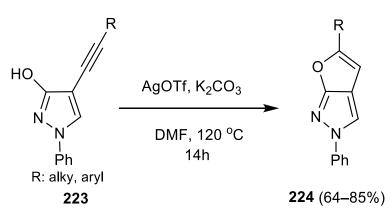
 $Rh_2(OAc)_4$ was used as a catalyst of [3 + 2]cycloaddition reaction between 4-diazo-1-phenyl-3-(trifluoromethyl)-1*H*-pyrazol-5(4*H*)-one **221** and aromatic alkynes **20** (Scheme 107) [149].

In 2019, Milišiūnaitė et al. [150] reported that the synthesis of 2*H*-furo[2,3-*c*]pyrazoles **224** was achieved 5-endo-dig cyclization to afford 4-alkynyl-3-hydroxy-1-phenyl-1*H*-pyrazoles **223** as a key step and catalyzed by AgOTf/K₂CO₃. The reactions were complete in DMF at 120 °C after 14 h, and the products **224** were obtained in 64–85% yields (Scheme 108) [150].



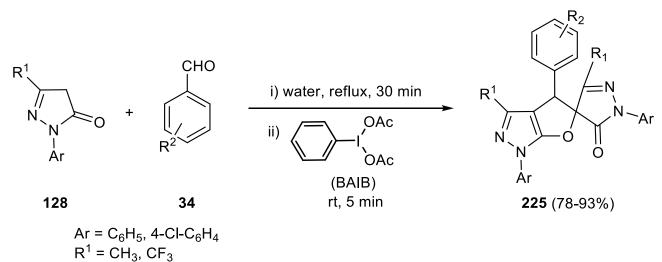
Ar = C₆H₅, 4-OCH₃-C₆H₄, 3-OCH₃-C₆H₄, 3-Cl-C₆H₄, 4-F-C₆H₄, 3-F-C₆H₄, 4-NO₂-C₆H₄, 4-CH₃-C₆H₄ 3-CH₃-C₆H₄, naphthalen-1-yl

Scheme 107. Synthesis of CF₃-substituted ring-fused furo[2,3-c]pyrazoles 222.



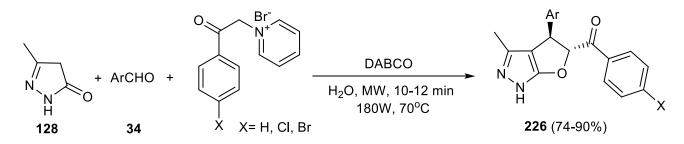
Scheme 108. Synthesis of 2H-furo[2,3-c]pyrazoles 224.

Synthesis of dihydrospirofuro[2,3-*c*]pyrazoles **225** was reported by Kale et al. [151] from the reaction of pyrazolones **128** with aldehydes (**34**) in boiling water for 30 min followed by addition of bis(acetoxy)-iodobenzene at room temperature for 5 min (Scheme 109) [151].



Scheme 109. Synthesis of dihydrospirofuro[2,3-c]pyrazoles 225.

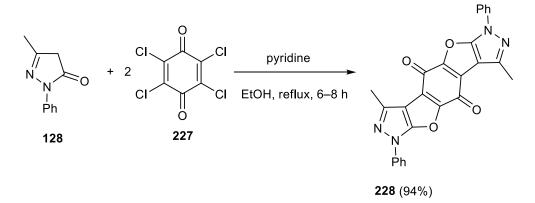
4,5-Dihydro-1*H*-furo[2,3-*c*]pyrazole derivatives **226** were synthesized by a one-pot domino reaction involving pyrazolone **128**, aromatic aldehydes **34**, and a pyridinium salt catalyzed by DABCO with high diastereoselectivity in H₂O under microwave irradiation (Scheme 110) [152].



 $\begin{array}{l} \mathsf{Ar} = 4 - \mathsf{NO}_2 - \mathsf{C}_6 \mathsf{H}_4, \ 4 - \mathsf{CI} - \mathsf{C}_6 \mathsf{H}_4, \ 2 - \mathsf{CI} - \mathsf{C}_6 \mathsf{H}_4, 4 - \mathsf{CI} - 3 - \mathsf{NO}_2 - \mathsf{C}_6 \mathsf{H}_3, 4 - \mathsf{CH}_3 - \mathsf{C}_6 \mathsf{H}_4, 4 - \mathsf{OCH}_3 - \mathsf{C}_6 \mathsf{H}_4, \ 4 - \mathsf{CN} - \mathsf{C}_6 \mathsf{H}_6 \mathsf{H}_6, \ 4 - \mathsf{CN} - \mathsf{CN} - \mathsf{CN} - \mathsf{CN} + \mathsf{CN} - \mathsf{CN} - \mathsf{CN} + \mathsf{CN} - \mathsf{CN} + \mathsf{CN} - \mathsf{CN} + \mathsf{CN} + \mathsf{$

Scheme 110. Synthesis of furo[2,3-c]pyrazole derivatives 226.

Reaction of **128** with *p*-chloranil (**227**) in the presence of pyridine in EtOH at reflux for 6–8 h afforded 4,9-dimethyl-2,7-diphenyl-benzo[2,3-b;2',3'-b]bisfuro[3,2-d]pyrazole-5,10-dione (**228**) in 94% yield (Scheme 111) [153].



Scheme 111. Synthesis of benzo[2,3-*b*;2',3'-*b*]bis-furo[3,2-*d*]pyrazole-5,10-dione 228.

4. Biological Activities

4.1. Anticancer Activity

It was previously mentioned by Aly et al. (see Scheme 23) [60] that 5-amino-1-(1ethyl-2-oxo-1,2-dihydroquinolin-4-yl)-1*H*-pyrazole-3,4-dicarbonitrile **56** showed a good antiproliferative EGFR-TK inhibition activity against many tumor cell lines. Moreover, a series of pyrazole/quinolones **61a–f** (Figure 10) showed remarkable anticancer activities [61]. Compounds **61a**, **61c**, and **61f** showed a significant decrease in inflammatory mediators TNF α and CRB greater than NAC when compared to model group exhibited a significant decrease in comparison to NAC, especially compound **61c** whose found CRB conc 1.90 (mg/dL) in comparison to NAC of conc 2.13 mg/dL.

In 2016, Wu, P.; reported that 5-((4-((2,3-dimethyl-2*H*-indazol-6- yl)(methyl)amino) pyrimidin-2-yl)amino)-2-methylbenzene-sulfonamide (Figure 10, **229**) as molecule kinase inhibitor [154].

Galunisertib (Figure 10) is known as 6-quinoline carboxamide of pyrazole derivative **230** [155], and it is an oral drug that is described as an available, small molecule antagonist of the tyrosine kinase transforming growth factor-beta (TGF- β) receptor type 1 (TGFBR1), with potential antineoplastic activity.

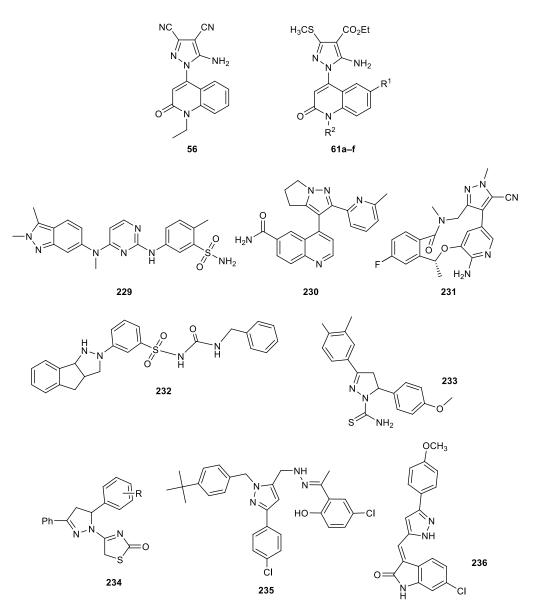


Figure 10. Structures of some anticancer active pyrazoles 56, 61a-f, and 229-236.

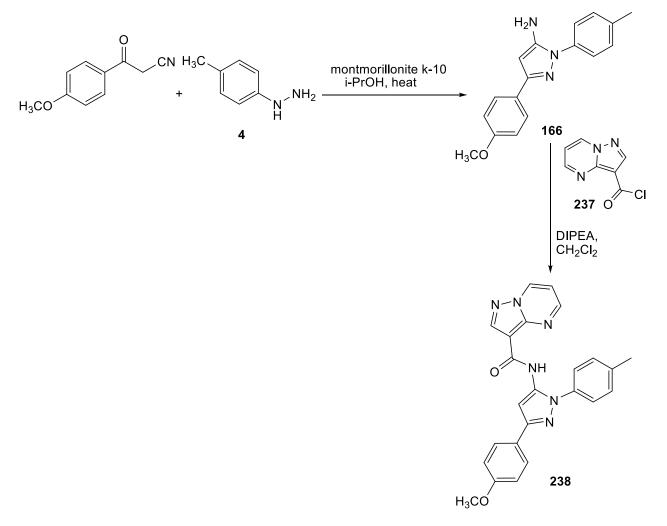
Another pyrazolo-anticancer drug known as Lorlatinib **231** (Figure 10) [156] is an orally available drug known as ATP-competitive inhibitor of the receptor tyrosine kinases, anaplastic lymphoma kinase (ALK), and C-ros oncogene 1 (Ros1), with potential antineoplastic activity. Lorlatinib binds to and inhibits both ALK and ROS1 kinases. The kinase inhibition leads to disruption of ALK- and ROS1-mediated signaling and eventually inhibits tumor cell growth in ALK- and ROS1-overexpressing tumor cells.

Al-Saadi et al. [157] synthesized a series of pyrazole and pyrazoline **232** fused ring systems substituted with anticancer biologically active chemical species. Lv et al. [158] synthesized a series of pyrazole-1-carbothioamide derivatives that showed high antiproliferative activity against MCF-7 with IC₅₀ 0.08 μ M. Among them, compound 3-(3,4-dimethylphenyl)-5-(4-methoxyphenyl)-4,5-dihydro-1*H*-pyrazole-1-carbothioamide **233** is most potent with IC₅₀ of 0.07 μ M, as compared to positive control erlotinib (IC₅₀ of 0.03 μ M) [158].

The anticancer activity of several thiazolone-based compounds containing the 5-aryl-3-phenyl-4,5-dihydro-1*H*-pyrazol-1-yl **234** was examined by Havrylyuk et al. (Figure 10) [159]. Whereas Zheng et al. synthesized a series of 3-aryl-1-(4-*tert*-butylbenzyl)-1*H*-pyrazole-5-carbohydrazidehydrazone derivatives and investigated their effects on A549 cell growth, the compound (*E*)-2-(1-(2-((1-(4-(*tert*-butyl)benzyl)-3-(4-chlorophenyl)-1*H*-pyrazol-5-yl)

methyl)hydrazono)ethyl)-4-chlorophenol **235** (Figure 10) showed high growth inhibitory effect and induced apoptosis of A549 lung cancer cells [160]. On the other hand, Kamal et al. reported the synthesis of oxindole–pyrazole derivatives as potent microtubules binders/anticancer agents. Among all, compound **236** (Figure 10) showed anti-proliferative agents with average IC₅₀ = 3 μ M against HeLa, A549, MCF7, and DU145 cancer cell lines compared to the reference drug nocodazole with average IC₅₀ = 1.72 μ M [161].

Inhibitor **238** was synthesized by McElroy et al. [162]. The reaction of the pyrazole **166** with pyrazolo[1,5-*a*]pyrimidine-3-carbonyl chloride (**237**) in the presence of *N*, *N*-diisopropylethylamine, or Hünig's base (DIPEA), produced a series of potent, selective, and orally pyrazole interleukin receptor-associated kinase4 (IRAK4), as shown in Scheme 112 [162].



Scheme 112. Synthesis of pyrazole IRAK4 inhibitor 238.

Lim et al. reported on synthesizing a series of 5-amino-*N*-(1*H*-pyrazol-4-yl)-pyrazolo-[1,5-*a*]pyrimidine-3-carboxamides **239** and **240** as IRAK4 inhibitors.

Different substituents of **239** and **240** led to identifying IRAK4 inhibitors with excellent potency, kinase selectivity, and pharmacokinetic properties suitable for oral dosing (Figure 11) [163].

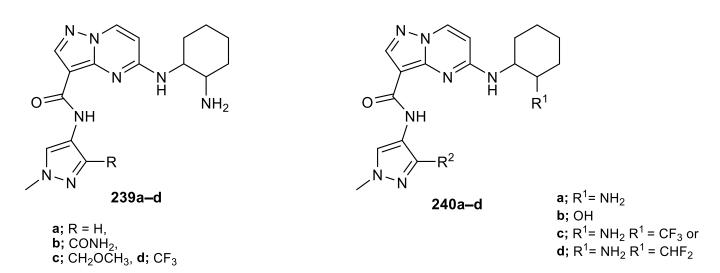
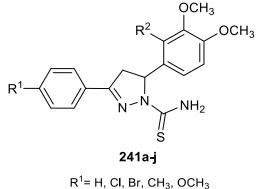


Figure 11. Structures of some IRAK4 inhibitors pyrazoles 239 and 240.

4.2. Monoamine Oxidase Inhibitors

Palaska et al. reported on synthesizing several N^1 -thiocarbamoyl-3,5-diaryl- 4,5dihydro-(1*H*)-pyrazoles **241a**–**j**. The obtained compounds were screened as monoamine oxidase (MAO) inhibitors against monoamine oxidases isolated and purified from the mitochondrial extracts of rat liver homogenates and human platelets (Figure 12) [164].



$$R^2 = H_{\cdot} CI$$

Figure 12. Structures of some IRAK4 inhibitors pyrazoles 241a-j.

4.3. Antimicrobial and Antifungal Activity

5–Aryl-isonicotionyl-3-(pyridine-2-yl)-4,5–dihydro-1*H*-pyrazoles **242** (Figure 13) were synthesized and showed significant antimycobacterial activity [165].

Özdemir et al. prepared several series of 1-(4-aryl-2-thiazolyl)-3- (2-thienyl)-5-aryl-2-pyrazoline derivatives **243** (Figure 13) and screened them for antimicrobial activities against, e.g., *Escherichia coli*, *Staphylococcus aureus*, *Salmonella typhimurium*, *Bacillus cereus*, *Streptococcus faecalis*, *Aeromonas hydrophila*, *Candida albicans*, and *Candida glabrata* [166].

Zampieri et al. synthesized several 1-(3,5-diaryl-4,5-dihydropyrazol-4-yl)-1*H*–imidazole derivatives **244** (Figure 13) and tested for their in vitro antifungal and antimycobacterial activities. These imidazole derivatives showed excellent antifungal activity against the clinical strain of *C. albicans* [167].

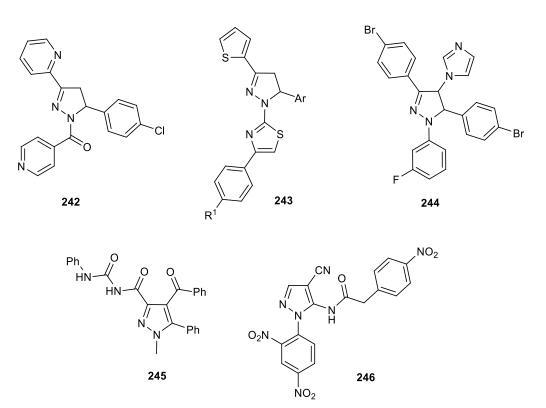


Figure 13. Structures of some antibacterial active pyrazoles 242-246.

Akbas et al. prepared 4-benzoyl-1-methyl-5-phenyl-*N*-(phenylcarbamoyl)-1*H*-pyrazole-3-carboxamide (**245**) activity against *Bacillus cereus, Staphylococcus aureus, Escherichia coli,* and *Pseudomonas putida*. The results showed that compound **245** (Figure 13) exhibits good antibacterial activity against Gram-positive and Gram-negative bacteria [168]. A series of 5-amido-1-(2,4-dinitrophenyl)-1*H*-pyrazole-4-carbonitriles was reported by Rahimizadeh et al., showing that compound **246** exhibited antimicrobial activities against *methicillin*susceptible, *Staphylococcus aureus* (MSSA), and *methicillin-resistant Staphylococcus aureus* (MRSA), with MIC values of 25.1 µM [169].

A series of pyrazole derivatives were synthesized and screened as antibacterial agents against *Staphylococcus aureus*, *Bacillus subtilis*, *Escherichia coli*, and *Pseudomonas aeruginosa*. Among the tested compounds, **247–250** (Figure 14) indicated excellent antibacterial activity against all the tested bacterial strains as compared with the standard drug ceftriaxone, which was active at 3.125, 1.6125, 1.6125, and 1.6125 μ g/mL against *Staphylococcus aureus*, *Bacillus subtilis*, *Escherichia coli*, and *Pseudomonas aerug*) (Figure 14) [170].

Compound **251** inhibits activity against both Gram-positive and Gram-negative bacteria [171]. In addition, pyrazole derivatives **252–253** (Figure 14) were prepared and screened for their antibacterial and antifungal activities using ampicillin and norcadine as standard drugs. All compounds were screened for their antimicrobial activities [172].

3-(4-Chlorophenyl)-5-((1-phenyl-3-aryl-1*H*-pyrazol-4-yl)methylene)-2-thioxothiazolidin-4-ones were prepared by B'Bhatt and Sharma. Compound **254** (Figure 14), as a derivative of the last series, was found to show potent activity against *Escherichia coli*, while compound **255** (Figure 14) was found to be potent against *S. a*ureus, *S. py*ogenes, and was found to have very good activity against *Candida albicans* [173].

In 2020, Alnufaie et al. reported on the synthesis of series of naphthyl-substituted pyrazole-derived hydrazones **260** [174].

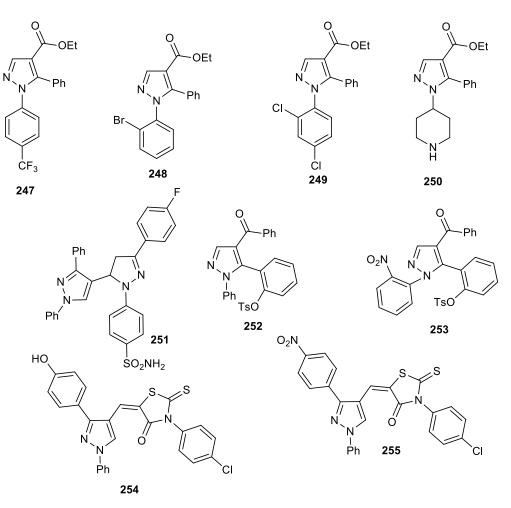
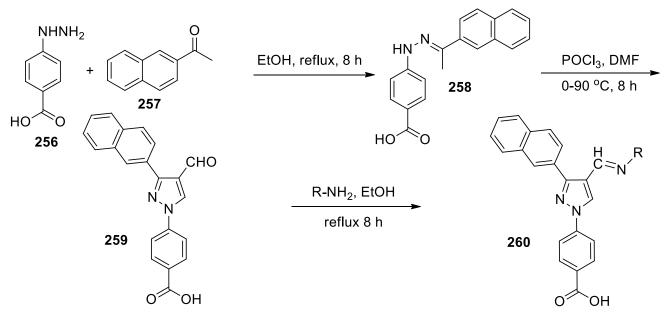
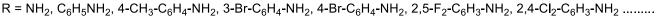


Figure 14. Structures of some antibacterial active pyrazoles 247–255.

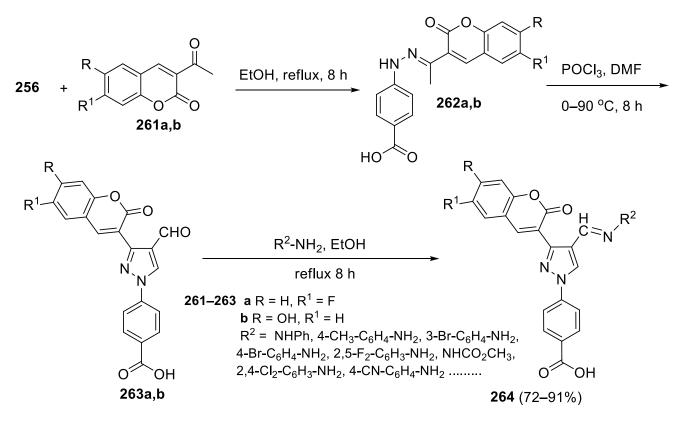
Reaction of 4-hydrazinobenzoic acid (256) with 2-acetylnaphthalene (257) afforded the corresponding condensed product 258, which on Vilsmeier–Haack reagent gave compound 259. Finally reaction of 259 with hydrazine derivatives produced the corresponding pyrazoles 260 (Scheme 113) [174]. Many of these pyrazoles showed potent growth inhibitory properties for planktonic *Staphylococcus aureus* and *Acinetobacter baumannii*, and its drug-resistant variants with MIC values as low as 0.78 and 1.56 μ g/mL, respectively. These compounds also show potent activity against *Staphylococcus aureus* and *Acinetobacter baumannii* biofilm formation and eradication properties [174].

Similarly, the same group published on the synthesis and antimicrobial studies of 31 coumarin-substituted pyrazole derivatives **264** [175]. The reaction of 4-hydrazinobenzoic acid **256** with fluoro **261a** and hydroxy **261b** substituted 3-acetylcoumarin formed the corresponding hydrazones **262a,b**, which were subjected to further reaction with POCl₃/DMF to give the formyl-substituted pyrazole derivatives **363a,b** (Scheme 114). A series of hydrazone derivatives were then obtained via the reaction of **263a,b** with various hydrazine derivatives (Scheme 114) [175]. Some of these compounds have shown potent activity against methicillin-resistant *Staphylococcus aureus* (MRSA) with MIC as low as 3.125 µg/mL. These results are very significant, as MRSA strains have emerged as one of the most menacing pathogens of humans, and this bacterium is bypassing HIV (in terms of fatality rate). Some pyrazole derivatives inhibited the growth of cell lines with an IC₅₀ around 15 µg/mL [175].





Scheme 113. Synthesis of 4-[4-formyl-3-(2-naphthyl)pyrazol-1-yl] benzoic acid derivatives **260** as potent growth inhibitors of drug-resistant *Staphylococcus aureus* and *Acinetobacter baumannii*.



Scheme 114. Synthesis of antibacterial pyrazole derivatives 264.

Sahu et al. also prepared 4-((5-(4-chlorophenyl)-4,5-dihydro-1*H*-pyrazol-3-yl)amino) phenol (**18**) (Figure 15), which showed antimicrobial activity and antibacterial activity. Antifungal activity was tested on Sabouraud Dextrose Agar plates by the cup–plate method against *Candida albicans* and *Aspergillus niger*. In both of these assays, ciprofloxacin and clotrimazole were used as standard drugs [46].

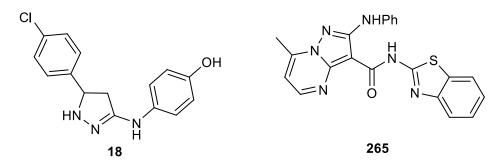


Figure 15. Structures of some inflammatory active pyrazoles 18 and 265.

Bondock et al. reported on the synthesis of groups of pyrazole-pyrimidine derivatives. One of them, *N*-(benzo[*d*]thiazol-2-yl)-7-methyl-2-(phenylamino)pyrazolo-[1,5-*a*]pyrimidine-3-carboxamide **265**, was found to exhibit the most potent in vitro antifungal activity with MICs (6.25 μ /mL) against *A. fumigatus* and *F. Oxysporum*, comparable with cycloheximide (3.125 μ /mL) [176].

4.4. Anti-Inflammatory Activity

Kendre et al. reported some 1*H*-pyrazole derivatives containing aryl sulfonate moieties **266** with anti-inflammatory effects (Figure 16) [177].

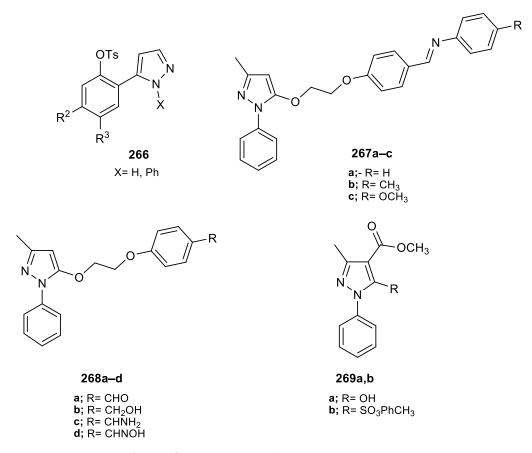
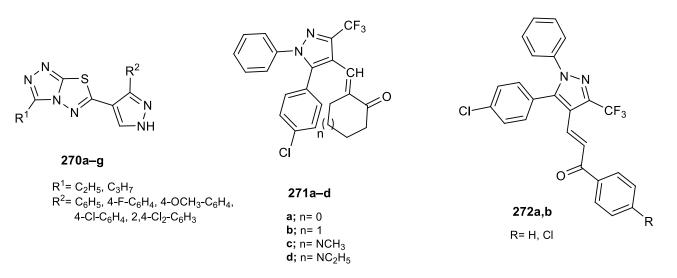


Figure 16. Structures of anti-inflammatory pyrazoles 266–269.

Tewari et al. prepared pyrazole derivatives **267–269**, and their anti-inflammatory activities were screened using carrageenan rat paw edema bioassay. Among the reported compounds, **268b** showed maximum COX-2 inhibitory potency (IC₅₀ = 0.44) μ M), while compounds **269a** and **269b** showed intermediate effects. (Figure 16) [178].

3,6-Disubstituted-1,2,4-triazolo[3,4-*b*]-1,3,4-thiadiazoles bearing pyrazole moieties **270a–g** (Figure 17) were screened as anti-inflammatory agents [179]. Among the reported compounds, compound **270g** showed the most significant anti-inflammatory activity (64.7% inhibition) compared to the standard drug diclofenac sodium (80.4% inhibition), whereas compounds **270d** and **270f** showed 56.9% inhibition. The propyl and *p*-chlorophenyl substituents of **270b** and **270f** showed significant activity. Whereas compounds have ethyl and *p*-chlorophenyl moieties, **270a** and **270c** accounted for moderate activities [179].





El-Sayed et al. also synthesized pyrazole derivatives **271** and **272** (Figure 17), and their anti-inflammatory activities were screened. Compounds **271a** and **271d** were found as the most selective among the tested compounds with good inhibitory profiles against COX-2 (Figure 17) [180].

4.5. Antiviral Activity

It was reported that the derivative containing the R = Cl group of a series of 4,5disubstituted pyrazole derivatives **273** (Figure 18) showed broad potent antiviral activity against a broad panel of viruses in different cells cultures (HEL Cell cultures) [181]. Moreover, substituted pyrazole derivatives **274** (Figure 18) showed good antiviral activity against hepatitis A [182].

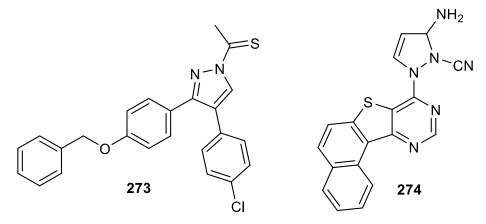


Figure 18. Structures of some antiviral active pyrazoles 273 and 274.

4.6. Anti-Alzheimer's Activity

A series of 3,5-diaryl pyrazoles **5** (Figure 19) was assayed for their ability to inhibit monoamine oxidase-A (MAO-A) and monoamine oxidase B (MAO-b) reversibly. Several compounds show inhibitory activity with concentration values in the nanomolar range [183]. Kuduk et al. identified compound **275** (Figure 19) as a potent and selective full agonist of the M1 positive allosteric modulators [184]. In the same manner, compound **275** showed good inhibitory activity against MAO-A and MAO-B but low selectivity (IC₅₀ MAO-A = 9.00 nM, IC₅₀ MAO-B = 8.00 nM, and SI = 1.00).

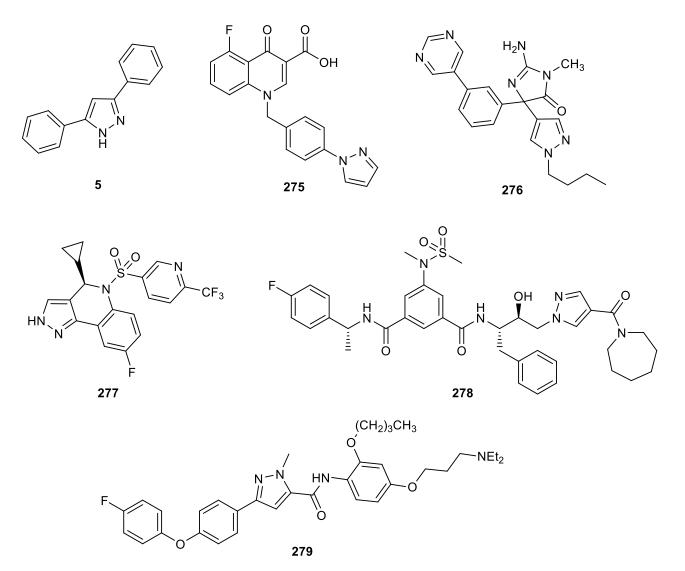


Figure 19. Structures of some pyrazoles 5 and 275–279 of anti-Alzheimer's activity.

A group of pyrazolyl and thienyl aminohydatoins was prepared by Malamas et al. and was tested as potent BACE1 inhibitors [185]. The *n*-butyl analog **276** was the most potent analog, with an IC₅₀ value of 8 nM.

Zou et al. reported on the synthesis of a series of pyrazole-based compound **277** (Figure 19) and identified as C-terminus β -secretase 1 (BACE1) inhibitors [186]. Further, modification over the pyrazole scaffold leads to the identification of compound **278** as a potent inhibitor of BACE1 with an IC₅₀ value of 0.025 μ M.

Results reported by Han et al. indicated that the most active analogs **279** (Figure 19) exhibited higher inhibitory activities, with significant brain A β -lowering effects, as well as favorable aqueous solubility [187].

As acetylcholinesterase (AChE) inhibitors, pyrazolotacrines **280** (Figure 20) were reported by Silva et al. The results showed that compound **280** was the most potent inhibitor of AChE, which inhibited the enzyme above with an IC₅₀ value of 0.069 μ M [188]. Whereas Khoobi et al. synthesized compound **281** bearing 3,4-dimethoxyphenyl group was the most potent compound against acetylcholinesterase (AChE) [189], being more active than the reference drug tacrine.

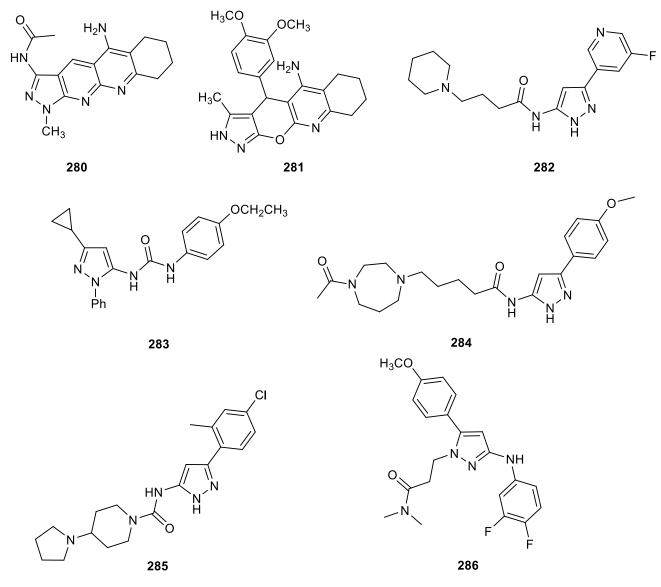


Figure 20. Structures of some pyrazoles 280–286 of anti-Alzheimer's activity.

Interestingly, it was reported that treatment of Cognitive impairment associated with Alzheimer's disease (AD) and schizophrenia was associated with α 7 nicotinic acetylcholine receptor (α 7nAChR) that represented promising therapeutic candidates [190]. As compound **282** (Figure 20) was found, a potent and selective full agonist of the α 7 nAChR demonstrated improved plasma stability, brain levels, and efficacy in behavioral cognition models.

On the other side, it was demonstrated that pyrazole **283** proved to be a potent and selective fair pharmacokinetic profile accompanied by efficacy in rodent behavioral cognition models. Compound **284** (Figure 20) was investigated and found as the most potent inhibitor of α 7 nAChR with an IC₅₀ value of 0.07 μ M [191]. Astra Zeneca AB developed diverse series of pyrazole derivatives as positive allosteric modulators (PAMs).

Compound **285** (Figure 20) expressed good activity by inhibiting nicotinic acetylcholine receptors (nAChRs) [192]. The trisubstituted pyrazole **286** (Figure 20) showed unusual activity with a PEC₅₀ value of 7.11 (62.68% efficacy) and a PAM type 4 profile [193].

4.7. Insecticides and Herbicides

Synthesized pyrazoline-type insecticides **287** (Figure 21) were achieved and examined the mechanism of action of these compounds based on available electrophysiological, pharmacological, and toxicological information, and they were found to act at neuronal target sites [194].

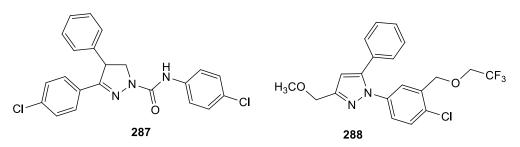


Figure 21. Structures of some pyrazoles 287 and 288 of insecticidal and herbicidal activity.

Compounds 1,5-diarylpyrazole derivative **288** (Figure 21) were prepared and showed noticeable pre- emergent herbicide activities against various kinds of weeds [195].

4.8. Anticonvulsant and Antidepressant Activity

A series of 1-(5-phenyl-3-(phenylamino)pyrazolidin-1-yl)ethanone (**289**) [196] was prepared (Figure 22) and evaluated for anticonvulsant activity against the electric shock-induced convulsion method.

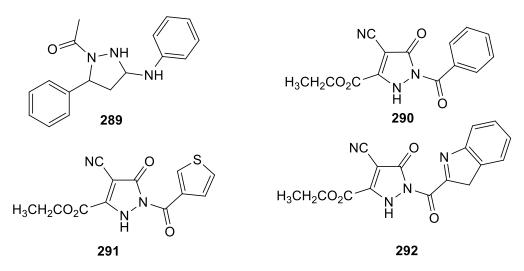
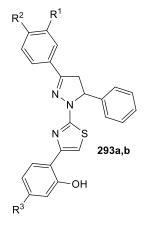


Figure 22. Structures of some pyrazoles 289–292 of anticonvulsant and antidepressant activity.

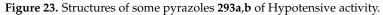
Anti-depressant potency pyrazoles **290–292** (Figure 22) showed using tail suspension behavioral despair test and anti-convulsant potency against pentylenetetrazol (PTZ)induced seizures in mice [197]

4.9. Pyrazole as Hypotensive Agents

The hypotensive activity of the synthesized 1-(4-arylthiazol-2-yl)-3,5-diaryl-2-pyrazoline derivatives **293a**,**b** (Figure 23) [198] and the compounds were investigated by a tail-cuff method using clonidine as a reference standard. The obtained compounds showed appreciable hypotensive activities.



a; R¹= R²= R³ -(2-(3,5-diphenyl-2-pyrazolin-1-yl)thiazol-4-yl)-5-methoxyphenol, **b**; R¹= R²= R³ =OCH₃; 2-(2-(3-(3,4-dimethoxyphenyl)-5-phenyl-4,5-dihydro-1*H*-pyrazol-1-yl)thiazol-4-yl)-5-methoxyphenol



4.10. Anti-HIV

Charles and coworkers constructed 3-cyanophenoxypyrazoles **294** (Figure 24) and investigated it in vitro against HIV. The compounds illustrated excellent anti-HIV affinity with inhibition of wild type RT (IC₅₀ = $0.034-0.6 \mu$ M) [199].

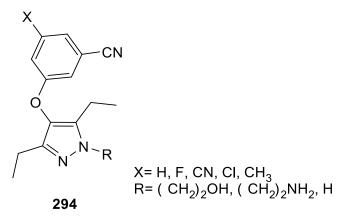


Figure 24. Structure of pyrazole 294 as an anti-HIV agent.

4.11. Hypoglycemic

1,5-Diaryl pyrazole derivatives **295–297** (Figure 25) were synthesized, and the compounds were investigated the biological activity in metabolic disorders, and their hypoglycemic activity in an in vivo model were tested. Interestingly, a high degree of correlation was observed between the predicted p K_i and hypoglycemic effect after administration. Compounds **295–297** showed significant plasma glucose reduction with decreases of 60%, 64%, and 60%, respectively [200].

4.12. Anti-Oxidant Activity

In 2021, Vagish C. B. et al. [201] reported that the synthesized compounds **298** (Figure 26), which revealed modest to good antioxidant activities. The synthesized pyrazoles, **298**, were screened for their antioxidant activity by in vitro DPPH and hydroxyl radical scavenging activity. Assessment result showed that compounds 3-(4-chlorophenyl)-5-(2,4-dichlorophenyl)-1-phenyl-4,5-dihydro-1*H*-pyrazole **298a** revealed % radical scavenging activity

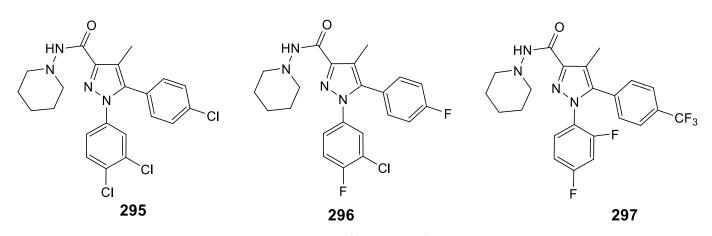


Figure 25. Structures of some pyrazoles 295–297.

298	R	R^1	R^2	R^3	
а	Н	Н	CI	Н	
b	Н	Н	Cl	Cl	
С	OCH3	₃ H	Н	CI	

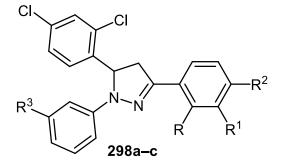
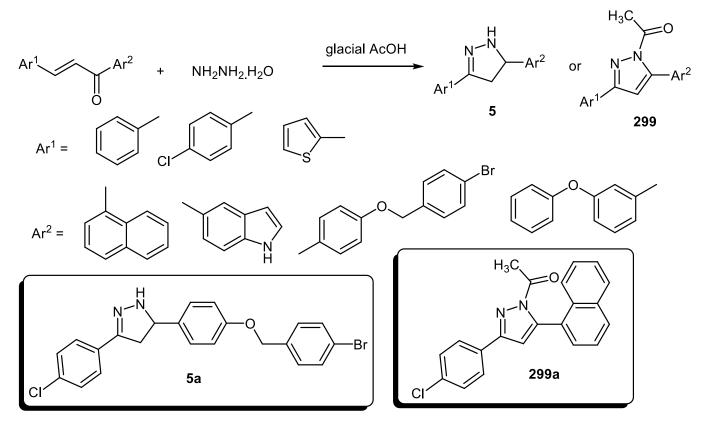


Figure 26. Structures of pyrazoles 298a-c.

(% I) (20.76–45.14% and 19.46–43.56%), while, 1-(3-chlorophenyl)-3-(4-chlorophenyl)-5-(2,4-dichlorophenyl)-4,5-dihydro-1*H*-pyrazole (**298b**) showed (23.91–46.16% and 20.46– 45.07%). Moreover, 1-(3-chlorophenyl)-5-(2,4-dichlorophenyl)-3-(2-methoxyphenyl)-4,5dihydro-1*H*-pyrazole (**298c**) showed (22.50–42.48% and 20.55–42.80%) show the excellent activities in both DPPH and hydroxyl radical scavenging assay comparable with ascorbic acid and BHA, even with the reported structurally related compounds.

Mantzanidou et al. [202] evaluated the antioxidant activity of pyrazole derivatives **5a** and **299a**. Compounds **5a** and **299a** were found as the most lipophilic compounds and showed antioxidant activity using the ABTS radical cation (ABTS+) generated through potassium persulfate by oxidation with no participation of an intermediary radical. The synthesis of the pyrazolines and pyrazole derivatives was accomplished via the condensation of substituted suitable chalcones and hydrazine hydrate in absolute ethanol in the presence of drops of glacial acetic acid, as presented in Scheme 115 [202].



Scheme 115. Synthesis of antioxidant pyrazoles 5a and 299a.

5. Conclusions

There is a growing body of evidence that pyrazole and its heteroannulated derivatives provide a viable and valuable area for drug discovery. Here, we illustrated an overview of the many efficient, mild, operationally simple, and non-conventional synthetic methods to access a library of highly functionalized pyrazole together with their heteroannulated derivatives. We also shed more light on the broad range of biological activities displayed by these scaffolds that can optimally present a way to capture their intrinsic values. The ability to predict drug-like and lead-like properties along with recent technological advances could be sufficient to revitalize the exploitation of the value of pyrazoles and their heteroannulated derivatives in the quest for new drugs.

Previous studies have shown that the structural modification on the different positions of the basic molecule allows for improving its pharmacological profile, giving it antimicrobial, anticonvulsant, analgesic, anti-inflammatory, anti-viral, anti-malarial, and anti-cancer properties. Recently, researchers have established the design of more potent pyrazole derivatives having a great diversity of biological activity. Afterward, they synthesized the prospective biologically active classes and finally screened the synthesized compounds towards the aim and type of biological activity.

Author Contributions: M.R.: writing, revising; A.A.A.: conceptualization, writing, revising, and submission; L.E.A.E.-H.: writing; M.B.A.: visualization; S.B.: revising. All authors have read and agreed to the published version of the manuscript.

Funding: This research received no external funding.

Institutional Review Board Statement: Not applicable.

Informed Consent Statement: Not applicable.

Data Availability Statement: The data presented in this study are available on request from the corresponding author.

Acknowledgments: We acknowledge support from the KIT-Publication Fund of the Karlsruhe Institute of Technology.

Conflicts of Interest: The authors declare no conflict of interest.

Sample Availability: Samples of the compounds are not available from the authors.

References

- 1. Siliveri, S.; Bashaboina, N.; Vamaraju, H.; Raj, S. Design, synthesis, molecular docking, ADMET studies and biological evaluation of pyrazoline incorporated 1,2,3-triazole benzene sulphonamides. *Int. J. Pharm. Pharm. Sci.* **2019**, *11*, 6–15. [CrossRef]
- Wiley, R.H.; Behr, L.C. Pyrazoles, Pyrazolidines, Pyrazolidines, Indazoles and Condensed Rings; John Wiley & Sons, Ltd.: Hoboken, NJ, USA, 1967.
- 3. Kikuchi, T.; Ikedaya, A.; Toda, A.; Ikushima, K.; Yamakawa, T.; Okada, R.; Yamada, T.; Tanaka, R. Pyrazole alkaloids from watermelon (*Citrullus lanatus*) seeds. *Phytochem. Lett.* **2015**, *12*, 94–97. [CrossRef]
- 4. Lv, P.C.; Sun, J.; Luo, Y.; Yang, Y.; Zhu, H.L. Design, synthesis, and structure-activity relationships of pyrazole derivatives as potential FabH inhibitors. *Bioorg. Med. Chem. Lett.* **2010**, *20*, 4657–4660. [CrossRef]
- 5. Kumar, V.; Kaur, K.; Gupta, G.K.; Sharma, A. Pyrazole Containing Natural Products: Synthetic Preview and Biological Significance. *Eur. J. Med. Chem.* 2013, *69*, 735–753. [CrossRef] [PubMed]
- 6. Fu, H.B.; Yao, J.N. Size effects on the optical properties of organic nanoparticles. J. Am. Chem. Soc. 2001, 123, 1434–1439. [CrossRef]
- Wang, M.; Zhang, J.; Liu, J.; Xu, C.; Ju, H. Intramolecular energy and charge transfer in 5-(9-anthryl)-3-(4-nitrophenyl)-1-phenyl-2pyrazoline. J. Lumin. 2002, 99, 79–83. [CrossRef]
- 8. Karcı, F.; Karcı, F.; Demirçalı, A.; Yamaç, M. Synthesis, solvatochromic properties and antimicrobial activities of some novel pyridone-based disperse diazo dyes. *J. Mol. Liq.* **2013**, *187*, 302–308. [CrossRef]
- 9. Gao, X.C.; Cao, H.; Zhang, L.Q.; Zhang, B.W.; Cao, Y.; Huang, C.H. Properties of a new pyrazoline derivative and its application in electroluminescence. *J. Mater. Chem.* **1999**, *9*, 1077–1080. [CrossRef]
- 10. Burschka, J.; Kessler, F.; Nazeeruddin, M.K.; Grätzel, M. Co (III) complexes as p-dopants in solid-state dye-sensitized solar cells. *Chem. Mater.* **2013**, *25*, 2986–2990. [CrossRef]
- 11. Kauhanka, U.M.; Kauhanka, M.M. Synthesis of new liquid crystalline isoxazole-, pyrazole-and 2-isoxazoline-containing compounds. *Liq. Cryst.* **2006**, *33*, 121–127. [CrossRef]
- 12. Chou, P.T.; Chi, Y. Phosphorescent dyes for organic light-emitting diodes. Chem. A Eur. J. 2007, 13, 380–395. [CrossRef]
- 13. Nayak, N.; Ramprasad, J.; Dalimba, U. Synthesis and antitubercular and antibacterial activity of some active fluorine containing quinoline–pyrazole hybrid derivatives. *J. Fluor. Chem.* **2016**, *183*, 59–68. [CrossRef]
- 14. Kumar, H.; Saini, D.; Jain, S.; Jain, N. Pyrazole scaffold: A remarkable tool in the development of anticancer agents. *Eur. J. Med. Chem.* **2013**, *70*, 248–258. [CrossRef]
- 15. Gomha, S.M.; Edrees, M.M.; Faty, R.A.; Muhammad, Z.A.; Mabkhot, Y.N. Microwave-assisted one pot three-component synthesis of some novel pyrazole scaffolds as potent anticancer agents. *Chem. Cent. J.* **2017**, *11*, 37. [CrossRef]
- 16. Arunachalam, S.; Gowrishankar, N.; Krishnan, A.; Prakash, M.; Muhsin, T.; Naseena, U.; Poornima, G. A brief review on pyrazole derivatives possessing various pharmacological and biological evaluation. *World J. Pharm. Pharm. Sci.* **2018**, *5*, 1496–1500.
- 17. Viveka, S.; Shama, P.; Nagaraja, G.K.; Ballav, S.; Kerkar, S. Design and synthesis of some new pyrazolyl-pyrazolines as potential anti-inflammatory, analgesic and antibacterial agents. *Eur. J. Med. Chem.* **2015**, *101*, 442–451. [CrossRef] [PubMed]
- 18. Hadipavlou-Litina, D.J.; Logoyda, L. Antioxidant and anti-inflammatory properties of a series of new 7,8-disubstituted theophylline containing a pyrazole ring. *Asian J. Pharm. Clin. Res.* **2018**, *11*, 448–450.
- 19. Manikannan, R.; Venkatesan, R.; Muthusubramanian, S.; Yogeeswari, P.; Sriram, D. Pyrazole derivatives from azines of substituted phenacyl aryl/cyclohexyl sulfides and their antimycobacterial activity. *Bioorg. Med. Chem. Lett.* **2010**, *20*, 6920–6924. [CrossRef]
- Özdemir, A.; Altıntop, M.D.; Kaplancıklı, Z.A.; Can, Ö.D.; Demir Özkay, Ü.; Turan-Zitouni, G. Synthesis and Evaluation of New 1,5-Diaryl-3-[4-(methyl-sulfonyl)phenyl]-4,5-dihydro-1*H*-pyrazole Derivatives as Potential Antidepressant Agents. *Molecules* 2015, 20, 2668–2684. [CrossRef] [PubMed]
- Farag, A.M.; Mayhoub, A.S.; Barakat, S.E.; Bayomi, A.H. Synthesis of new N-phenylpyrazole derivatives with potent antimicrobial activity. *Bioorg. Med. Chem.* 2008, 16, 4569–4578. [CrossRef] [PubMed]
- Iglesias, A.; Mir, V.; Pompa-Monroy, D.; Martinez-Ortiz, J.; Diaz-Trujillo, G. Biological Activity of New Schiff Base Compounds Derived from Substituted 3-Aminopyrazoles, the Role of Pyrazole on Bioactivity. *Ind. J. Pharm.Sci.* 2019, *81*, 333–343. [CrossRef]
- 23. Sony, J.; Ganguly, S. A battle against AIDS: New pyrazole key to an older lock-reverse transcriptase. *Int. J. Pham. Pharm. Sci.* **2016**, *8*, 75.
- 24. Bekhit, A.A.; Hassan, A.M.; Abd El Razik, H.A.; El-Miligy, M.M.; El-Agroudy, E.J.; Bekhit, A.E.-D. A New heterocyclic hybrids of pyrazole and its bioisosteres: Design, synthesis and biological evaluation as dual acting antimalarial-antileishmanial agents. *Eur. J. Med. Chem.* **2015**, *94*, 30–44. [CrossRef]
- 25. Mukarram, S.; Bandgar, B.P.; Shaikh, R.U.; Ganapure, S.D.; Chavan, H.V. Synthesis of novel *α*, *α*-difluoro-*β*-hydroxycarbonyl pyrazole derivatives as antioxidant, anti-inflammatory and anticancer agents. *Med. Chem. Res.* **2017**, *26*, 262–273. [CrossRef]

- Menozzi, G.; Merello, L.; Fossa, P.; Schenone, S.; Ranise, A.; Mosti, L.; Bondavalli, F.; Loddo, R.; Murgioni, C.; Mascia, V. Synthesis, antimicrobial activity and molecular modeling studies of halogenated 4-[1H-imidazol-1-yl(phenyl)methyl]-1, 5-diphenyl-1Hpyrazoles. *Bioorg. Med. Chem.* 2004, 12, 5465–5483. [CrossRef]
- 27. Naoum, F.; Kasiotis, K.M.; Magiatis, P.; Haroutounian, S.A. Synthesis of novel nitro-substituted triaryl pyrazole derivatives as potential estrogen receptor ligands. *Molecules* 2007, *12*, 1259–1273. [CrossRef] [PubMed]
- Cocconcelli, G.; Diodato, E.; Caricasole, A.; Gaviraghi, G.; Genesio, E.; Ghiron, C.; Magnoni, L.; Pecchioli, E.; Plazzi, P.V.; Terstappen, G.C. Aryl azoles with neuroprotective activity—Parallel synthesis and attempts at target identification. *Bioorg. Med. Chem.* 2008, *16*, 2043–2052. [CrossRef] [PubMed]
- Chimenti, F.; Carradori, S.; Secci, D.; Bolasco, A.; Bizzarri, B.; Chimenti, P.; Granese, A.; Yanez, M.; Orallo, F. Synthesis and inhibitory activity against human monoamine oxidase of N¹-thiocarbamoyl-3,5-di(hetero)aryl-4,5-dihydro-(1*H*)-pyrazole derivatives. *Eur. J. Med. Chem.* 2010, 45, 800–804. [CrossRef] [PubMed]
- 30. Khalilullah, H.; Khan, S.; Ahsan, M.J.; Ahmed, B. Synthesis and antihepatotoxic activity of 5-(2, 3-dihydro-1, 4-benzodioxane-6yl)-3-substituted-phenyl-4,5-dihydro-1*H*-pyrazole derivatives. *Bioorg. Med. Chem. Lett.* **2011**, *21*, 7251–7254. [CrossRef]
- dos Santos, M.S.; Oliveira, M.L.; Bernardino, A.M.; de Léo, R.M.; Amaral, V.F.; de Carvalho, F.T.; Leon, L.L.; Canto-Cavalheiro, M.M. Synthesis and antileishmanial evaluation of 1-aryl-4-(4,5-dihydro-1*H*-imidazol-2-yl)-1*H*-pyrazole derivatives. *Bioorg. Med. Chem. Lett.* 2011, 21, 7451–7454. [CrossRef]
- 32. Huang, Y.-Y.; Wang, L.-Y.; Chang, C.-H.; Kuo, Y.-H.; Kaneko, K.; Takayama, H.; Kimura, M.; Juang, S.-H.; Wong, F.F. One-pot synthesis and antiproliferative evaluation of pyrazolo[3,4-d]pyrimidine derivatives. *Tetrahedron* 2012, *68*, 9658–9664. [CrossRef]
- Sidique, S.; Ardecky, R.; Su, Y.; Narisawa, S.; Brown, B.; Millán, J.L.; Sergienko, E.; Cosford, N.D. Design and synthesis of pyrazole derivatives as potent and selective inhibitors of tissue-nonspecific alkaline phosphatase (TNAP). *Bioorg. Med. Chem. Lett.* 2009, 19, 222–225. [CrossRef] [PubMed]
- Sun, J.; Lv, X.H.; Qiu, H.Y.; Wang, Y.T.; Du, Q.R.; Li, D.D.; Yang, Y.H.; Zhu, H.L. Synthesis, biological evaluation and molecular docking studies of pyrazole derivatives coupling with a thiourea moiety as novel CDKs inhibitors. *Eur. J. Med. Chem.* 2013, 68, 1–9. [CrossRef] [PubMed]
- Kees, K.L.; Fitzgerald, J.J.; Steiner, K.E.; Mattes, J.F.; Mihan, B.; Tosi, T.; Mondoro, D.; McCaleb, M.L. New potent antihyperglycemic agents in db/db mice: Synthesis and structure–activity relationship studies of (4-substituted benzyl)(trifluoromethyl) pyrazoles and-pyrazolones. J. Med. Chem. 1996, 39, 3920–3928. [CrossRef] [PubMed]
- Nieto, C.I.; Cabildo, M.P.; Cornago, M.P.; Sanz, D.; Claramunt, R.M.; Alkorta, I.; Elguero, J.; García, J.A.; López, A.; Acuña-Castroviejo, D. Synthesis, structure and biological activity of 3 (5)-trifluoromethyl-1*H*-pyrazoles derived from hemicurcuminoids. J. Mol. Struct. 2015, 1100, 518–529. [CrossRef]
- Lv, X.-H.; Li, Q.-S.; Ren, Z.-L.; Chu, M.-J.; Sun, J.; Zhang, X.; Xing, M.; Zhu, H.-L.; Cao, H.-Q. (E)-1,3-diphenyl-1H-pyrazole derivatives containing O-benzyl oxime moiety as potential immunosuppressive agents: Design, synthesis, molecular docking and biological evaluation. *Eur. J. Med. Chem.* 2016, 108, 586–593. [CrossRef]
- 38. Heller, S.T.; Natarajan, S.R. 1,3-Diketones from acid chlorides and ketones: A rapid and general one-pot synthesis of pyrazoles. *Org. Lett.* **2006**, *8*, 2675–2678. [CrossRef]
- Mert, S.; Kasımoğulları, R.; Iça, T.; Çolak, F.; Altun, A.; Ok, S. Synthesis, structure–activity relationships, and *in vitro* antibacterial and antifungal activity evaluations of novel pyrazole carboxylic and dicarboxylic acid derivatives. *Eur. J. Med. Chem.* 2014, 78, 86–96. [CrossRef]
- 40. Knorr, L. Einwirkung von Acetessigester auf Phenylhydrazin. Berich. Deut. Chem. Gesellschaft 1883, 16, 2597–2599. [CrossRef]
- 41. Komendantova, A.S.; Lyssenko, K.A.; Zavarzin, I.V.; Volkova, Y.A. Iodine-promoted synthesis of pyrazoles from 1,3-dicarbonyl compounds and oxamic acid thiohydrazides. *Org. Chem. Front.* **2020**, *7*, 1640–1646. [CrossRef]
- 42. Ohtsuka, Y.; Uraguchi, D.; Yamamoto, K.; Tokuhisa, K.; Yamakawa, T. Syntheses of 2-(trifluoromethyl)-1,3-dicarbonyl compounds through direct trifluoromethylation with CF₃I and their application to fluorinated pyrazoles syntheses. *Tetrahedron* **2012**, *68*, 2636–2649. [CrossRef]
- 43. Girish, Y.R.; Kumar, K.S.S.; Manasa, H.S.; Shashikanth, S. ZnO: An Ecofriendly, Green Nano-catalyst for the Synthesis of Pyrazole Derivatives under Aqueous Media. *J. Chin. Chem. Soc.* **2014**, *61*, 1175–1179. [CrossRef]
- 44. Sayed, A.R.; Gomha, S.M.; Abdelrazek, F.M.; Farghaly, M.S.; Hassan, S.A.; Metz, P. Design, efficient synthesis and molecular docking of some novel thiazolyl-pyrazole derivatives as anticancer agents. *BMC Chem.* **2019**, *13*, 116. [CrossRef]
- 45. Alberola, A.; González-Ortega, A.; Sádaba, M.L.; Sañudo, M.C. β-Aminoenones in the regioselective synthesis of 1,3,5trialkylpyrazoles. The influence of the substituents in the mechanism and the regioselectivity of the reaction. *J. Chem. Soc. Perkin Trans.* **1998**, *1*, 4061–4066. [CrossRef]
- Sahu, S.; Banerjee, M.; Samantray, A.; Behera, C.; Azam, M. Synthesis, analgesic, anti-inflammatory and antimicrobial activities of some novel pyrazoline derivatives. *Trop. J. Pharm. Res.* 2008, 7, 961–968. [CrossRef]
- Kovacs, S.; Novak, Z. Copper on iron promoted one-pot synthesis of β-aminoenones and 3,5-disubstituted pyrazoles. *Tetrahedron* 2013, 69, 8987–8993. [CrossRef]
- 48. Rao, V.K.; Tiwari, R.; Chhikara, B.S.; Shirazi, A.N.; Parang, K.; Kumar, A. Copper triflate-mediated synthesis of 1,3,5-triarylpyrazoles in [bmim][PF₆] ionic liquid and evaluation of their anticancer activities. *RSC Adv.* **2013**, *3*, 15396–15403. [CrossRef] [PubMed]

- Bonacorso, H.; Wastowski, A.; Zanatta, N.; Martins, M.; Naue, J. Haloacetylated enol ethers 10. Condensation of β-alkoxyvinyl trifluoromethyl ketones with thiosemicarbazide. Synthesis of new trifluoromethyl 4,5-dihydro-1*H*-1-pyrazolethiocarboxyamides. *J. Fluor. Chem.* **1998**, *92*, 23–26. [CrossRef]
- 50. Prabhudeva, M.; Renuka, N.; Kumar, K. Synthesis of thiophene-pyrazole conjugates as potent antimicrobial and radical scavengers. *Curr. Chem. Lett.* **2018**, *7*, 73–80. [CrossRef]
- 51. Palleapati, K.; Kancharlapalli, V.R.; Shaik, A.B. Synthesis, characterization and antitubercular evaluation of some new isoxazole appended 1-carboxamido-4,5-dihydro-1*H*-pyrazoles. *J. Res. Pharm.* **2019**, *23*, 156–163. [CrossRef]
- 52. Metwally, N.H.; Saad, G.R.; Abd El-Wahab, E.A. Grafting of multiwalled carbon nanotubes with pyrazole derivatives: Characterization, antimicrobial activity and molecular docking study. *Int. J. Nanomed.* **2019**, *14*, 6645. [CrossRef] [PubMed]
- Moureu, C.; Delange, R. Over some Acetylenketone and over a new method to the synthesis of β-Diketones. *Bull. Soc. Chim.* 1901, 25, 302–313.
- 54. Harigae, R.; Moriyama, K.; Togo, H. Preparation of 3,5-disubstituted pyrazoles and isoxazoles from terminal alkynes, aldehydes, hydrazines, and hydroxylamine. *J. Org. Chem.* **2014**, *79*, 2049–2058. [CrossRef] [PubMed]
- 55. Ji, G.; Wang, X.; Zhang, S.; Xu, Y.; Ye, Y.; Li, M.; Zhang, Y.; Wang, J. Synthesis of 3-trifluoromethylpyrazoles via trifluoromethylation/cyclization of α,β-alkynic hydrazones using a hypervalent iodine reagent. *Chem. Commun.* 2014, 50, 4361–4363. [CrossRef] [PubMed]
- 56. Ma, C.; Li, Y.; Wen, P.; Yan, R.; Ren, Z.; Huang, G. Copper (I)-catalyzed synthesis of pyrazoles from phenylhydrazones and dialkyl ethylenedicarboxylates in the presence of bases. *Synlett* **2011**, *2011*, 1321–1323. [CrossRef]
- 57. Martín, R.; Rodríguez Rivero, M.; Buchwald, S.L. Domino Cu-Catalyzed C-N Coupling/Hydroamidation: A Highly Efficient Synthesis of Nitrogen Heterocycles. *Angew. Chem.* 2006, 118, 7237–7240. [CrossRef]
- 58. Jackowski, O.; Lecourt, T.; Micouin, L. Direct synthesis of polysubstituted aluminoisoxazoles and pyrazoles by a metalative cyclization. *Org. Lett.* **2011**, *13*, 5664–5667. [CrossRef]
- Aly, A.A.; Hassan, A.A.; Bräse, S.; Gomaa, M.A.M.; Nemr, F.M. Reaction of Amidrazones with Diaminomaleonitrile: Synthesis of 4-Amino-5-Iminopyrazoles. J. Heterocycl. Chem. 2017, 54, 480–483. [CrossRef]
- Elbastawesy, M.A.; Aly, A.A.; Ramadan, M.; Elshaier, Y.A.; Youssif, B.G.; Brown, A.B.; Abuo-Rahma, G.E.D.A. Novel Pyrazoloquinolin-2-ones: Design, synthesis, docking studies, and biological evaluation as antiproliferative EGFR-TK inhibitors. *Bioorg. Chem.* 2019, 90, 103045. [CrossRef]
- 61. Aly, A.A.; Sayed, S.M.; Abdelhafez, E.S.M.; Abdelhafez, S.M.N.; Abdelzaher, W.Y.; Raslan, M.A.; Ahmed, A.E.; Thabet, K.; El-Reedy, A.A.; Brown, A.B. New quinoline-2-one/pyrazole derivatives; design, synthesis, molecular docking, anti-apoptotic evaluation, and caspase-3 inhibition assay. *Bioorg. Chem.* **2020**, *94*, 103348. [CrossRef]
- 62. Aly, A.A.; Ramadan, M.; Abd El-Aziz, M.; Bräse, S.; Brown, A.B.; Fathy, H.M.; Nieger, M. Regioselective synthesis of 5aminopyrazoles from reactions of amidrazones with activated nitriles: NMR investigation and X-ray structural analysis. *Chem. Pap.* **2017**, *71*, 1409–1417. [CrossRef]
- 63. Lourenço, A.L.; Vegi, P.F.; Faria, J.V.; Pinto, G.S.; Santos, M.S.D.; Sathler, P.C.; Saito, M.S.; Santana, M.; Dutra, T.P.; Rodrigues, C.R. Pyrazolyl-tetrazoles and imidazolyl-pyrazoles as potential anticoagulants and their integrated multiplex analysis virtual screening. *J. Braz. Chem. Soc.* **2019**, *30*, 33–47. [CrossRef]
- 64. Elkanzi, N.A.A.; Ghoneim, A.A.; Hrichi, H. Synthesis and antimicrobial evaluation of novel pyrazole, imidazole and pyrimidine derivatives possessing imidazo[4,5-*b*]indol moiety. *Chem. J. Mold.* **2019**, *14*, 105–116. [CrossRef]
- 65. Westermeyer, A.; Llopis, Q.; Guillamot, G.; Phansavath, P.; Ratovelomanana-Vidal, V. Highly Regioselective Synthesis of 3,5-Substituted Pyrazoles from Bromovinyl Acetals and N-Tosylhydrazones. *Synlett* **2020**, *31*, 1172–1176.
- 66. Selvam, T.P.; Kumar, P.V.; Saravanan, G.; Prakash, C.R. Microwave-assisted synthesis, characterization and biological activity of novel pyrazole derivatives. *J. Saudi Chem. Soc.* 2014, *18*, 1015–1021. [CrossRef]
- 67. Lokhande, P.; Hasanzadeh, K.; Konda, S.G. A novel and efficient approach for the synthesis of new halo substituted 2-arylpyrazolo [4,3-*c*] coumarin derivatives. *Eur. J. Chem.* **2011**, *2*, 223–228. [CrossRef]
- 68. Sivaramakarthikeyan, R.; Iniyaval, S.; Saravanan, V.; Lim, W.-M.; Mai, C.-W.; Ramalingan, C. Molecular Hybrids Integrated with Benzimidazole and Pyrazole Structural Motifs: Design, Synthesis, Biological Evaluation, and Molecular Docking Studies. *ACS Omega* **2020**, *5*, 10089–10098. [CrossRef] [PubMed]
- 69. Nayak, S.G.; Poojary, B.; Kamat, V. Novel pyrazole-clubbed thiophene derivatives via Gewald synthesis as antibacterial and anti-inflammatory agents. *Arch. Pharm.* **2020**, *353*, 2000103. [CrossRef] [PubMed]
- 70. Abdellatif, K.R.; Fadaly, W.A.; Kamel, G.M.; Elshaier, Y.A.; El-Magd, M.A. Design, synthesis, modeling studies and biological evaluation of thiazolidine derivatives containing pyrazole core as potential anti-diabetic PPAR-γ agonists and anti-inflammatory COX-2 selective inhibitors. *Bioorg. Chem.* 2019, *82*, 86–99. [CrossRef] [PubMed]
- 71. Abdellatif, K.R.; El-Saadi, M.T.; Elzayat, S.G.; Amin, N.H. New substituted pyrazole derivatives targeting COXs as potential safe anti-inflammatory agents. *Future Med. Chem.* **2019**, *11*, 1871–1882. [CrossRef] [PubMed]
- Aggarwal, R.; Bansal, A.; Rozas, I.; Kelly, B.; Kaushik, P.; Kaushik, D. Synthesis, biological evaluation and molecular modeling study of 5-trifluoromethyl-Δ²-pyrazoline and isomeric 5/3-trifluoromethylpyrazole derivatives as anti-inflammatory agents. *Eur. J. Med. Chem.* 2013, *70*, 350–357. [CrossRef] [PubMed]

- 73. Nair, V.; Biju, A.; Mohanan, K.; Suresh, E. Novel synthesis of highly functionalized pyrazolines and pyrazoles by triphenylphosphine-mediated reaction of dialkyl azodicarboxylate with allenic esters. *Org. Lett.* **2006**, *8*, 2213–2216. [CrossRef] [PubMed]
- Hari, Y.; Tsuchida, S.; Aoyama, T. One-pot, cis-selective synthesis of α-substituted β-trimethylsilyl-α,β-epoxyesters from αketoesters and diazo (trimethylsilyl) methyl magnesium bromide. *Tetrahedron Lett.* 2006, 47, 1977–1980. [CrossRef]
- 75. Babinski, D.J.; Aguilar, H.R.; Still, R.; Frantz, D.E. Synthesis of substituted pyrazoles via tandem cross-coupling/electrocyclization of enol triflates and diazoacetates. *J. Org. Chem.* 2011, *76*, 5915–5923. [CrossRef]
- Parham, W.E.; Bleasdale, J.L. Reactions of diazo compounds with nitroölefins. I. The preparation of pyrazoles. J. Am. Chem. Soc. 1950, 72, 3843–3846. [CrossRef]
- 77. Parham, W.E.; Hasek, W.R. Reactions of diazo compounds with nitroölefins. III. Group migrations in the decomposition of nitropyrazolines. *J. Am. Chem. Soc.* **1954**, *76*, 799–801. [CrossRef]
- 78. Auwers, K.V.; Ungemach, O. Mixed observations on the assembly and disassembly of pyrazoline derivatives. *Chem. Ber.* **1933**, 66, 1198–1204. [CrossRef]
- Neumann, J.J.; Suri, M.; Glorius, F. Efficient Synthesis of Pyrazoles: Oxidative C–C/N–N Bond-Formation Cascade. Angew. Chem. Int. Ed. 2010, 49, 7790–7794. [CrossRef] [PubMed]
- 80. Rai, N.S.; Kalluraya, B. A Novel synthesis of nitrofuran containing 1,3,4,5-tetrasubstituted pyrazoles via 1, 3-dipolar addition reaction. *Indian J. Chem. Sect. B Org. Chem. Incl. Med. Chem.* 2007, 46, 375–378. [CrossRef]
- Chen, F.; Liu, F.M.; Shi, H.; Chen, S.L. A facile access to 1,3,4-trisubstituted pyrazoles *via* 1,3-dipolar cycloaddition of 3arylsydnones with α, β-unsaturated ketones. *Mon. Chem.* 2013, 144, 879–884. [CrossRef]
- 82. Delaunay, T.; Genix, P.; Es-Sayed, M.; Vors, J.-P.; Monteiro, N.; Balme, G. A Modular Sydnone Cycloaddition/Suzuki–Miyaura Cross-Coupling Strategy to Unsymmetrical 3,5-Bis(hetero)aromatic Pyrazoles. *Org. Lett.* **2010**, *12*, 3328–3331. [CrossRef]
- Kawase, M.; Koiwai, H.; Yamano, A.; Miyamae, H. Regioselective reaction of mesoionic 4-trifluoroacetyl-1, 3-oxazolium-5-olates and phenylhydrazine: Synthesis of trifluoromethyl substituted pyrazole and 1,2,4-triazine derivatives. *Tetrahedron Lett.* 1998, 39, 663–666. [CrossRef]
- 84. Xie, F.; Cheng, G.; Hu, Y. Three-component, one-pot reaction for the combinatorial synthesis of 1,3,4-substituted pyrazoles. *J. Comb. Chem.* **2006**, *8*, 286–288. [CrossRef] [PubMed]
- 85. Rykowski, A.; Branowska, D. Ring transformation of 3-halo-1,2,4-triazines with α-chlorocarbanions: A novel route to pyrazoles with sulfonyl, sulfonamido and sulfonyloxy groups. *Heterocycles* **1996**, *10*, 2095–2098. [CrossRef]
- 86. Simoni, D.; Rondanin, R.; Furnò, G.; Aiello, E.; Invidiata, F.P. Facile synthesis of pyrazoles and pyrroles *via* thermolysis of tetrazolo [1,5-*b*] pyridazines, tetrazolo [1,5-*a*]pyrimidines and tetrazolo[1,5-*a*]pyridines. *Tetrahedron Lett.* **2000**, *41*, 2699–2703. [CrossRef]
- 87. Liu, H.L.; Jiang, H.F.; Zhang, M.; Yao, W.J.; Zhu, Q.H.; Tang, Z. One-pot three-component synthesis of pyrazoles through a tandem coupling-cyclocondensation sequence. *Tetrahedron Lett.* **2008**, *49*, 3805–3809. [CrossRef]
- 88. Kiyani, H.; Samimi, H.; Ghorbani, F.; Esmaieli, S. One-pot, four-component synthesis of pyrano[2,3-*c*]pyrazoles catalyzed by sodium benzoate in aqueous medium. *Curr. Chem. Lett.* **2013**, *2*, 197–206. [CrossRef]
- 89. Ahmed, M.; Kobayashi, K.; Mori, A. One-pot construction of pyrazoles and isoxazoles with palladium-catalyzed four-component coupling. *Org. Lett.* 2005, *7*, 4487–4489. [CrossRef]
- 90. Shahbazi, S.; Ghasemzadeh, M.A.; Shakib, P.; Zolfaghari, M.R.; Bahmani, M. Synthesis and antimicrobial study of 1, 4dihydropyrano[2,3-c]pyrazole derivatives in the presence of amino-functionalized silica-coated cobalt oxide nanostructures as catalyst. *Polyhedron* **2019**, *170*, 172–179. [CrossRef]
- 91. Beyzaei, H.; Motraghi, Z.; Aryan, R.; Zahedi, M.M.; Samzadeh-Kermani, A. Green one-pot synthesis of novel polysubstituted pyrazole derivatives as potential antimicrobial agents. *Acta Chim. Slov.* **2017**, *64*, 911–918. [CrossRef]
- 92. Kangani, M.; Hazeri, N.; Mghsoodlou, M.T.; Habibi-khorasani, S.M.; Salahi, S. Green synthesis of 1,4-dihydropyrano [2,3c]pyrazole derivatives using maltose as biodegradable catalyst. *Res. Chem. Intermed.* **2015**, *41*, 2513–2519. [CrossRef]
- 93. Zolfigol, M.A.; Afsharnadery, F.; Baghery, S.; Salehzadeh, S.; Maleki, F. Catalytic applications of {[HMIM]C(NO₂)₃}: As a nano ionic liquid for the synthesis of pyrazole derivatives under green conditions and a mechanistic investigation with a new approach. *RSC Adv.* 2015, *5*, 75555–75568. [CrossRef]
- 94. Polshettiwar, V.; Varma, R.S. Nano-organocatalyst: Magnetically retrievable ferrite-anchored glutathione for microwave-assisted Paal–Knorr reaction, aza-Michael addition, and pyrazole synthesis. *Tetrahedron* **2010**, *66*, 1091–1097. [CrossRef]
- 95. Kumari, K.; Raghuvanshi, D.S.; Jouikov, V.; Singh, K.N. Sc(OTf)₃-catalyzed, solvent-free domino synthesis of functionalized pyrazoles under controlled microwave irradiation. *Tetrahedron Lett.* **2012**, *53*, 1130–1133. [CrossRef]
- 96. Srivastava, M.; Rai, P.; Singh, J.; Singh, J. An environmentally friendlier approach—Ionic liquid catalysed, water promoted and grinding induced synthesis of highly functionalised pyrazole derivatives. *RSC Adv.* **2013**, *3*, 16994–16998. [CrossRef]
- 97. Otto, H.H. Darstellung einiger 4H-Pyrano [2.3-c] pyrazolderivate. Arch. Pharm. 1974, 307, 444–447. [CrossRef] [PubMed]
- 98. Peng, Y.; Song, G.; Dou, R. Surface cleaning under combined microwave and ultrasound irradiation: Flash synthesis of 4*H*-pyrano [2,3-*c*] pyrazoles in aqueous media. *Green Chem.* **2006**, *8*, 573–575. [CrossRef]
- 99. Dyachenko, V.; Rusanov, E. Novel approaches to synthesis of 4-alkyl-6-amino-5-cyano-3-methyl (propylphenyl)-2H,4H-pyrano [2,3-c] pyrazoles. *Chem. Heterocycl. Compds.* **2004**, 40, 231–240. [CrossRef]

- Elagamey, A.G.A.; Sowellim, S.Z.A.; Khodeir, M.N. Reactions with heterocyclic amidines (V). Synthesis of some new imidazo [1,2-b]pyrazole, pyrazolo[5,1-c]-1,2,4-triazolo[5,1-c]-1,2,4-triazole derivatives. *Arch. Pharm. Res.* 1987, 10, 14–17. [CrossRef]
- Hafez, E.A.A.; Abdul Galil, F.M.; Sherif, S.M.; Elnagdi, M.H. Nitriles in heterocyclic synthesis. A novel synthesis of spiropyran4ylindolidene derivatives. J. Heterocycl. Chem. 1986, 23, 1375–1378. [CrossRef]
- 102. Mohamed, N.R.; Khaireldin, N.Y.; Fahmyb, A.; El-Sayeda, A. Facile synthesis of fused nitrogen containing heterocycles as anticancer agents. *Pharm. Chem.* **2010**, *2*, 400–417.
- 103. Aslam, N.; White, J.M.; Zafar, A.M.; Jabeen, M.; Ghafoor, A.; Sajid, N.; Noreen, S.; Khan, M.A. 4*H*-Pyrano[2,3-c]pyrazoles: A review. *Arkivoc* 2018, 6, 139–203. [CrossRef]
- 104. Enders, D.; Grossmann, A.; Gieraths, B.; Düzdemir, M.; Merkens, C. Organocatalytic One-Pot Asymmetric Synthesis of 4*H*, 5*H*-Pyrano[2, 3-*c*]pyrazoles. *Org. Lett.* **2012**, *14*, 4254–4257. [CrossRef] [PubMed]
- 105. Lu, Z.; Xiao, J.; Wang, D.; Li, Y. An Efficient One-Pot Five-Component Tandem Sequential Approach for the Synthesis of Pyranopyrazole Derivatives via Suzuki Coupling and Multicomponent Reaction. Asian J. Org. Chem. 2015, 4, 487–492. [CrossRef]
- 106. Safaei-Ghomi, J.; Ziarati, A.; Tamimi, M. A Novel Method for the One-pot Five-component Synthesis Highly Functionalized Pyranopyrazoles Catalyzed by CuI Nanoparticles. *Acta Chim. Slov.* **2013**, *60*, 403–410. [PubMed]
- 107. Yoo, J.; Thai, K.-M.; Kim, D.-K.; Lee, J.Y.; Park, H.-J. 3D-QSAR studies on sildenafil analogues, selective phosphodiesterase 5 inhibitors. *Bioorg. Med. Chem. Lett.* 2007, 17, 4271–4274. [CrossRef]
- Poulsen, S.-A.; Young, D.J.; Quinn, R.J. High-pressure synthesis of enantiomerically pure C-6 substituted pyrazolo[3,4d]pyrimidines. *Bioorg. Med. Chem. Lett.* 2001, 11, 191–193. [CrossRef]
- 109. Makino, K.; Kim, H.S.; Kurasawa, Y. Synthesis of pyrazoles. J. Heterocycl. Chem. 1998, 35, 489-497. [CrossRef]
- 110. Arava, V.R.; Gorentla, L.; Bandatmakuru, S.R.; Siripalli, U.B.R. New reagents from "*N*,*N*-Dimethylaminomethoxy methylenium methyl sulphate"-Synthesis of 3-Amino-4-cyano pyrazole. *Pharma Chem.* **2010**, *2*, 178–186.
- 111. Rashad, A.E.; Abdelmegid, M.; Shamroukh, A.H.; Abdelmegeid, F.M. The chemistry of pyrazolopyrimidines and their applications. *Org. Chem. Ind. J.* **2014**, *10*, 224–250.
- 112. Kim, D.C.; Lee, Y.R.; Yang, B.-S.; Shin, K.J.; Kim, D.J.; Chung, B.Y.; Yoo, K.H. Synthesis and biological evaluations of pyrazolo [3,4-d] pyrimidines as cyclin-dependent kinase 2 inhibitors. *Eur. J. Med. Chem.* **2003**, *38*, 525–532. [CrossRef]
- 113. Raffa, D.; Maggio, B.; Plescia, F.; Cascioferro, S.; Raimondi, M.V.; Plescia, S.; Cusimano, M.G. Pyrazolo[3, 4-d]pyrimidine Derivatives as COX-2 Selective Inhibitors: Synthesis and Molecular Modelling Studies. *Arch. Pharm. Int. J. Pharm. Med. Chem.* 2009, 342, 321–326. [CrossRef]
- 114. Ghorab, M.M.; Ragab, F.A.; Alqasoumi, S.I.; Alafeefy, A.M.; Aboulmagd, S.A. Synthesis of some new pyrazolo[3,4-*d*]pyrimidine derivatives of expected anticancer and radioprotective activity. *Eur. J. Med. Chem.* **2010**, *45*, 171–178. [CrossRef] [PubMed]
- 115. El-Enany, M.M.; Kamel, M.M.; Khalil, O.M.; El-Nassan, H.B. Synthesis and antitumor activity of novel 6-aryl and 6alkylpyrazolo[3,4-d]pyrimidin-4-one derivatives. *Eur. J. Med. Chem.* 2010, 45, 5286–5291. [CrossRef] [PubMed]
- 116. Kandeel, M.M.; Mohamed, L.W.; Abd El Hamid, M.K.; Negmeldin, A.T. Design, synthesis, and antitumor evaluation of novel pyrazolo[3,4-*d*]pyrimidine derivatives. *Sci. Pharm.* **2012**, *80*, 531–546. [CrossRef] [PubMed]
- 117. Quintela, J.M.; Peinador, C.; Moreira, M.J.; Alfonso, A.; Botana, L.M.; Riguera, R. Pyrazolopyrimidines: Synthesis, effect on histamine release from rat peritoneal mast cells and cytotoxic activity. *Eur. J. Med. Chem.* **2001**, *36*, 321–332. [CrossRef]
- 118. Hassan, S.M.; Emam, H.A.; Abdelall, M.M. Heteroaromatization with ketene dithioacetals: Part I. Synthesis of some novel 5-amino-1-(1,3,4-thiadiazol-2-yl) and 1-(1,3,4-thiadiazin-2-yl)pyrazole-4-carbonitriles. J. Chem. Res. 2000, 2000, 544–545. [CrossRef]
- 119. Schenone, S.; Bruno, O.; Bondavalli, F.; Ranise, A.; Mosti, L.; Menozzi, G.; Fossa, P.; Donnini, S.; Santoro, A.; Ziche, M. Antiproliferative activity of new 1-aryl-4-amino-1*H*-pyrazolo[3,4-*d*]pyrimidine derivatives toward the human epidermoid carcinoma A431 cell line. *Eur. J. Med. Chem.* **2004**, *39*, 939–946. [CrossRef]
- 120. Ibrahim, D.A.; El-Metwally, A.M.; Al-Arab, E.E. Structure-based design of a new class of highly selective pyrazolo [3,4d]pyrimidines based inhibitors of cyclin dependent kinases. *Arkivoc* **2009**, *7*, 12–25. [CrossRef]
- Meiners, B.; Salama, A. Enhancement of benzodiazepine and GABA binding by the novel anxiolytic, tracazolate. *Eur. J. Pharmacol.* 1982, 78, 315–322. [CrossRef]
- 122. Marcade, M.; Bourdin, J.; Loiseau, N.; Peillon, H.; Rayer, A.; Drouin, D.; Schweighoffer, F.; Désiré, L. Etazolate, a neuroprotective drug linking GABAA receptor pharmacology to amyloid precursor protein processing. *J. Neurochem.* 2008, 106, 392–404. [CrossRef]
- 123. Höhn, H.; Polacek, I.; Schulze, E. Potential antidiabetic agents. Pyrazolo[3,4-b]pyridines. J. Med. Chem. 1973, 16, 1340–1346. [CrossRef] [PubMed]
- 124. Jiang, B.; Ye, Q.; Fan, W.; Wang, S.L.; Tu, S.J.; Li, G. Four-component strategy for selective synthesis of azepino[5,4,3-*cd*]indoles and pyrazolo[3, 4-*b*]pyridines. *Chem. Commun.* **2014**, *50*, 6108–6111. [CrossRef] [PubMed]
- 125. Hill, M.D. A multicomponent approach to highly substituted 1*H*-pyrazolo[3,4-*b*]pyridines. *Synthesis* **2016**, *48*, 2201–2204. [CrossRef]
- 126. Lee, S.; Park, S.B. An efficient one-step synthesis of heterobiaryl pyrazolo[3, 4-*b*]pyridines via indole ring opening. *Org. Lett.* 2009, *11*, 5214–5217. [CrossRef]
- 127. Charris-Molina, A.; Castillo, J.-C.; Macías, M.; Portilla, J. One-Step synthesis of fully functionalized pyrazolo[3,4-b]pyridines via isobenzofuranone ring opening. J. Org. Chem. 2017, 82, 12674–12681. [CrossRef]

- 128. Miliutina, M.; Janke, J.; Hassan, S.; Zaib, S.; Iqbal, J.; Lecka, J.; Sévigny, J.; Villinger, A.; Friedrich, A.; Lochbrunner, S. A domino reaction of 3-chlorochromones with aminoheterocycles. Synthesis of pyrazolopyridines and benzofuropyridines and their optical and ecto-5-nucleotidase inhibitory effects. *Org. Biomol. Chem.* **2018**, *16*, 717–732. [CrossRef]
- Brullo, C.; Spisani, S.; Selvatici, R.; Bruno, O. N-Aryl-2-phenyl-2,3-dihydro-imidazo[1,2-b]pyrazole-1-carboxamides 7-substituted strongly inhibiting both fMLP-OMe-and IL-8-induced human neutrophil chemotaxis. *Eur. J. Med. Chem.* 2012, 47, 573–579. [CrossRef]
- 130. Seneci, P.; Nicola, M.; Inglesi, M.; Vanotti, E.; Resnati, G. Synthesis of mono-and disubstituted 1*H*-imidazo[1,2-*b*]pyrazoles. *Synth. Commun.* **1999**, 29, 311–341. [CrossRef]
- Ohki, H.; Kawabata, K.; Inamoto, Y.; Okuda, S.; Kamimura, T.; Sakane, K. Studies on 3'-quaternary ammonium cephalosporins— III. Synthesis and antibacterial activity of 3-(3-aminopyrazolium)cephalosporins. *Bioorg. Med. Chem.* 1997, 5, 557–567. [CrossRef]
- 132. Abdelhamid, A.O.; Abdelall, E.K.; Zaki, Y.H. Reactions with hydrazonoyl halides 62: Synthesis and antimicrobial evaluation of some new imidazo[1,2-*a*]pyrimidine, imidazo[1, 2-*a*]pyridine, imdazo[1, 2-*b*]pyrazole, and quinoxaline derivatives. *J. Heterocycl. Chem.* **2010**, *47*, 477–482. [CrossRef]
- Langer, P.; Wuckelt, J.; Döring, M.; Schreiner, P.R.; Görls, H. Regioselective Anionic [3+ 2] Cyclizations of Isoxazole, Pyrazole and 1, 2, 4-Triazole Dinucleophiles – Efficient Synthesis of 2, 4-Dihydroimidazo [4, 5-b]quinoxalines, 3H-Imidazo [1, 2-b] pyrazoles and 5H-Imidazo [2, 1-c][1,2,4] triazoles. *Eur. J. Med. Chem.* 2001, 2257–2263. [CrossRef]
- 134. Elgemeie, G.E.H.; Riad, B.Y.; Nawwar, G.A.; Elgamal, S. Nitriles in heterocyclic synthesis: Synthesis of new pyrazolo [1,5*a*] pyrimidines, pyrano [2,3-*c*] pyrazoles and pyrano[3, 4-*c*]pyrazoles. *Arch. Pharm.* **1987**, *320*, 223–228. [CrossRef]
- 135. Rahmati, A.; Kouzehrash, M.A. Synthesis of *N*-alkyl-2-aryl-5*H*-imidazo[1,2-*b*]pyrazol-3-amines by a three-component condensation reaction. *Synthesis* **2011**, 2011, 2913–2920. [CrossRef]
- 136. Brown, K.J.; Meth-Cohn, O. A new approach to the synthesis of 2-substituted benzothiophens and their hetero-analogues. *Tetrahedron Lett.* **1974**, *15*, 4069–4072. [CrossRef]
- Patil, S.P.; Kanawade, S.B.; Bhavsar, D.C.; Nikam, P.S.; Gangurde, S.A.; Toche, R.B. Syntheses of New Unsymmetrical 2, 5Disubstituted-1,3,4-oxadiazoles and 1,2,4-Triazolo [3, 4-b]-1,3,4-thiadiazoles Bearing Thieno[2,3-c]pyrazolo Moiety. J. Heterocycl. Chem. 2014, 51, 368–373. [CrossRef]
- 138. Shindy, H.; El-Maghraby, M.; Eissa, F. Novel Cyanine Dyes: Synthesis, Characterization and Photosensitization-Structure Correlation. *J. Chin. Chem. Soc.* 2002, *49*, 1061–1068. [CrossRef]
- 139. Rizk, H. Simple and convenient procedures for the synthesis of novel heterocyclic compounds containing 1-phenyl-3pyridylpyrazole moiety. *Bulg. Chem. Commun.* **2009**, *41*, 241–247.
- 140. Toto, P.; Chenault, J.; El Hakmaoui, A.; Akssira, M.; Guillaumet, G. Synthesis of 3-Substituted-1-methyl-1*H*-thieno [2, 3-*c*]pyrazoles. *Synth. Commun.* **2008**, *38*, 674–683. [CrossRef]
- 141. Eller, G.A.; Vilkauskaitė, G.; Arbačiauskienė, E.; Šačkus, A.; Holzer, W. Sonogashira Coupling Offers a New Synthetic Route to Thieno [2, 3-c] pyrazoles. *Synth. Commun.* **2011**, *41*, 541–547. [CrossRef]
- 142. Sabaa, M.W.; Rabie, S.T.; Mohamed, R.R. Novel antimicrobial and antitumor organic thermal stabilizers for rigid Poly (vinyl chloride). *J. Therm. Anal. Calorim.* **2012**, *109*, 1503–1513. [CrossRef]
- 143. Rabie, S.; Abdelhalim, M.; Mohamed, N. Synthesis of some novel pyrazole derivatives as potent antimicrobial agents. *Org. Chem. J.* **2013**, *9*, 414–424.
- 144. Elgemeie, G.H.; Zaghary, W.A.; Nasr, T.M.; Amin, K.M. First synthesis of thienopyrazole thioglycosides. J. Carbohyd. Chem. 2008, 27, 345–356. [CrossRef]
- 145. El-Saraf, G.A.; El-Sayed, A.M.; El-Saghier, A.M. One-pot PTC synthesis of polyfused pyrazoles. *Heteroat. Chem. An. Int. J. Main Group Elem.* 2003, 14, 211–217.
- 146. Olyaei, A.; Sadeghpour, M. Recent developments in the synthesis and applications of furopyrazoles. *New J. Chem.* 2020, 44, 14791–14813. [CrossRef]
- 147. Aziz, S.; Abd-Allah, S.; Ibrahim, N. Reactions with nitriles: A novel synthesis of furo[2,3-*c*]pyrazoles and pyrano[2,3-*c*]pyrazoles. *Heterocycles* **1984**, *22*, 2523–2527. [CrossRef]
- 148. El-Shafei, A.; Abdel-Ghany, H.; Sultan, A.; El-Saghier, A. Synthesis of thieno(2,3-*b*)thiophenes and related structures. *Phosph. Sulfur Silicon Relat. Elem.* **1992**, 73, 15–25. [CrossRef]
- Zhang, Z.; Han, J.; Zhu, S. Facile synthesis of novel CF3-substituted ring-fused furo[2,3-*c*]pyrazoles through Rh₂(OAc)₄ catalyzed [3+2]cycloaddition of 4-diazo-1-phenyl-3-(trifluoromethyl)-1H-pyrazol-5(4H)-one with aromatic alkynes. *Tetrahedron* 2011, 67, 8496–8501. [CrossRef]
- 150. Milišiūnaitė, V.; Paulavičiūtė, R.; Arbačiauskienė, E.; Martynaitis, V.; Holzer, W.; Šačkus, A. Synthesis of 2H-furo[2,3-c]pyrazole ring systems through silver(I) ion-mediated ring-closure reaction. *Beilst. J. Org. Chem.* **2019**, *15*, 679–684. [CrossRef]
- 151. Kale, A.; Medishetti, N.; Atmakur, K. Synthesis of Dihydrospiro Furo[2,3-*c*]pyrazoles Promoted by Hypervalent Iodine in Water. *Synlett* **2018**, *29*, 1037–1042.
- 152. Yazdani-Elah-Abadi, A.; Morekian, R.; Simin, N.; Lashkari, M. Microwave Domino Diastereoselective Synthesis of Novel trans-4,5-Dihydro-1H-Furo[2, 3-c]Pyrazoles Using Pyridinium Salts in an Aqueous Medium. J. Chem. Res. 2018, 42, 219–223. [CrossRef]
- 153. Shindy, H. Synthesis, absorption characteristics and solvatochromism of some novel heterocyclic cyanine dyes. *Coloration Technol.* **2007**, *123*, 298–305. [CrossRef]

- 154. Wu, P.; Nielsen, T.E.; Clausen, M.H. Small-molecule kinase inhibitors: An analysis of FDA-approved drugs. *Drug Discov. Today* **2016**, *21*, 5–10. [CrossRef] [PubMed]
- 155. Mundla, S.R. A Pyridin Quinolin Substituted Pyrrolo[1,2-b]Pyrazole Monohydrate as TGF-β Inhibitor. Patent WO 2007/018818 A1, 15 February 2007.
- 156. Shaw, A.T.; Felip, E.; Bauer, T.M.; Besse, B.; Navarro, A.; Postel-Vinay, S.; Gainor, J.F.; Johnson, M.; Dietrich, J.; James, L.P.; et al. Lorlatinib in non-small-cell lung cancer with ALK or ROS1 rearrangement: An international, multicentre, open-label, single-arm first-in-man phase 1 trial. *Lancet Oncol.* 2017, 18, 1590–1599. [CrossRef]
- 157. Al-Saadi, M.S. Synthesis and In Vitro antitumor activity of some fused pyrazole and pyrazoline ring systems. *Saudi Pharm. J.* **2008**, *16*, 135–145.
- 158. Lv, P.C.; Li, H.Q.; Sun, J.; Zhou, Y.; Zhu, H.L. Synthesis and biological evaluation of pyrazole derivatives containing thiourea skeleton as anticancer agents. *Bioorg. Med. Chem.* 2010, *18*, 4606–4614. [CrossRef] [PubMed]
- 159. Havrylyuk, D.; Zimenkovsky, B.; Vasylenko, O.; Zaprutko, L.; Gzella, A.; Lesyk, R. Synthesis of novel thiazolone-based compounds containing pyrazoline moiety and evaluation of their anticancer activity. *Eur. J. Med. Chem.* **2009**, 44, 1396–1404. [CrossRef]
- Zheng, L.W.; Wu, L.L.; Zhao, B.X.; Dong, W.L.; Miao, J.Y. Synthesis of novel substituted pyrazole-5-carbohydrazide hydrazone derivatives and discovery of a potent apoptosis inducer in A549 lung cancer cells. *Bioorg. Med. Chem.* 2009, 17, 1957–1962. [CrossRef]
- 161. Kamal, A.; Shaik, A.B.; Jain, N.; Kishor, C.; Nagabhushana, A.; Supriya, B.; Bharath Kumar, G.; Chourasiya, S.S.; Suresh, Y.; Mishra, R.K.; et al. Design and synthesis of pyrazole-oxindole conjugates targeting tubulin polymerization as new anticancer agents. *Eur. J. Med. Chem.* 2015, *92*, 501–513. [CrossRef] [PubMed]
- 162. McElroy, W.T.; Tan, Z.; Ho, G.; Paliwal, S.; Li, G.; Seganish, W.M.; Tulshian, D.; Tata, J.; Fischmann, T.O.; Sondey, C.; et al. Potent and Selective Amidopyrazole Inhibitors of IRAK4 That Are Efficacious in a Rodent Model of Inflammation. ACS Med. J. Chem. Lett. 2015, 6, 677–682. [CrossRef]
- 163. Lim, J.; Altman, M.D.; Baker, J.; Brubaker, J.D.; Chen, H.; Chen, Y.; Fischmann, T.; Gibeau, C.; Kleinschek, M.A.; Leccese, E. Discovery of 5-amino-*N*-(1*H*-pyrazol-4-yl) pyrazolo[1,5-*a*]pyrimidine-3-carboxamide inhibitors of IRAK4. ACS Med. Chem. Lett. 2015, 6, 683–688. [CrossRef] [PubMed]
- 164. Palaska, E.; Aydin, F.; Ucar, G.; Erol, D. Synthesis and Monoamine Oxidase Inhibitory Activities of 1-Thiocarbamoyl-3, 5-diphenyl-4,5-dihydro-1*H*-pyrazole Derivatives. *Arch. Pharm. Int. J. Pharm. Med. Chem.* **2008**, *341*, 209–215. [CrossRef]
- 165. Mamolo, M.G.; Zampieri, D.; Falagiani, V.; Luciano Vio, L.; Banfi, E. Synthesis and antimycobacterial activity of 5-aryl-1isonicotinoyl-3-(pyridin-2-yl)-4,5-dihydro-1*H*-pyrazole derivatives. *Farmaco* 2001, *56*, 593–599.166. [CrossRef]
- Özdemir, A.; Turan-Zitouni, G.; Kaplancıklı, Z.A.; Revial, G.; Güven, K. Synthesis and antimicrobial activity of 1-(4-aryl-2-thiazolyl)-3-(2-thienyl)-5-aryl-2-pyrazoline derivatives. *Eur. J. Med. Chem.* 2007, 42, 403–409. [CrossRef]
- Zampieri, D.; Mamolo, M.G.; Laurini, E.; Scialino, G.; Banfi, E.; Vio, L. Antifungal and antimycobacterial activity of 1-(3, 5-diaryl-4, 5-dihydro-1*H*-pyrazol-4-yl)-1*H*-imidazole derivatives. *Bioorg. Med. Chem.* 2008, 16, 4516–4522. [CrossRef]
- 168. Akbas, E.; Berber, I.; Sener, A.; Hasanov, B. Synthesis and antibacterial activity of 4-benzoyl-1-methyl-5-phenyl-1*H*-pyrazole-3-carboxylic acid and derivatives. *Farmaco* 2005, *60*, 23–26. [CrossRef]
- Rahimizadeh, M.; Pordel, M.; Bakavoli, M.; Rezaeian, S.; Sadeghian, A. Synthesis and antibacterial activity of some new derivatives of pyrazole. *World J. Microbiol. Biotech.* 2010, 26, 317–321. [CrossRef]
- 170. Chandrakantha, B.; Isloor, A.M.; Shetty, P.; Isloor, S.; Malladi, S.; Fun, H.K. Synthesis, characterization and antimicrobial activity of novel ethyl 1-(*N*-substituted)-5-phenyl-1*H*-pyrazole-4-carboxylate derivatives. *Med. Chem. Res.* **2012**, *21*, 2702–2708. [CrossRef]
- 171. Sharma, P.K.; Kumar, S.; Kumar, P.; Kaushik, P.; Kaushik, D.; Dhingra, Y.; Aneja, K.R. Synthesis and biological evaluation of some pyrazolylpyrazolines as anti-inflammatory–antimicrobial agents. *Eur. J. Med. Chem.* **2010**, *45*, 2650–2655. [CrossRef]
- 172. Kendre, B.V.; Landge, M.G.; Bhusare, S.R. Synthesis and biological evaluation of some novel pyrazole, isoxazole, benzoxazepine, benzothiazepine and benzodiazepine derivatives bearing an aryl sulfonate moiety as antimicrobial and anti-inflammatory agents. *Arabian J. Chem.* **2019**, *12*, 2091–2097. [CrossRef]
- 173. B'Bhatt, H.; Sharma, S. Synthesis and antimicrobial activity of pyrazole nucleus containing 2-thioxothiazolidin-4-one derivatives. *Arabian J. Chem.* **2017**, *10*, S1590–S1596. [CrossRef]
- 174. Alnufaie, R.; Alsup, N.; KC, H.R.; Newman, M.; Whitt, J.; Chambers, S.A.; Gilmore, D.; Alam, M.A. Design and synthesis of 4-[4-formyl-3-(2-naphthyl)pyrazol-1-yl]benzoic acid derivatives as potent growth inhibitors of drug-resistant. *Staphylococcus Aureus. J. Antibiot.* 2020, 73, 818–827. [CrossRef]
- 175. Alnufaie, R.; KC, H.R.; Alsup, N.; Whitt, J.; Chambers, S.A.; Gilmore, D.; Alam, M.A. Synthesis and Antimicrobial Studies of Coumarin-Substituted Pyrazole Derivatives as Potent Anti-Staphylococcus aureus Agents. *Molecules* 2020, 25, 2758. [CrossRef]
- 176. Bondock, S.; Fadaly, W.; Metwally, M.A. Synthesis and antimicrobial activity of some new thiazole, thiophene and pyrazole derivatives containing benzothiazole moiety. *Eur. J. Med. Chem.* **2010**, *45*, 3692–3701. [CrossRef]
- 177. Kendre, B.V.; Landge, M.G.; Jadhav, W.N.; Bhusare, S.R. Synthesis and bioactivities of some new 1*H*-pyrazole derivatives containing an aryl sulfonate moiety. *Chin. Chem. Lett.* **2013**, *24*, 325–328. [CrossRef]
- Tewari, A.K.; Singh, V.P.; Yadav, P.; Gupta, G.; Singh, A.; Goel, R.K.; Shinde, P.; Mohan, C.G. Synthesis, biological evaluation and molecular modeling study of pyrazole derivatives as selective COX-2 inhibitors and anti-inflammatory agents. *Bioorg. Chem.* 2014, 56, 8–15. [CrossRef]

- 179. Malladi, S.; Isloor, A.M.; Shetty, P.; Fun, H.K.; Telkar, S.; Mahmood, R.; Isloor, N. Synthesis and anti-inflammatory evaluation of some new 3,6-disubstituted-1,2,4-triazolo-[3,4-b]-1,3,4-thiadiazoles bearing pyrazole moiety. *Med. Chem. Res.* 2012, 21, 3272–3280. [CrossRef]
- El-Sayed, M.A.A.; Abdel-Aziz, N.I.; Abdel-Aziz, A.A.M.; El-Azab, A.S.; Asiri, Y.A.; ElTahir, K.E.H. Design, synthesis, and biological evaluation of substituted hydrazone and pyrazole derivatives as selective COX-2 inhibitors: Molecular docking study. *Bioorg. Med. Chem.* 2011, 19, 3416–3424. [CrossRef]
- 181. El-Sabbagh, O.I.; Baraka, M.M.; Ibrahim, S.M.; Pannecouque, C.; Andrei, G.; Snoeck, R.; Balzarini, J.; Rashad, A.A. Synthesis and antiviral activity of new pyrazole and thiazole derivatives. *Eur. J. Med. Chem.* **2009**, *44*, 3746–3753. [CrossRef] [PubMed]
- Rashad, A.E.; Hegab, M.I.; Abdel-Megeid, R.E.; Micky, J.A.; Abdel-Megeid, F.M. Synthesis and antiviral evaluation of some new pyrazole and fused pyrazolopyrimidine derivatives. *Bioorg. Med. Chem.* 2008, 16, 7102–7106. [CrossRef]
- Chimenti, F.; Fioravanti, R.; Bolasco, A.; Manna, F.; Chimenti, P.; Secci, D.; Befani, O.; Turini, P.; Ortuso, F.; Alcaro, S. Monoamine oxidase isoform-dependent tautomeric influence in the recognition of 3,5-diaryl pyrazole inhibitors. *J. Med. Chem.* 2007, 50, 425–428. [CrossRef]
- 184. Kuduk, S.D.; Di Marco, C.N.; Cofre, V.; Pitts, D.R.; Ray, W.J.; Ma, L.; Wittmann, M.; Veng, L.; Seager, M.A.; Koeplinger, K. N-heterocyclic derived M1 positive allosteric modulators. *Bioorg. Med. Chem. Lett.* 2010, 20, 1334–1337. [CrossRef]
- 185. Malamas, M.S.; Erdei, J.; Gunawan, I.; Barnes, K.; Hui, Y.; Johnson, M.; Robichaud, A.; Zhou, P.; Yan, Y.; Solvibile, W. New pyrazolyl and thienyl aminohydantoins as potent BACE1 inhibitors: Exploring the S2'region. *Bioorg. Med. Chem. Lett.* 2011, 21, 5164–5170. [CrossRef]
- 186. Zou, Y.; Xu, L.; Chen, W.; Zhu, Y.; Chen, T.; Fu, Y.; Li, L.; Ma, L.; Xiong, B.; Wang, X. Discovery of pyrazole as C-terminus of selective BACE1 inhibitors. *Eur. J. Med. Chem.* 2013, *68*, 270–283. [CrossRef] [PubMed]
- 187. Han, Y.T.; Kim, K.; Choi, G.-I.; An, H.; Son, D.; Kim, H.; Ha, H.-J.; Son, J.-H.; Chung, S.-J.; Park, H.-J. Pyrazole-5-carboxamides, novel inhibitors of receptor for advanced glycation end products (RAGE). *Eur. J. Med. Chem.* 2014, 79, 128–142. [CrossRef] [PubMed]
- 188. Silva, D.; Chioua, M.; Samadi, A.; Carreiras, M.C.; Jimeno, M.-L.; Mendes, E.; de Los Ríos, C.; Romero, A.; Villarroya, M.; López, M.G. Synthesis and pharmacological assessment of diversely substituted pyrazolo[3,4-b]quinoline, and benzo[b]pyrazolo [4, 3-g][1, 8]naphthyridine derivatives. *Eur. J. Med. Chem.* 2011, 46, 4676–4681. [CrossRef]
- 189. Khoobi, M.; Ghanoni, F.; Nadri, H.; Moradi, A.; Hamedani, M.P.; Moghadam, F.H.; Emami, S.; Vosooghi, M.; Zadmard, R.; Foroumadi, A. New tetracyclic tacrine analogs containing pyrano[2,3-c]pyrazole: Efficient synthesis, biological assessment and docking simulation study. *Eur. J. Med. Chem.* 2015, *89*, 296–303. [CrossRef]
- Zanaletti, R.; Bettinetti, L.; Castaldo, C.; Ceccarelli, I.; Cocconcelli, G.; Comery, T.A.; Dunlop, J.; Genesio, E.; Ghiron, C.; Haydar, S.N. *N*-[5-(5-Fluoropyridin-3-yl)-1*H*-pyrazol-3-yl]-4-piperidin-1-ylbutyramide (SEN78702, WYE-308775): A Medicinal Chemistry Effort toward an α-7 Nicotinic Acetylcholine Receptor Agonist Preclinical Candidate. *J. Med. Chem.* 2012, 55, 10277–10281. [CrossRef] [PubMed]
- 191. Nencini, A.; Castaldo, C.; Comery, T.A.; Dunlop, J.; Genesio, E.; Ghiron, C.; Haydar, S.; Maccari, L.; Micco, I.; Turlizzi, E. Design and synthesis of a hybrid series of potent and selective agonists of α-7 nicotinic acetylcholine receptor. *Eur. J. Med. Chem.* 2014, 78, 401–418. [CrossRef] [PubMed]
- 192. Ernst, G.; Frietze, W.; Simpson, T. Novel Pyrazole Derivatives and Their Use as Modulators of Nicotinic Acetylcholine Receptors. Patent WO-2006068591, 29 June 2006.
- 193. Thuring, J.W.J.F.; Macdonald, G.J.; Zhuang, W. Trisubstituted Pyrazoles as Acetylcholine Receptor Modulators. Patent US8779158B2, 15 July 2014.
- 194. Silver, K.S.; Soderlund, D.M. Action of pyrazoline type insecticides at neuronal target side. *Pestic. Biochem. Physiol.* **2005**, *81*, 136–143. [CrossRef]
- 195. Kudo, N.; Furuta, S. Synthesis and herbicidal activity of 1, 5-diaryl pyrazole derivatives. *Chem. Pharm. Bull.* **1999**, 47, 857–868. [CrossRef]
- 196. Singh, A.; Rana, A.C. Synthesis and anticonvulsant activity of 1-[(4,5-dihydro-5-phenyl-3-(phenylamino)pyrazol-1-yl)]ethanone derivatives. J. Chem. Pharm. Res. 2010, 2, 505–511.
- 197. Abdel-Aziz, M.; Abuo-Rahman, G.E.A.; Hassan, A.A. Synthesis of novel pyrazole derivatives and evaluation of their antidepressant and anticonvulsant activities. *Eur. J. Med. Chem.* **2009**, *44*, 3480. [CrossRef]
- 198. Turan, Z.G.; Chevallet, P.; Kilic, T.S.; Erolic, K. Synthesis of some thiazolyl-pyrazoline derivatives and preliminary investigation of their hypotensive activity. *Eur. J. Med. Chem.* **2000**, *35*, 635–641. [CrossRef]
- 199. Charles, E.M.; Catherine, B.; Romuald, C.; Simon, G.; Michael, H.; Manos, P.; Isabelle, T.; David, A.P.; Faye, J.Q.; Matthew, D.S.; et al. Pyrazole NNRTIS 4: Selection of UK-453,061 (lersivirine) as a development candidate. *Bioorg. Med. Chem. Lett.* 2009, 19, 5857.
- Hernández-Vázquez, E.; Aguayo-Ortiz, R.; Ramírez-Espinosa, J.J.; Estrada-Soto, S.; Hernández-Luis, F. Synthesis, hypoglycemic activity and molecular modeling studies of pyrazole-3-carbohydrazides designed by a CoMFA model. *Eur. J. Med. Chem.* 2013, 69, 10–21. [CrossRef]

- 201. Vagish, C.B.; Kumar, A.D.; Kumara, K.; Vivek, H.K.; Renuka, N.; Lokanath, N.K.; Kumar, K.A. Environmentally benign synthesis of substituted pyrazoles as potent antioxidant agents, characterization and docking studies. *J. Iran. Chem. Soc.* 2021, 18, 479–493. [CrossRef]
- 202. Mantzanidou, M.; Pontiki, E.; Hadjipavlou-Litina, D. Pyrazoles and Pyrazolines as Anti-Inflammatory Agents. *Molecules* **2021**, 26, 3439. [CrossRef]