OPEN ACCESS International Journal of Molecular Sciences ISSN 1422-0067 www.mdpi.com/journal/ijms

Article

A Novel and Expedient Approach to New Thiazoles, Thiazolo[3,2-*a*]pyridines, Dihydrothiophenes, and Hydrazones Incorporating Thieno[2,3-*b*]thiophene Moiety

Yahia Nasser Mabkhot ^{1,*}, Assem Barakat ^{1,*}, Abdullah Mohammad Al-Majid ¹, Abdullah Saleh Alamary ¹ and Taleb T. Al-Nahary ²

- ¹ Department of Chemistry, Faculty of Science, King Saud University, P.O. Box 2455, Riyadh 11451, Saudi Arabia; E-Mails: amajid@ksu.edu.sa (A.M.A.-M.); alamary1401@yahoo.com (A.S.A.)
- ² Department of Chemistry, Faculty of Applied Science, Thamar University, P.O. Box 87246, Yemen; E-Mail: alnaharyt@yahoo.com
- * Authors to whom correspondence should be addressed; E-Mails: yahia@ksu.edu.sa (Y.N.M.); ambarakat@ksu.edu.sa (A.B.); Tel.: +96614675884 (A.B.); Fax: +96614675992 (A.B.; Y.N.M.).

Received: 1 March 2012; in revised form: 31 March 2012 / Accepted: 12 April 2012 / Published: 23 April 2012

Abstract: This paper reports details about the synthesis of a series of novel functionalized symmetrical bis-heterocyclic compounds containing a thieno[2,3-*b*]thiophene motif. Bis-thiazole derivatives **2**, **3a-c** and thiazolo[3,2-*a*]pyridine derivatives **4a-c** are achieved. The hitherto unknown dihydrothiophene derivatives **6a-d** *via* bis-pyridimium salt **5** are obtained. Additionally, the novel hydrazonothieno[2,3-*b*]thiophene derivatives **10a-c** are obtained *via bis*-tosylacetylthieno[2,3-*b*]thiophene derivative **9**. All compounds are characterized by ¹H-, ¹³C-NMR, GCMS, IR, and UV-vis spectrometry. These compounds represent a new class of sulfur and nitrogen containing heterocycles that should also be of interest as new materials.

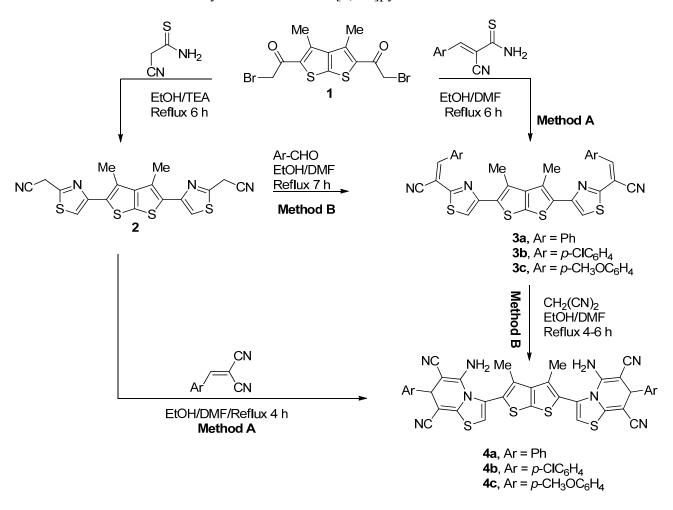
Keywords: thiazolo[3,2-*a*]pyridine; dihydrothiphene; thieno[2,3-*b*]thiophene; symmetrical bis-heterocycle

1. Introduction

Thienothiophene derivatives have been developed for different purposes in the pharmaceutical field and have been tested as potential antitumor, antiviral, antibiotic, and antiglaucoma drugs, or as inhibitors of platelet aggregation [1–5]. We have been interested for some time in the chemical and biological properties of thienothiophene derivatives [6–12]. On the other hand thiophene derivatives represent a class of important and well-studied heterocycles [13,14]. Thiazoles and their derivatives have attracted continuing interest over the years because of their diverse biological activities [15,16]. They have found application in drug development for the treatment of allergies [15], hypertension, inflammation, schizophrenia, bacterial and HIV infections [17–21]. On the other hand substituted thiazolo pyridines represent an important class of annulated heterocycles with diverse types of pharmaceutical [22] and pesticide activity [23–28]. We have found that the *bis*-2-bromoacetylthieno[2,3*b*]thiophene derivative **1**, is a versatile, readily accessible building block for the synthesis of several new heterocyclic compounds of biological potency.

2. Results and Discussion

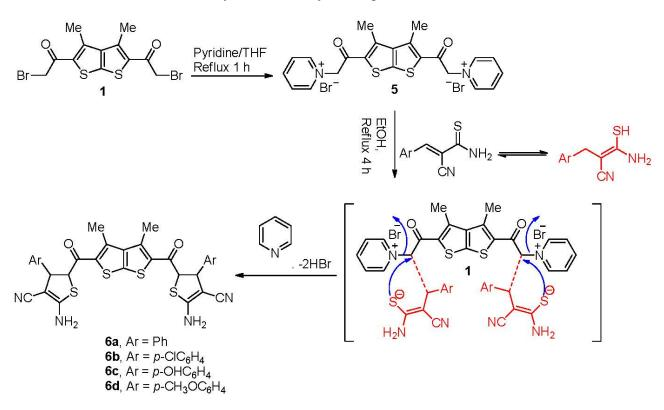
Refluxing of equimolar amounts of the bis-2-bromoacetylthieno[2,3-b]thiophene derivative 1 and cvanothioacetamide in ethanol and in the presence of a catalytic amount of TEA, afforded the corresponding bis-thiazole derivative 2. The structure of the isolated cycloadduct was identified as 2,2'-(4,4'-(3,4'-dimethylthieno[2,3-b]thiophene-2,5-diyl)bis(thiazole-4,2-diyl))diacetonitrile (2) on the basis of its elemental analyses and spectral data. The IR spectrum of the reaction product exhibited absorption bands at 2259 cm⁻¹ due to the nitrile group. The ¹H-NMR spectrum of compound 2 revealed three singlets at δ 2.21, 3.79 and 7.80 due to methyl, methelene and CH thiazol protons, respectively. The reactivity of compound 2 towards some heterocyclic aldehydes was also investigated. Thus, the treatment of compound 2 with aldehyde derivatives in ethanol and in the presence of a catalytic amount of TEA afforded *bis*-thiazole derivatives **3a-c**. The ¹H-NMR spectrum of **3a** showed three singlets at δ 2.28, 8.50 and 8.84 due to CH₃, CH and CH thiazol protons respectively, in addition to an aromatic multiplet in the region 6.99-7.40. Compounds 3a-c were alternatively obtained by the reaction of the treatment of *bis*-2-bromoacetylthieno[2,3-b]thiophene derivative 1 with 2-cyano-2-arylmethylene-thioacetamide derivatives in ethanol/DMF (Scheme 1). Treatment of the bis-thiazole derivatives **3a-c** with malononitrile afforded the corresponding thiazolo pyridine derivatives 4a-c (Scheme 1). Compounds 4a-c were alternatively obtained by reaction of the treatment of bis-thiazole derivative 2 with 2-cyano-2-arylmethylenethioacetamide derivatives in ethanol/DMF (Scheme 1). On the other hand, compounds 4a-c underwent a thermal intramolecular cyclization reaction via an initial Michael type adduct. The IR spectrum of compound 4b, taken as a typical example of the prepared series, revealed absorption bands at 2241, 2193, and 3383–3320 cm⁻¹ corresponding to two nitrile and amino functions, respectively. Its ¹H-NMR spectrum showed signals at δ 2.31, 4.57, 4.72, and 9.23, due to CH₃, CH₂, NH₂ and CH thiazol protons respectively, in addition to an aromatic multiplet in the region 6.99–7.40. An aromatic multiplet in the region δ 7.49–7.60 was also found. Its mass spectrum revealed a molecular ion peak at m/z 789.



Scheme 1. Synthesis of thiazolo[3,2-*a*]pyridine derivatives 4a-c.

Our study was extended to include the synthesis of new bis-dihydrothiophene derivatives **6a-d**. Thus, the *bis*-2-bromoacetylthieno[2,3-*b*]thiophene **1** was refluxed in a mixture of absolute ethanol, pyridine and THF for 1 h to give a single product of *bis*-pyridimium salt **5** as examined by TLC. Elemental analyses and mass spectrum analysis of the isolated product were completely in agreement with the molecular formula $C_{22}H_{20}Br_2N_2O_2S_2$. The structure of the product is assumed to be **5** according to the rationale outlined in Scheme 2 in 95% yield. The compound reacts with (*E*)-3-amino-2-benzyl-3-mercaptoacrylonitrile which is in resonating structure with (*E*)-2-cyano-3-phenylprop-2-enethioamide in refluxing ethanol which undergoes intramolecular cyclization to give compound **6a** in 86% yield. The ¹H-NMR of compound **6a** was free of pyridine protons and exhibited two characteristic doublet signal at 4.40, 4.70 pmm integrated for 2H (for the C–H proton of the dihydrothiophene moiety). In addition, one broad signal at 4.19 ppm was integrated for 2H proton (for the NH₂). Furthermore, CN and NH absorption appeared at 2187, 3450 cm⁻¹, respectively, in the IR.

It is noteworthy to mention here that the *bis*-dihydrothiophene derivatives **6b-d** with different moieties were also prepared from *bis*-pyridimium salt **5** and the corresponding aryl-mercaptoacrylonitrile derivatives but in very good yield, as depicted in Scheme 2.

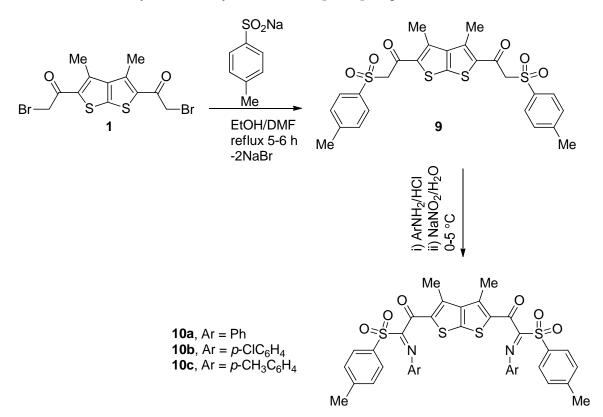


Scheme 2. Synthesis of dihydrothiophene derivatives 6a-d.

There has been continuous interest in the synthesis of a new hydrazono system containing sulfone moiety because it holds considerable interest relative to the preparation of organic intermediates and physiologically active compounds. Thus, when the *bis*-2-bromoacetylthieno[2,3-b]thiophene 1 was treated with sodium 4-methylbenzenesulfinate in a mixture of absolute ethanol and DMF under reflux for 4 h, it afforded a white crystalline product, namely the *bis*-tosylacetylthieno[2,3-b]thiophene derivative 9 in a 97% yield, and its use as key intermediate for the synthesis of a wide variety of *bis*-(hydrazones) derivative 10 is shown in Scheme 3.

When *bis*-tosylacetylthieno[2,3-*b*]thiophene derivative **9** were allowed to react with benzenediazoniumchloride, which had been prepared *in situ* from the corresponding aniline in hydrochloric acid with aqueous sodium nitrite in dioxane at 0-5 °C, it resulted in a single product as examined by TLC. Elemental analyses and mass spectrum analysis of the isolated product were completely in agreement with the molecular formula $C_{40}H_{32}O_6S_4$. The structure of the product is assumed to be **10a** according to the rationale outlined in Scheme 3 in a 76% yield. The structure of compound **10a** was substantiated from its elemental and spectral analyses. Its IR spectrum showed the presence of an absorption band characteristic for NH as well as the presence of C=N absorption at 3217, and 1627 cm⁻¹, respectively. The fact that the ¹H NMR of compound **10a** was free of tosylacetyl protons in the ¹H NMR spectrum strongly supported this assignment.

Finally, having now available the new *bis*-tosylacetylthieno[2,3-*b*]thiophene derivative **9** prompted us to study its synthetic utility as a key intermediate for novel symmetrical *bis*-(hydrazono) heterocycles **10b**,**c**. Following the same methodology as described for **10a** resulted in the formation of the *bis*-(hydrazone) derivatives **10b** and **10c** in 81% and 77% yield, respectively, and as depicted in Scheme 3. The structures of compounds **10b**,**c** were inferred from different spectroscopic and analytical data.



Scheme 3. Synthesis of hydrazonothieno[2,3-*b*]thiophene derivatives 10a–c.

3. Experimental Section

All melting points were measured on a Gallenkamp melting point apparatus. IR spectra were measured as KBr pellets on a Pye-Unicam SP 3–300 spectrophotometer. The NMR spectra were recorded on a Varian Mercury VX-400 NMR spectrometer. ¹H-NMR and ¹³C-NMR (400 MHz) were run in dimethylsulphoxide (DMSO- d_6). Chemical shifts were related to that of the solvent. Mass spectra were recorded on a Shimadzu GCMS-QP 1000 EX mass spectrometer at 70 eV. Elemental analyses was carried out on an Elementar Vario EL analyzer.

3.1. 2,2'-(4,4'-(3,4'-Dimethylthieno[2,3-b]thiophene-2,5-diyl)Bis(thiazole-4,2 diyl))diacetonitrile (2)

To a solution of **1** (0.41 g, 1 mmol, 1.0 equiv) in absolute ethanol (20 mL, 99.9%), 2-cyanoethanethioamide (0.20 g, 2.0 mmol, 2.0 equiv) and TEA (triethylamine) were added (few drops) and the resulting mixture was refluxed for 6 h. The solution was allowed to cool to room temperature. The formed solid product was filtered off and recrystallized from EtOH/DMF to afford the compound **2** as black needle crystals; Yield (88%); m.p. 270–272 °C; IR v_{max} (KBr) 2259 (CN), 1529 (C=N) cm⁻¹; ¹H-NMR (400 MHz, DMSO-*d*₆) (ppm): 2.21 (s, 6H, CH₃), 3.79 (s, 4H, CH₂), 7.80 (s, 2H, Thiazol); ¹³C-NMR: δ 14.8, 22.0, 117.4, 116.8, 128.8, 159.3, 134.3, 136.0, 148.1, 148.8; MS *m/z* (%): 412 (M⁺, 100); Anal. for C₁₈H₁₂N₄S₄ (412.05) calcd; C, 52.40; H, 2.93; N, 13.58; S, 31.09. Found: C, 52.10; H, 2.71; N, 13.28; S, 31.42.

3.2. General Procedure for the Synthesis of Compounds 3a-c (GP1)

3.2.1. 4,4'-(3,4-Dimethylthieno[2,3-*b*]thiophene-2,5-diyl)*bis*(thiazole-4,2-Diyl))*bis* (3-aryle acrylonitrile) (**3a–c**)

Method A: To a solution of **1** (0.41 g, 1 mmol, 1.0 equiv.) in mixture of absolute ethanol (20 mL, 99.9%) and DMF (5 mL), 3-aryle-2-cyanoprop-2-enethioamide (2.0 mmol, 2.0 equiv.) was added, and the reaction mixture was then heated under reflux for 6 h. The solution was allowed to cool to room temperature. The solid product was collected by filtration and recrystallized from EtOH/DMF to afford the compound **3a–c**.

Method B: To a solution of **2** (0.41 g, 1 mmol, 1.0 equiv) in mixture of absolute ethanol (20 mL, 99.9%) and DMF (5 mL), aromatic aldehyde derivatives (2 mmol, 2.0 equiv) were added, the reaction mixture was then heated under reflux for 6-7 h. The solution was allowed to cool to room temperature. The solid product was collected by filtration and recrystallized from EtOH/DMF to afford the compound **3a–c**.

3.2.2. 2,2'-(4,4'-(3,4-Dimethylthieno[2,3-*b*]thiophene-2,5- diyl)*bis*(triazole -4,2-diyl)*bis*(3-phenylacrylonitrile) (**3a**)

3a was prepared according to method A or method B, dark yellow crystals; yield (81^a, 67^b %); m.p. 300–302 °C; IR v_{max} (KBr) 2214 (CN), 1591 (C=N) cm⁻¹; ¹H-NMR (400 MHz, DMSO-*d*₆) (ppm): 2.28 (s, 6H, CH₃), 6.99–7.40 (m, 10H, ArH's), 8.50 (s, 2H, Ar–CH=C), 8.84 (s, 2H, Thiazol); ¹³C-NMR: δ 15.5, 118.0, 113.2, 135.9, 164.5, 106.1, 154.0, 124.0, 125.2, 128.0, 132.0, 138.5, 141.4, 147.6, 148.2; MS *m/z* (%): 588 (M⁺, 100); Anal. for C₃₂H₂₀N₄S₄ (588.79) calcd; C, 65.28; H, 3.42; N, 9.52; S, 21.78. Found: C, 65.06; H, 3.18; N, 9.23; S, 21.12.

3.2.3. 2,2'-(4,4'-(3,4-Dimethylthieno[2,3-*b*]thiophene-2,5-diyl)*bis*(thiazole-4,2-Diyl))*bis* (3-(4-chlorophenyl)acrylonitrile (**3b**)

3b was prepared according to method A or method B, brown needle crystals, yield (75^a, 48^b %); m.p. >320 °C; IR v_{max} (KBr) 2119 (CN), 1570 (C=N) cm⁻¹; ¹H-NMR (400 MHz, DMSO-*d*₆) (ppm): 2.36 (s, 6H, CH₃), 6.44 (d, 2H, J = 8.4 Hz, ArH's), (d, 2H, J = 8.4 Hz, ArH's), 8.48 (s, 2H, Ar–CH=C), 8.82 (s, 2H, Thiazol), ¹³C-NMR: δ 14.1, 117.7, 111.1, 149.5, 162.3, 104.8, 153.2, 122.4, 125.8, 127.3, 131.2, 134.2, 138.1, 142.5, 147.9; MS *m*/*z* (%): 658 (M⁺+2, 62); Anal. for C₃₂H₁₈N₄S₄ Cl₂ (657.68) calcd; C, 58.44; H, 2.76; N, 8.52; S, 19.50. Found: C, 58.14; H, 2.46; N, 8.82; S, 19.20.

3.2.4. 2,2'-(4,4'-(3,4-Dimethylthieno[2,3-*b*]thiophene-2,5-diyl)*bis*(thiazole-4,2-diyl)*bis*(3-(4-methoxyphenyl)acrylonitrile(**3c**)

3c was prepared from according to method A or method B (*GP1*), dark brown powder crystals; yield (88^a, 55^b%); m.p. 282–284 °C; IR v_{max} (KBr) 2188 (CN), 1579 (C=N) cm⁻¹; ¹H-NMR (400 MHz, DMSO-*d*₆) (ppm): 2.36 (s, 6H, CH₃), 3.86 (s, 6H, OCH₃), 6.57 (d, 2H, *J* = 8.4 Hz, ArH's), 7.21 (d, 2H, *J* = 8.4 ArH's) 8.43 (s, 2H, Ar–CH=C), 8.87 (s, 2H, Thiazol); ¹³C-NMR: δ 14.6, 116.4, 112.45, 148.7, 164.2, 102.1, 155.8, 123.4, 125.1, 128.8, 129.3, 55.4, 133.8, 137.6, 141.9, 146.3; MS *m/z* (%): 648 (M⁺,

100); Anal. for C₃₂H₁₈N₄S₄ Cl₂ (648.84) calcd; C, 62.94; H, 3.73; N, 8.63; S, 19.77. Found: C, 62.64; H, 3.43; N, 8.93; S, 19.47.

3.3. General Procedure for the Synthesis of Compounds 4a-c (GP2)

3.3.1. 3,3'-(3,4-Dimethylthieno[2,3-*b*]thiophene-2,5-diyl)*bis*(5-amino-7-aryle-7H-thiazolo[3,2-*a*]pyridine-6,8-dicarbonitrile) (**4a-c**).

Method A: To a solution of **2** (0.41 g, 1 mmol, 1.0 equiv) in mixture of absolute ethanol (20 mL, 99.9%) and DMF (5 mL), 2-arylidenemalo nonitril derivatives (2 mmol, 2.0 equiv) were added, the reaction mixture was then heated under reflux for 4 h. The solution was allowed to cool to room temperature. The solid product was collected by filtration and recrystallized from EtOH/DMF to afford the compound **4a-c**.

Method B: To a solution of **3a-c** (1.0 mmol, 1.0 equiv) in mixture of absolute ethanol (20 mL, 99.9%) and DMF (5 mL), malononitrile (0.13 mL, 2.0 mmol, 2 equiv) was added, the reaction mixture was then heated under reflux for 4–6 h. The solution was allowed to cool to room temperature. The solid product was collected by filtration and recrystallized from EtOH/DMF to afford the compound **4a-c**.

3.3.2. 3,3'-(3,4-Dimethylthieno[2,3-*b*]thiophene-2,5-diyl)*bis*(5-amino-7-phenyl-7H-thiazolo [3,2-a]pyridine-6,8-dicarbonitrile (**4a**)

4a was prepared according to method A or method B (GP2), black light needle crystals; yield (73^a, 56^b %); m.p. >302 °C; IR v_{max} (KBr) 3444–3361(NH₂), 2202, 2188.8 (4CN) cm⁻¹; ¹H-NMR (400 MHz, DMSO-*d*₆) (ppm): 2.21 (s, 6H, CH₃), 4.37 (br, 4H, NH₂), 5.02 (s, 2H, pyridine), 7.04–7.70 (m, 10H, ArH's), 9.08 (s, 2H, Thiazol); ¹³C-NMR: δ 13.8, 115.7, 116.9, 112.1, 153.9, 155.0, 33.0, 56.4, 71.5, 159.8, 123.0, 126.0, 128.9, 134.3, 141.5, 141.9, 148.1, 148.8; MS *m/z* (%):720 (M⁺, 100); Anal. for C₃₈H₂₄N₈S (720.91) calcd; C, 63.31; H, 3.36; N, 15.54; S, 17.79. Found: C, 63.01; H, 3.06; N, 15.24; S, 17.49.

3.3.3. 3,3'-(3,4-Dimethylthieno[2,3-*b*]thiophene-2,5-diyl)*bis*(5-amino-7-(4-chlorophenyl)-7H-thiazolo[3,2-*a*]pyridine-6,8-dicarbonitrile (**4b**)

4b was prepared according to method A or method B (GP2), greenish yellow scale crystals; yield (85^a, 62^b %); m.p. >302 °C; IR v_{max} (KBr) 3383–3320 (NH₂), 2241, 2193.2 (4CN) cm⁻¹; ¹H-NMR (400 MHz, DMSO-*d*₆) (ppm): 2.31 (s, 6H, CH₃), 4.57 (br,4H, NH₂), 4.72 (s, 2H, pyridine), 7.17 (d, 2H, J = 8.8 Hz, ArH's), 7.65 (d, 2H, J = 8.8 Hz, ArH's), 9.23 (s, 2H, Thiazol); ¹³C-NMR: δ 15.2, 117.6, 118.4, 114.6, 152.5, 155.2, 32.3, 58.2, 73.8, 158.5, 122.7, 125.1, 127.6, 132.3, 142.7, 142.8, 147.5, 148.1; MS *m/z* (%):790 (M⁺, 18); Anal. for C₃₈H₂₂N₈S₄ Cl₂ calcd; C, 57.79; H, 2.81; N, 14.19; S, 16.24. Found: C, 57.49; H, 2.51; N, 13.97; S, 16.54.

3.3.4. 3,3'-(3,4-Dimethylthieno[2,3-*b*]thiophene-2,5-diyl)*bis*(5-amino-7-(4-methoxyphenyl)-7H-thiazolo[3,2-a]pyridine-6,8-dicarbonitrile) (**4c**)

4c was prepared according to method A or method B (GP2), black shiny powder crystals; yield (68^a, 44^b %); m.p. >302 °C; IR v_{max} (KBr) 3410–3315(NH₂), 2288, 2245 (4CN) cm⁻¹; ¹H-NMR

5042

(400 MHz, DMSO-*d*₆) (ppm): 2.28 (s, 6H, CH₃), 3.85 (s, 6H, OCH₃), 4.18 (br,4H, NH₂), 5.23 (s, 2H, pyridine), 6.87 (d, 2H, J = 8.8 Hz, ArH's), 7.12 (d, 2H, J = 8.8 Hz, ArH's), 9.15 (s, 2H, Thiazol); ¹³C-NMR: δ 13.4, 117.48, 119.11, 111.1, 154.3, 156.09, 34.0, 57.1, 75.1, 159.6, 122.7, 125.1, 127.6, 132.3, 51.3, 141.2, 142.3, 148.2, 148.4; MS *m*/*z* (%): 780 (M⁺, 100); Anal. for C₄₀H₂₈N₈O₂S₄ calcd; C, 61.52; H, 3.61; N, 14.35; S, 16.42. Found: C, 61.22; H, 3.31; N, 14.65; S, 16.20.

3.4. 1,1'-(2,2'-(3,4-Dimethylthieno[2,3-b]thiophene-2,5-diyl)bis(2-oxoethane-2,1-diyl))dipyridinium Bromide (5)

To a solution of **1** (0.41 g, 1.0 mmol, 1.0 equiv) in a mixture of absolute ethanol (20 mL, 99.9%) and THF (5 mL), pyridine (0.16 mL, 2 mmol, 2.0 equiv) was added, the reaction mixture was then heated under reflux for 1 h. The solution was allowed to cool to room temperature. The solid product was collected by filtration and recrystallized from EtOH/DMF to afford the compound **5**. White needles crystals; yield (95 %); m.p. 265–267 °C; IR v_{max} (KBr) 1636 (C=O), 1580 (C=N) cm⁻¹; ¹H-NMR (400 MHz, DMSO-*d*₆) (ppm): 2.14 (s, 6H, CH₃), 4.81 (s,4H, CH₂), 8.27–9.06 (m, 10H, pyridine); ¹³C-NMR: δ 15.6, 67.6, 128.1, 128.9, 140.8, 141.6, 146.7, 146.9, 147.5, 147.9; MS *m/z* (%): 569 (M⁺ +4, 18); Anal. for C₂₂H₂₀Br₂N₂O₂S₂ calcd; C, 46.49; H, 3.55; N, 4.63 S, 11.28. Found: C, 46.19; H, 3.25; N, 4.63; S, 11.08.

3.5. General Procedure for the Synthesis of Compounds 6a-d (GP3)

3.5.1. 5,5'-(3,4-Dimethylthieno[2,3-*b*]thiophene-2,5-dicarbonyl)*bis*(2-amino-4-aryl-4, 5-dihydrothiophene-3-carbonitrile) (**6a-d**)

To a solution of **5** (0.57 gm, 1.0 mmol, 1.0 equiv) in mixture of absolute ethanol (20 mL, 99.9%) and DMF (5 mL), 2-cyano-3-aryle prop-2-enethioamide derivatives (2 mmol, 2.0 equiv) were added; the reaction mixture was then heated under reflux for 4 h. The solution was allowed to cool to room temperature. The solid product was collected by filtration and recrystallized from EtOH/DMF to afford the compound **6a-d**.

3.5.2. 4,4'-5,5'(3,4-Dimethylthieno[2,3-*b*]thiophene-2,5-dicarbonyl)*bis*(2-amino-4-phenyl-4, 5-dihydrothiphene-3-corbonitrile (**6a**)

6a was prepared according to (GP3), red light powder crystals; yield (86%); m.p. 300–302 °C; IR v_{max} (KBr) 3450–3348(NH₂), 1651 (C=O) cm⁻¹; ¹H-NMR (400 MHz, DMSO-*d*₆) (ppm): 2.25 (s, 6H, CH₃), 4.19 (br, 4H, NH₂), 4.40 (d, 2H, J = 4.80 Hz, dihydrothiophene), 4.70 (d, 2H, J = 4.20 Hz, dihydrothiophene), 7.26–7.39 (m, 10H, ArH's); ¹³C-NMR: δ 14.8, 54.0, 55.2, 72.3, 159.3, 116.8, 123.6, 124.06, 128.8, 134.3, 136.0, 142.0, 148.1, 148.8, 191.0; MS *m/z* (%):624 (M⁺, 29); Anal. for C₃₂H₂₄N₄O₂S₄ calcd; C, 61.51; H, 3.87; N, 8.97; S, 20.53. Found: C, 61.21; H, 3.57; N, 8.67; S, 20.83.

3.5.3. 4,4'-5,5'(3,4-Dimethylthieno[2,3-*b*]thiophene-2,5-dicarbonyl)*bis*(2-amino-4-(4-chlorophenyl)-4,5-dihydrothiphene-3-corbonitrile (**6b**)

6b was prepared according to (GP3), dark brown powder crystals; yield (78%); m.p. >320 °C; IR v_{max} (KBr) 3438–3320 (NH₂), 1686 (C=O) cm⁻¹; ¹H-NMR (400 MHz, DMSO-*d*₆) (ppm): 2.37 (s, 6H, CH₃), 4.42 (br, 4H, NH₂), 4.39 (d, 2H, J = 4.80 Hz, dihydrothiophene), 4.82 (d, 2H J = 4.20 Hz, dihydrothiophene), 7.12 (d, 2H, J = 8.0 Hz, ArH's), 7.42 (d, 2H, J = 8.0 Hz, ArH's); ¹³C-NMR: δ 15.6, 54.6, 56.1, 73.6, 161.1, 117.2, 122.3, 126.1, 133.8, 134.4, 139.6, 146.8, 147.1, 148.4, 188.7; MS *m*/*z* (%):694 (M⁺ +2, 19); Anal. for C₃₂H₂₂Cl₂N₄O₂S₄ calcd; C, 55.40; H, 3.20; N, 8.08; S, 18.49. Found: C, 55.10; H, 3.50; N, 7.88; S, 18.19.

3.5.4. 4,4'-5,5'(3,4-Dimethylthieno[2,3-*b*]thiophene-2,5-dicarbonyl)*bis*(2-amino-4-(4-hydroxyphenyl)-4,5-dihydrothiphene-3-corbonitrile (**6c**)

6c was prepared according to (GP3), red blessed scale crystals; yield (79%); m.p. >320 °C; IR v_{max} (KBr) 3420–3382(NH₂), 1633 (C=O) cm⁻¹; ¹H-NMR (400 MHz, DMSO-*d*₆) (ppm): 2.81 (s, 6H, CH₃), 5.02 (br, 4H, NH₂), 4.30 (d, 2H, J = 4.8 Hz, dihydrothiophene), 4.79 (d, 2H, J = 4.2 Hz, dihydrothiophene), 7.26 (d, 2H, J = 8.0 Hz, ArH's), 7.57 (d, 2H, J = 8.0 Hz, ArH's), 11.32 (br, 2H, OH); ¹³C-NMR: δ 15.4, 55.6, 56.6, 74.0, 152.7, 116.2, 123.2, 127.7, 134.5, 136.8, 142.2, 146.3, 148.1, 148.8, 190.4; MS *m/z* (%): 656 (M⁺, 100); Anal. for C₃₂H₂₄N₄O₄S₄ calcd; C, 58.52; H, 3.68; N, 8.53; S, 19.53. Found: C, 58.22; H, 3.38; N, 8.23; S, 19.23.

3.5.5. 4,4'-5,5'(3,4-Dimethylthieno[2,3-*b*]thiophene-2,5-dicarbonyl)*bis*(2-amino-4-(4-methoxyphenyl)-4,5-dihydrothiphene-3-corbonitrile (**6d**)

6c was prepared according to (GP3), dark yellow powder crystals; yield (81%); m.p. >320 °C; IR v_{max} (KBr) 3433–3364 (NH₂), 1710 (C=O) cm⁻¹; ¹H-NMR (400 MHz, DMSO-*d*₆) (ppm): 2.33 (s, 6H, CH₃), 3.81 (s, 6H, OCH₃), 4.88 (br, 4H, NH₂), 4.32 (d, 2H, *J* = 4.8 Hz, dihydrothiophene), 4.66 (d, 2H *J* = 4.2 Hz, dihydrothiophene), 6.85 (d, 2H, *J* = 8.0 Hz, ArH's), 7.31 (d, 2H, *J* = 8.0 Hz, ArH's); ¹³C-NMR: δ 15.3, 52.3, 56.2, 57.3, 74.24, 158.50, 115.9, 122.7, 128.5, 134.4, 135.8, 143.9, 147.0, 148.1, 148.5, 192.1; MS *m/z* (%):684 (M⁺, 100); Anal. for C₃₄H₂₈N₄O₄S₄ calcd; C, 59.63; H, 4.12; N, 8.18; S, 18.73. Found: C, 59.33; H, 4.42; N, 8.48; S, 18.43.

3.6. 1,1'-(3,4-Dimethyl-5-(2-tosylacetyl)thieno[2,3-b]thiophen-2-yl)-2-tosylethanone (9)

To a solution of **8** (0.41 gm, 1.0 mmol, 1.0 equiv) in mixture of absolute ethanol (20 mL, 99.9%) and DMF (5 mL), sodium 4-methylbenzenesulfinate (0.35 g, 2 mmol, 2.0 equiv) was added; the reaction mixture was then heated under reflux for 4 h. The solution was allowed to cool to room temperature. The solid product was collected by filtration and recrystallized from EtOH/DMF to afford the compound **9**. White cubes crystals; yield (97%); m.p. 263–265 °C; IR v_{max} (KBr) 2980 (CH₂), 1653 (C=O) cm⁻¹; ¹H-NMR (40 0 MHz, DMSO-*d*₆) (ppm): 1.50 & 2.73 (s, 12H, CH₃), 3.90 (s, 4H, Methylene), 6.93 (d, 2H, *J* = 7.3 Hz, ArH's), 6.99 (d, 2H, *J* = 7.3 Hz, ArH's); ¹³C-NMR: δ 15.6, 20.6, 69.2, 122.0, 122.5, 128.2, 132.0, 138.6, 141.5, 146.0, 147.7, 190.1; MS *m/z* (%): 560 (M⁺, 52); Anal. for C₂₆H₂₄O₆S₄ calcd; C, 55.69; H, 4.31; S, 22.87. Found C, 55.39; H, 4.61; S, 22.67.

3.7. General Procedure for the Synthesis of Compounds 10a-c (GP4)

3.7.1. 2-(2-Arylhydrazono)-1-(5-((Z)-2-(2-chlorohydrazono)-2-tosylacetyl)-3,4-dimethylthieno [2,3-b]thiophen-2-yl)-2-tosylethanone (**10a**–**c**)

A stirred soln. of **9** (0.5 mmol, 0.28 g) in ethanol (15 mL) was cooled in an ice bath at 0–5 °C, and then a soln. of the benzenediazonium chloride [freshly prepared by diazotizing aniline (1 mmol) in HCl (0.28 mL) with NaNO₂ (2 mmol) in H₂O (4 mL)] was added drop-wise over a period of 20 min. The reaction mixture was kept in a refrigerator overnight. The solid product was collected by filtration, and recrystallized from Et-OH/DMF. Thus pure crystals of the desired compounds **10a**–c were obtained in a good yield that ranged from 76 to 81%.

3.7.2. 1-(3,4-Dimethyl-5-2-(2-phenylhydrazono)-2-tosylacetyl)thieno[2,3-*b*]thiophen-2-yl)-2-(2-phenylhydrazono)-2-tosylethanone (**10a**)

10a was prepared according to (GP4), red light powder crystals; yield (76%); m.p.295–297 °C; IR v_{max} (KBr) 3217 (NH), 1669 (C=O), 1595 (C=N) cm⁻¹; ¹H-NMR (400 MHz, DMSO-*d*₆) (ppm): 2.14, 2.79 (s, 12H, CH₃), 7.48–7.58 (m, 10H, aromatic), 7.83 (d, 2H, *J* = 7.3 Hz, ArH's), 7.85 (d, 2H, *J* = 7.3 Hz, ArH's) , 8.25 (br, 2H, NH); ¹³C-NMR: δ 15.5, 21.6, 119.8, 119.8, 120.0, 120.2, 128.7, 130.2, 135.1, 138.0, 141.5, 145.3, 148.1, 148.6, 169.0, 185.3; MS *m/z* (%):768 (M⁺, 19); Anal. for C₃₈H₃₂N₄O₆S₄ calcd; C, 59.35; H, 4.19; N, 7.29; S, 16.68. Found: C, 59.05; H, 4.49; N, 6.99; S, 16.48.

3.7.3. 2-(2-(4-Chlorophenyl) hydrazono)-1-(5-2-(2-(4-chlorophenyl) hydrazono)-2-tosylacetyl)-3, 4-dimethylthieno[2,3-*b*]thiophen-2-yl)-2-tosylethanone (**10b**)

10b was prepared according to (GP4), yellow powder crystals; yield (81%); m.p. >320 °C; IR v_{max} (KBr) 3288 (NH), 1720 (C=O), 1565 (C=N) cm⁻¹; ¹H-NMR (400 MHz, DMSO-*d*₆) δ (ppm): 2.10, 2.86 (s, 12H, CH₃), 7.19 (d, 2H, *J* = 8.8Hz, ArH's), 7.28 (d, 2H, *J* = 8.8 Hz, ArH's), 7.67 (d, 2H, *J* = 7.3 Hz, ArH's), 7.80 (d, 2H, *J* = 7.3 Hz, ArH's), 12.8 (br, 2H, NH); ¹³C-NMR: δ 14.8, 23.5, 121.2, 123.0, 123.9, 124.0, 126.3, 128.8, 132.4, 136.5, 140.9, 147.5, 147.7, 154.3, 165.2, 190.1; MS *m/z* (%): 838 (M⁺, 39); Anal. for C₃₈H₃₀Cl₂N₄O₆S₄ calcd; C, 54.47; H, 3.61; N, 6.69; S, 15.31. Found: C, 54.17; H, 3.31; N, 6.39; S, 15.01.

3.7.4. 1-(3,4-Dimethyl-5-2-(2-(p-tolyl)hydrazono)-2-tosylacetyl)thieno[2,3-*b*]thiophen-2-yl)-2-(2-(*p*-tolyl)hydrazono)-2-tosylethanone (**10c**)

10b was prepared according to (GP4), dark yellow needles crystals; yield (77%); m.p. 300–302 °C; IR v_{max} (KBr) 3356 (NH), 1652 (C=O), 1582 (C=N) cm⁻¹; ¹H-NMR (400 MHz, DMSO-*d*₆) (ppm): 2.05, 2.10, 2.86 (s, 18H, CH₃), 6.67 (d, 2H, J = 8.8 Hz, ArH's), 6.81 (d, 2H, J = 8.8 Hz, ArH's), 7.62 (d, 2H, J = 7.3 Hz, ArH's), 7.79 (d, 2H, J = 7.3 Hz, ArH's), 9.52 (br, 2H, NH); ¹³C-NMR: δ 16.0, 24.2, 24.1, 120.1, 120.9, 122.4, 123.9, 127.8, 128.2, 134.1, 137.6, 142.0, 143.8, 146.6, 152.9, 163.3, 188.0; MS *m*/*z* (%): 796 (M⁺, 28); Anal. for C₄₀H₃₆N₄O₆S₄ calcd; C, 60.28; H, 4.55; N, 7.03; S, 16.09. Found: C, 60.08; H, 4.25; N, 7.33; S, 16.29.

4. Conclusions

In conclusion, the present investigation describes an efficient method for access toward novel *bis*-heterocycles containing biologically active moieties. We believe that these new series of symmetrical *bis*-hetrocycles may exhibit potentially diverse useful applications in the field of medicinal chemistry.

Acknowledgments

The authors extend their appreciation to the Deanship of Scientific Research at King Saud University for funding the work through the research group project No. RGP-VPP-007.

References

- Jarak, I.; Kralj, M.; Piantanida, I.; Suman, L.; Zinic, M.; Pavelic, K.; Karminski-Zamola, G. Novel cyano- and amidino-substituted derivatives of thieno[2,3-b]- and thien-o[3,2-b]thiophene-2-carboxanilides and thieno[30,20:4,5]thieno- and thieno[20,30:4,5]thieno[2,3-c]quinolones: Synthesis, photochemical synthesis, DNA binding, and antitumor evaluation. *Bioorg. Med. Chem.* 2006, *14*, 2859–2868.
- 2. Peters, D.; Hornfeldt, A.B.; Gronowitz, S. Synthesis of various 5-substituted uracils. *J. Heterocycl. Chem.* **1990**, *27*, 2165–2173.
- Kukolja, S.; Draheim, S.E.; Graves, B.J.; Hunden, D.C.; Pfeil, J.L.; Cooper, R.D.G.; Ott, J.L.; Couter, F.T. Orally absorbable cephalosporin antibiotics. 2. Structure-activity studies of bicyclic glycine derivatives of 7-aminodeacetoxycephalosporanic acid. J. Med. Chem. 1985, 28, 1896–1903.
- Prugh, J.D.; Hartman, G.D.; Mallorga, P.J.; McKeever, B.M.; Michelson, S.R.; Murcko, M.A.; Schwam, H.; Smith, R.L; Sondey, J.M.; Springer, J.P.; *et al.* New isomeric classes of topically active ocular hypotensive carbonic anhydrase inhibitors: 5-Substituted thieno[2,3-*b*]thiophene-2sulfonamides and 5-substituted thieno[3,2-*b*]thiophene-2-sulfonamides. *J. Med. Chem.* 1991, *34*, 1805–1818.
- 5. Hartman, G.D.; Ansdale, P.A. Substituted thieno[2,3-*b*]thiophene-2-sulfonamides as antiglaucoma agents. U.S. Patent 4,806,562, February 21, 1989.
- Mabkhot, N.Y.; Barakat, A.; Al-Majid, A.M.; Al-Othman, Z.A.; Alamary, A.S. A facile and convenient synthesis of some novel hydrazones, schiff's base and pyrazoles incorporating thieno[2,3-b]thiophenes. *Int. J. Mol. Sci.* 2011, *12*, 7824–7834.
- 7. Mabkhot, Y.N.; Kheder, N.A.; Al-Majid, A.M. Facile and convenient synthesis of new thieno[2,3-*b*]thiophene derivatives. *Molecules* **2010**, *15*, 9418–9426.
- 8. Mabkhot, Y.N. synthesis and chemical characterisation of new *bis*-thieno[2,3-*b*]thiophene derivatives. *Molecules* **2010**, *15*, 3329–3337.
- 9. Mabkhot, Y.N. Synthesis and analysis of some *bis*-heterocyclic compounds containing Sulphur. *Molecules* **2009**, *14*, 1904–1914.
- 10. Mabkhot, Y.N.; Al-Majid, A.M.; Barakat, A.; Alshahrani, S.; Siddiqui, Y. 1,1'-(3-Methyl-4-phenylthieno[2,3-*b*]thiophene-2,5-diyl)diethanone as building block in heterocyclic synthesis. Novel synthesis of some pyrazoles, and pyrimidines derivatives. *Molecules* **2011**, *16*, 6502–6511.

- 11. Mabkhot, Y.N.; Al-Majid, A.M.; Alamary, A.S. Synthesis and chemical characterisation of some new diheteroaryl thienothiophene derivatives. *Molecules* **2011**, *16*, 7706–7714.
- 12. Mabkhot, N.Y.; Barakat, A.; Al-Majid, A.M.; Alshahrani, S.A. Comprehensive and facile synthesis of some functionalized *bis*-heterocyclic compounds containing a thieno[2,3-*b*]thiophene motif. *Int. J. Mol. Sci.* **2012**, *13*, 2263–2275.
- 13. Mabkhoot, Y.N. Synthesis and analysis of some *bis*-heterocyclic compounds containing sulphur. *Molecules* **2009**, *14*, 1904–1914.
- 14. Eicher, T.; Hauptmann, S.; Speicher, A. Five-Membered Heterocycle. In *The Chemistry of Heterocycles*; Wiley-VCH: New York, NY, USA, 2003.
- 15. Gronowitz, S. *The Chemistry of Heterocyclic Compounds: Thiophene and Its Derivatives*; Gronowitz, S., Ed.; Wiley: New York, NY, USA, 1991; Volume 44, Part 3, Chapter 2.
- Quiroga, J.; Hernandez, P.; Insuasty, B.; Abonia, R.; Cobo, J.; Sanchez, A.; Nogueras, M.; Low, J.N. Control of the reaction between 2-aminobenzothiazoles and mannich bases: Synthesis of pyrido[2,1-b][1,3]benzothiazoles versus [1,3]benzothiazolo[2,3-b]quinazolines. J. Chem. Soc. Perkin Trans.1 2002, 4, 555–559.
- Hutchinson, I.; Jennings, S.A.; Vishnuvajjala, B.R.; Westwell, A.D.; Stevens, M.F.G. Antitumor benzothiazoles: 16 synthesis and pharmaceutical properties of antitumor 2-(4-aminophenyl)benzothiazole amino acid prodrugs. *J. Med. Chem.* 2002, 45, 744–747.
- 18. Hargrave, K.D.; Hess, F.K.; Oliver, J.T. *N*-(4-Substituted-thiazolyl)oxamic acid derivatives, new series of potent, orally active antiallergy agents. *J. Med. Chem.* **1983**, *26*, 1158–1163.
- 19. Patt, W.C.; Hamilton, H.W.; Taylor, M.D.; Ryan, M.J.; Taylor, D.G., Jr.; Connolly, C.J.C.; Doherty, A.M.; Klutchko, S.R.; Sircar, I; Steinbaugh, B.A.; *et al.* Structure-activity relationships of a series of 2-amino-4-thiazole containing renin inhibitors. *J. Med. Chem.* **1992**, *35*, 2562–2572.
- Sharma, R.N.; Xavier, F.P.; Vasu, K.K.; Chaturvedi, S.C.; Pancholi, S.S. Synthesis of 4-benzyl-1,3-thiazole derivatives as potential anti-inflammatory agents: An analogue-based drug design approach. *J. Enzym. Inhib. Med. Chem.* 2009, *24*, 890–897.
- Jaen, J.C.; Wise, L.D.; Caprathe, B.W.; Tecle, H; Bergmeier, S.; Humblet, C.C.; Heffner, T.G.; Meltzner, L.T.; Pugsley, T.A. 4-(1,2,5,6-Tetrahydro-1-alkyl-3-pyridinyl)-2-thiazolamines: A novel class of compounds with central dopamine agonist properties. *J. Med. Chem.* 1990, 33, 311–317.
- 22. Tsuji, K.; Ishikawa, H. Synthesis and anti-pseudomonal activity of new 2-isocephems with a dihydroxypyridone moiety at C-7. *Bioorg. Med. Chem. Lett.* **1994**, *4*, 1601–1606.
- Bell, F.W.; Cantrell, A.S.; Hogberg, M.; Jaskunas, S.R.; Johansson, N.G.; Jordon, C.L.; Kinnick, M.D.; Lind, P.; Morin, J.M., Jr.; Noreen, R.; *et al.* Phenethylthiazolethiourea (PETT) compounds, a new class of HIV-1 reverse transcriptase inhibitors. 1: Synthesis and basic structure-activity relationship studies of PETT analogs. *J. Med. Chem.* 1995, *38*, 4929–4936.
- Lin, R.; Johnson, S.G.; Connolly, P.J.; Wetter, S.K.; Binnun, E.; Hughes, T.V.; Murray, W.V.; Pandey, N.B.; Moreno-Mazza, S.J.; Adams, M.; *et al.* Synthesis and evaluation of 2,7-diamino-thiazolo[4,5-*d*] pyrimidine analogues as anti-tumor epidermal growth factor receptor (EGFR) tyrosine kinase inhibitors. *Bioorg. Med. Chem. Lett.* 2009, *19*, 2333–2337.
- 25. Kulkarni, S.S.; Newman, A.H. Discovery of heterobicyclic templates for novel metabotropic glutamate receptor subtype 5 antagonists. *Bioorg. Med. Chem. Lett.* **2007**, *17*, 2987–2991.

- Komoriya, S.; Kobayashi, S.; Osanai, K.; Yoshino, T.; Nagata, T.; Haginoya, N.; Nakamoto, Y.; Mochizuki, A.; Nagahara, T.; Suzuki, M.; *et al.* Design, synthesis, and biological activity of novel factor Xa inhibitors: Improving metabolic stability by S1 and S4 ligand modification. *Bioorg. Med. Chem.* 2006, 14, 1309–1330.
- Walczynski, K.; Zuiderveld, O.P.; Timmerman, H. Non-imidazole histamine H3 ligands. Part III. New 4-*n*-propylpiperazines as non-imidazole histamine H3-antagonists. *Eur. J. Med. Chem.* 2005, 40, 15–23.
- Litvinov, V.P.; Dozenko, V.V.; Krivokolysko, S.G. The Chemistry of Thienopyridines. In *Advances in Heterocyclic Chemistry*; Katritzky, A.R., Ed.; Elsevier Academic: Amsterdam, The Netherlands, 2007; Volume 93, pp. 117–178.

 \bigcirc 2012 by the authors; licensee MDPI, Basel, Switzerland. This article is an open access article distributed under the terms and conditions of the Creative Commons Attribution license (http://creativecommons.org/licenses/by/3.0/).