## Supplementary Materials: Angiotensin II Stimulation of DPP4 Activity Regulates Megalin in the Proximal Tubules

Annayya Aroor, Marcin Zuberek, Cornel Duta, Alex Meuth, James R. Sowers, Adam Whaley-Connell and Ravi Nistala

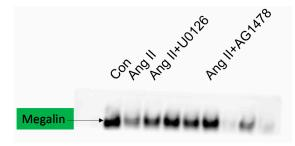


Figure S1. Source file for Megalin band in Con, Ang II & Ang II+U0126 samples–Western blot.




Figure S2. Source file for Ponceau S bands in Con, Ang II & Ang II+U0126 samples–Western blot.

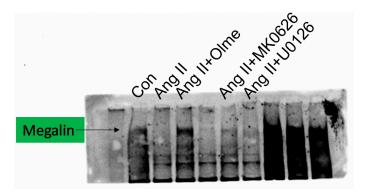


Figure S3. Source file for Megalin band in Ang II+Olme sample–Western blot.




Figure S4. Source file for Ponceau S bands in Ang II+Olme sample–Western blot.

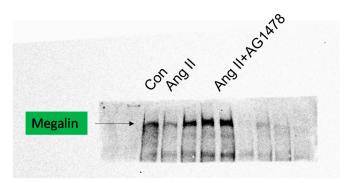


Figure S5. Source file for Megalin bands in Ang II+AG1478 sample–Western blot.

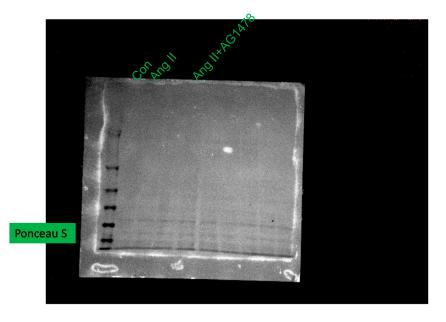


Figure S6. Source file for Ponceau S bands in Ang II+AG1478 sample–Western blot.

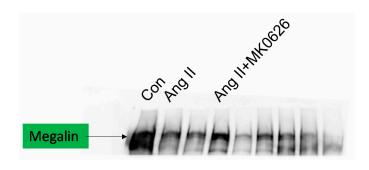


Figure S7. Source file for Megalin bands in Ang II+MK0626 sample–Western blot.




Figure S8. Source file for Ponceau S bands in Ang II+MK0626 sample–Western Blot.