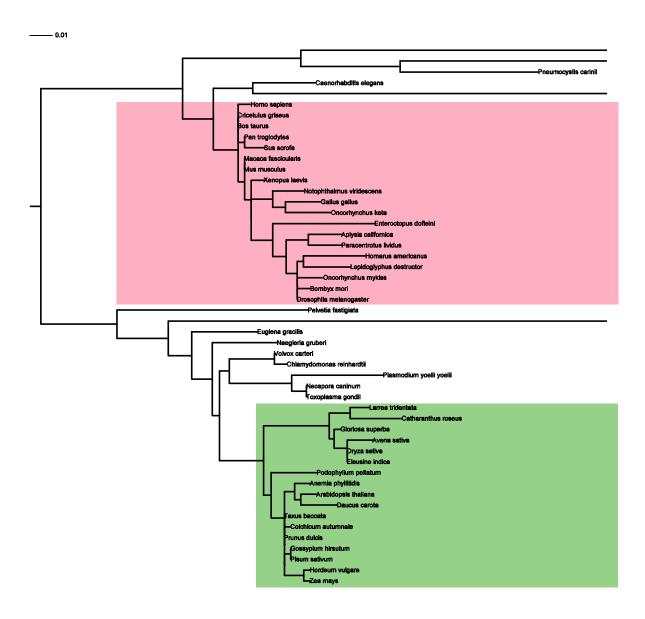
# Modeling the *Colchicum autumnale* tubulin and a comparison of its interaction with colchicine to human tubulin

Ivana Spasevska, Ahmed T. Ayoub, Philip Winter, Jordane Preto, Gane K.-S. Wong, Charles Dumontet and Jack A. Tuszynski

## Supporting information



**Figure S1.** Phylogenetic tree of  $\alpha$ -tubulin. Animals and plants groups are highlighted.

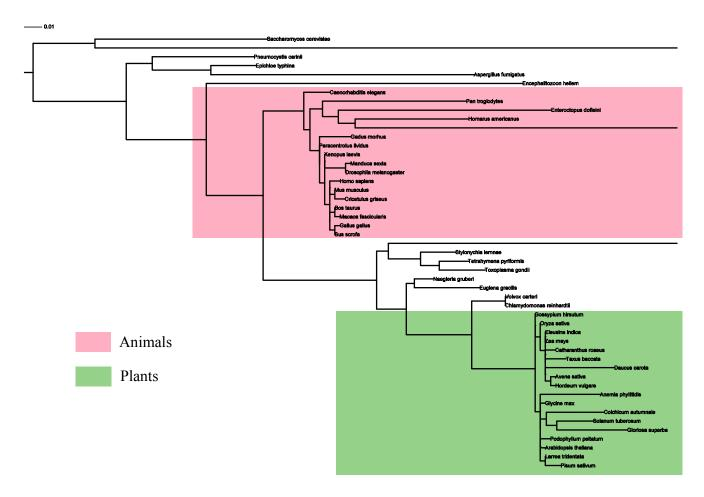
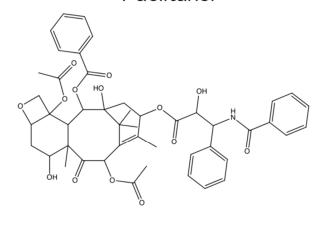


Figure S2. Phylogenetic tree of  $\beta$ -tubulin. Animals and plants groups are highlighted.

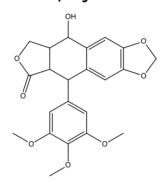
#### Colchicine

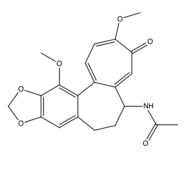
#### **Paclitaxel**



### Podophyllotoxin

## Cornigerine





**Figure S3.** Comparison of colchicine and paclitaxel structures together with two other colchicine derivatives, i.e., podophyllotoxin and cornigerine.