Supplementary data

Sudachinoid and Ichangensin Type Limonoids from *Citrus junos* down-Regulate Pro-inflammatory Cytokines

Jihun Shin, Hwa Young Song, Mina Lee

College of Pharmacy, Sunchon National University, 255 Jungangno, Suncheon-si 57922, Jeonnam, Republic of Korea

* Correspondence: minalee@sunchon.ac.kr; Tel. 82-61-750-3764 Fax. 82-61-750-3708

Supporting Information Available

Figure S1. 1H-NMR spectrum of compound 1 Figure S2. 13C-NMR spectrum of compound 1 Figure S3. 1H1H COSY spectrum of compound 1 Figure S4. HMQC spectrum of compound 1 Figure S5. HMBC spectrum of compound 1 Figure S6. DEPT spectrum of compound 1 Figure S7. HRESIMS of compound 1

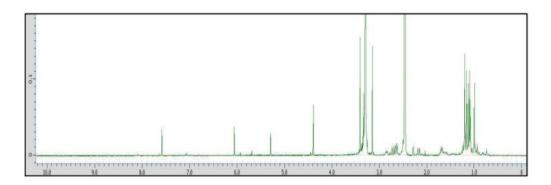


Figure S1. 1H-NMR spectra of compound 1.

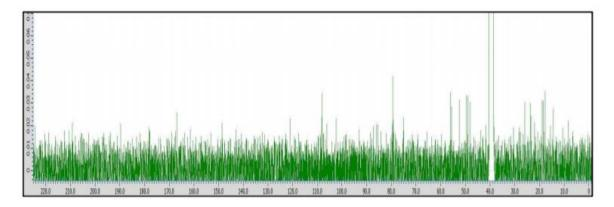


Figure S2. ¹³C-NMR spectra of compound 1.

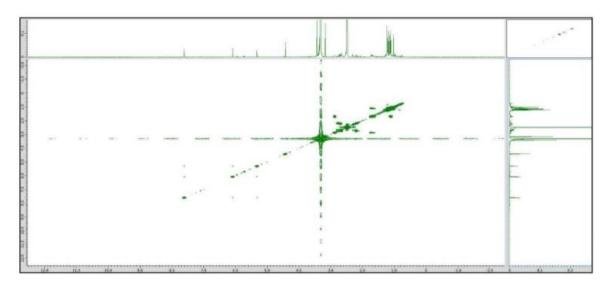


Figure S3. ¹H-¹H COSY spectrum of compound **1**.

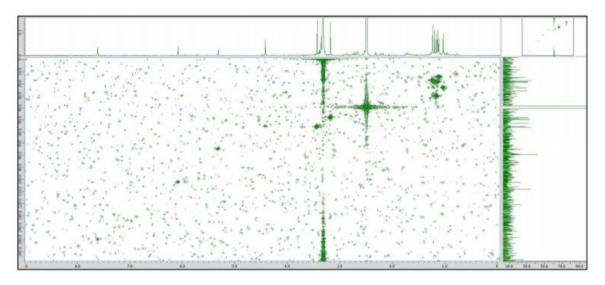


Figure S4. HMQC spectrum of compound 1.

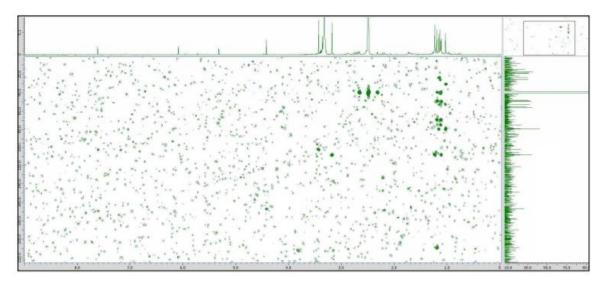


Figure S5. HMBC spectrum of compound 1.

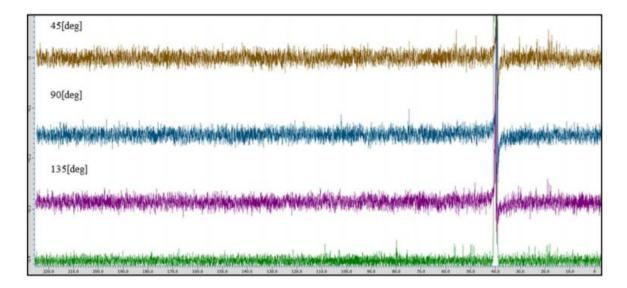


Figure S6. DEPT spectrum of compound 1.

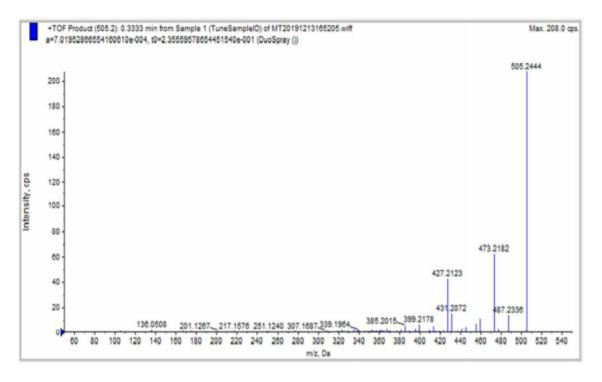


Figure S7. HRESIMS of compound 1.