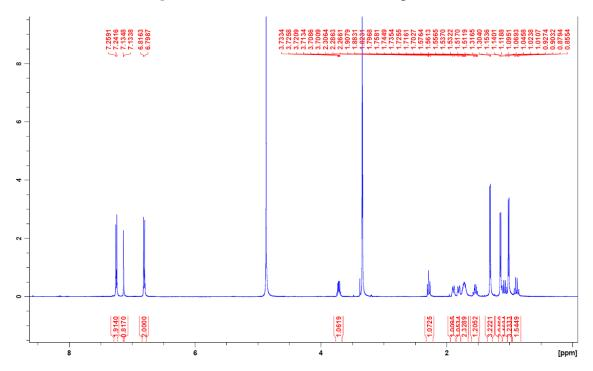
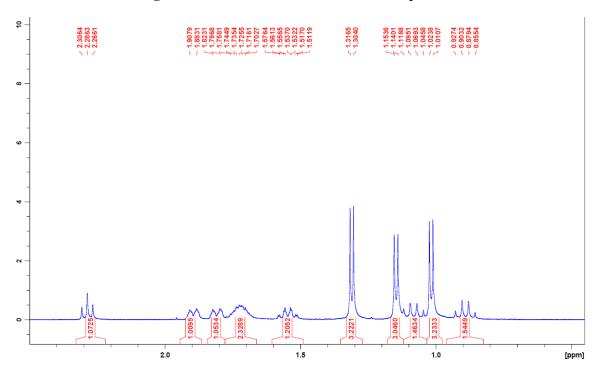
## **Supplementary Information**

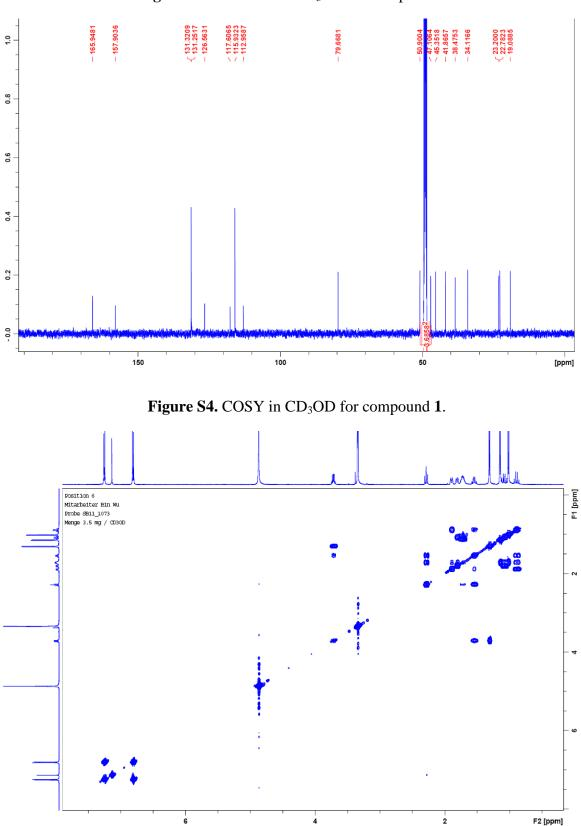
**Figure S1.** <sup>1</sup>H NMR in CD<sub>3</sub>OD for compound **1**. **Figure S2.** <sup>1</sup>H NMR-2 in CD<sub>3</sub>OD for compound **1**. **Figure S3.** <sup>13</sup>C NMR in CD<sub>3</sub>OD for compound **1**. Figure S4. COSY in CD<sub>3</sub>OD for compound 1. Figure S5. COSY-2 in CD<sub>3</sub>OD for compound 1. Figure S8. HSQC in CD<sub>3</sub>OD for compound 1. Figure S7. HSQC-2 in CD<sub>3</sub>OD for compound 1. Figure S8. HMBC in CD<sub>3</sub>OD for compound 1. Figure S9. HMBC-2 in CD<sub>3</sub>OD for compound 1. Figure S10. NOESY in CD<sub>3</sub>OD for compound 1. Figure S11. NOESY-2 in CD<sub>3</sub>OD for compound 1. **Figure S12.** <sup>1</sup>H NMR in CD<sub>3</sub>OD for compound **2**. **Figure S13.** <sup>1</sup>H NMR-2 in CD<sub>3</sub>OD for compound **2**. **Figure S14.** <sup>13</sup>C NMR in CD<sub>3</sub>OD for compound **2**. Figure S15. COSY in CD<sub>3</sub>OD for compound 2. Figure S16. HSQC in CD<sub>3</sub>OD for compound 2. Figure S17. HSQC-2 in CD<sub>3</sub>OD for compound 2. Figure S18. HMBC in CD<sub>3</sub>OD for compound 2. Figure S19. HMBC-2 in CD<sub>3</sub>OD for compound 2. Figure S20. HR-TOF-MS in MeOH for compound 1. Figure S21. HR-TOF-MS in MeOH for compound 2.



**Figure S1.** <sup>1</sup>H NMR in CD<sub>3</sub>OD for compound **1**.

**Figure S2.** <sup>1</sup>H NMR-2 in CD<sub>3</sub>OD for compound **1**.





**Figure S3.** <sup>13</sup>C NMR in CD<sub>3</sub>OD for compound **1**.

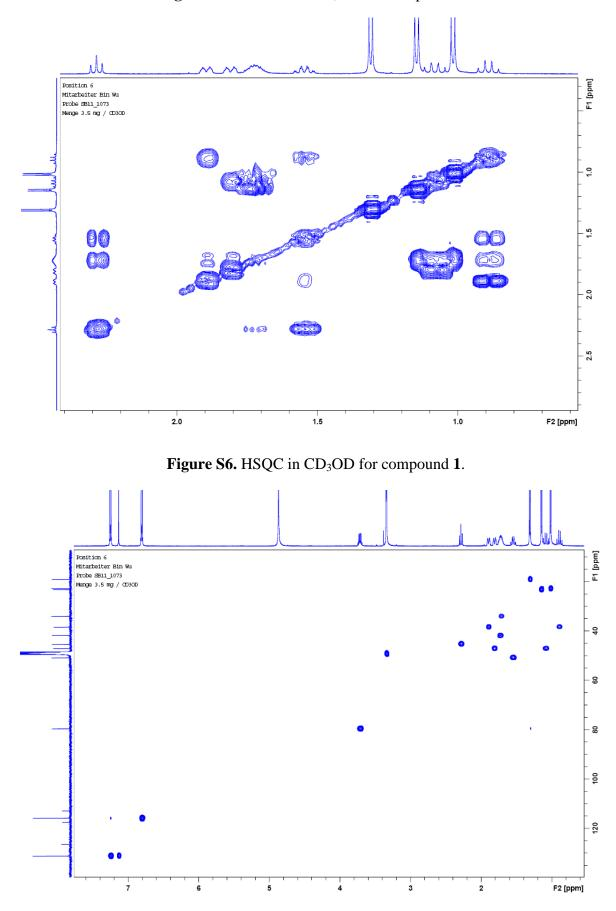


Figure S5. COSY-2 in CD<sub>3</sub>OD for compound 1.

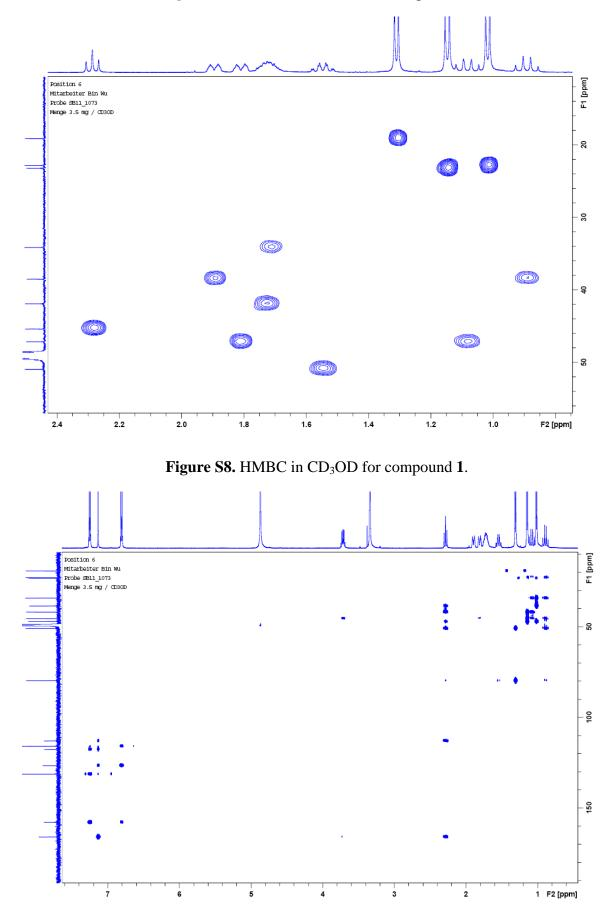


Figure S7. HSQC-2 in CD<sub>3</sub>OD for compound 1.

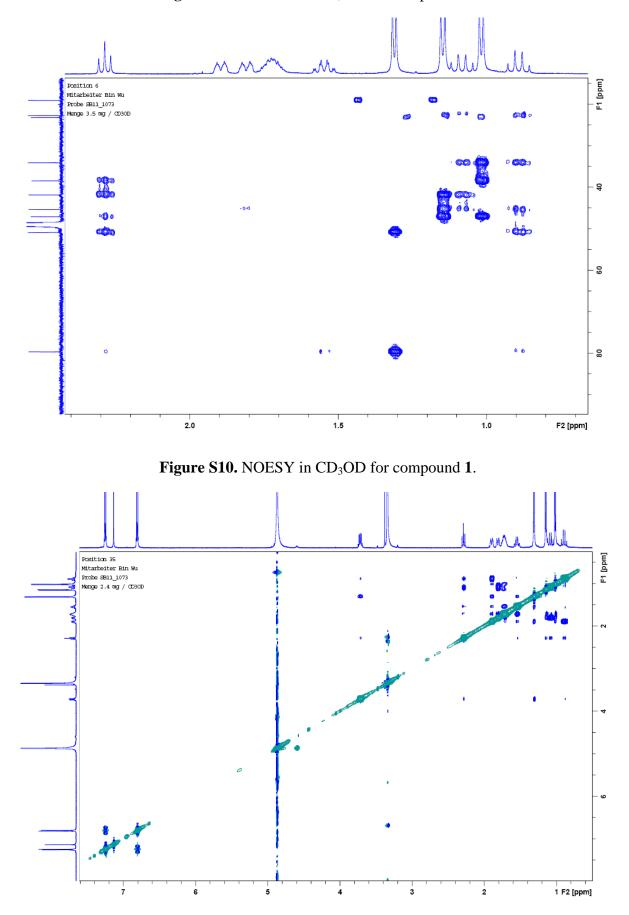


Figure S9. HMBC-2 in CD<sub>3</sub>OD for compound 1.

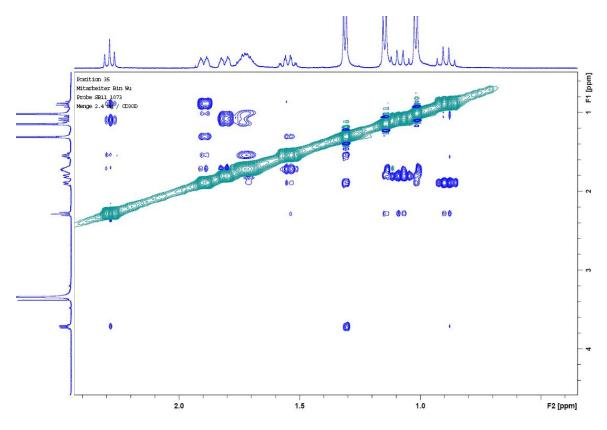
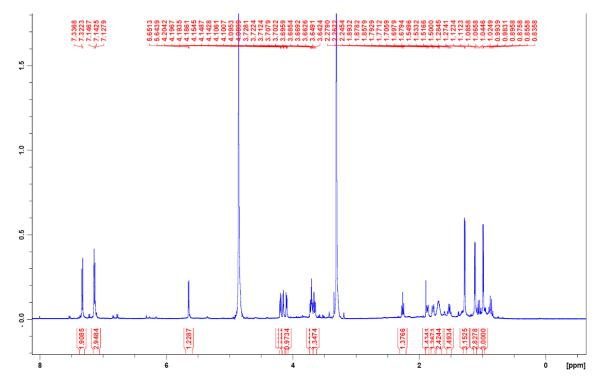
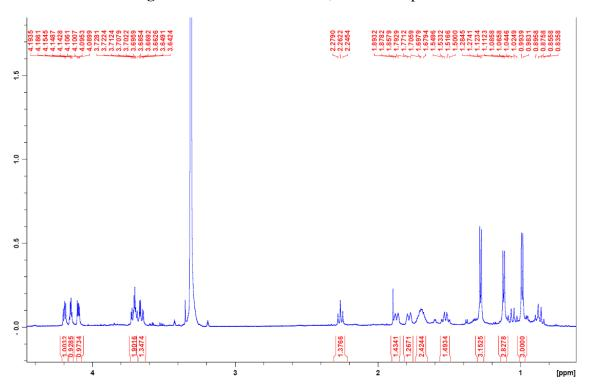


Figure S11. NOESY-2 in CD<sub>3</sub>OD for compound 1.

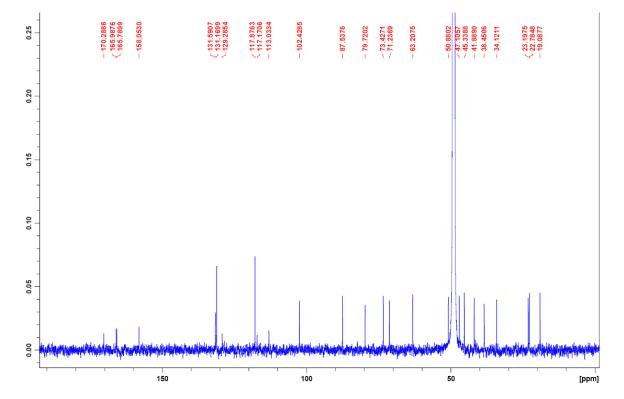






**Figure S13.** <sup>1</sup>H NMR-2 in CD<sub>3</sub>OD for compound **2**.

**Figure S14.** <sup>13</sup>C NMR in CD<sub>3</sub>OD for compound **2**.



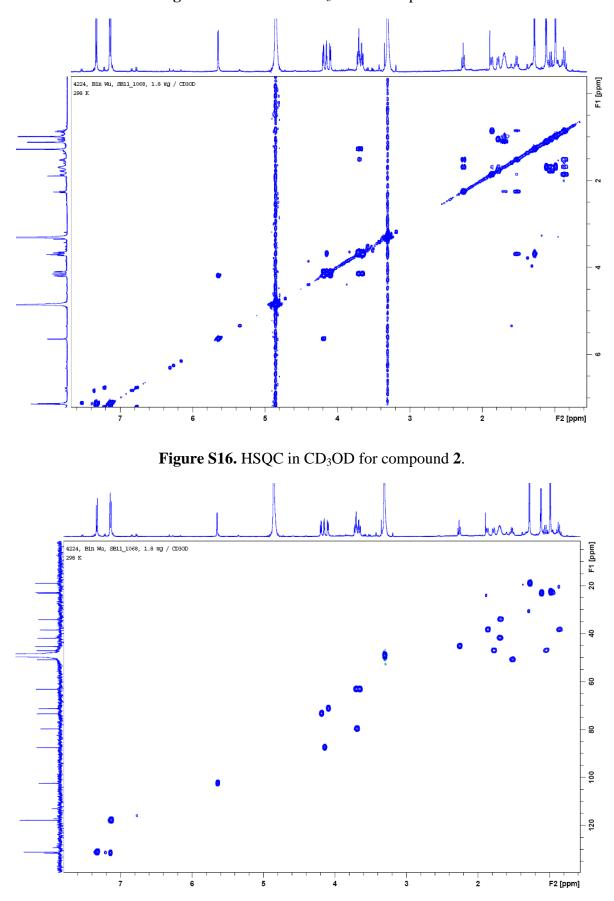
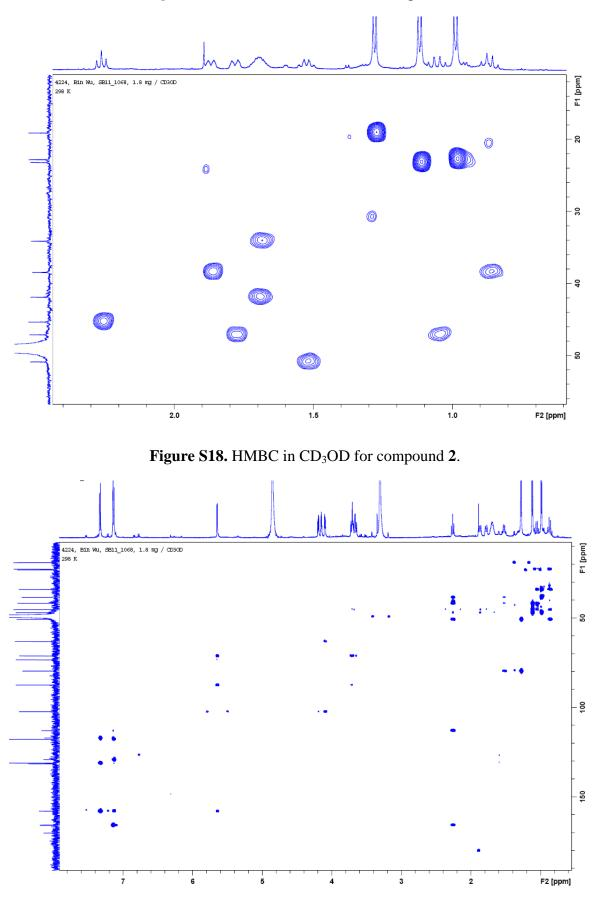


Figure S15. COSY in CD<sub>3</sub>OD for compound 2.



**Figure S17.** HSQC-2 in CD<sub>3</sub>OD for compound **2**.

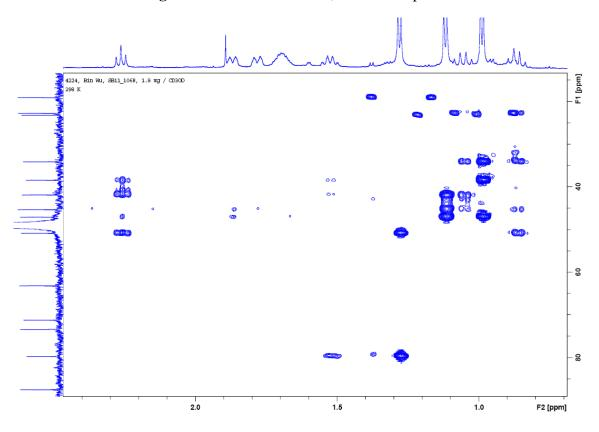
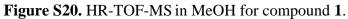
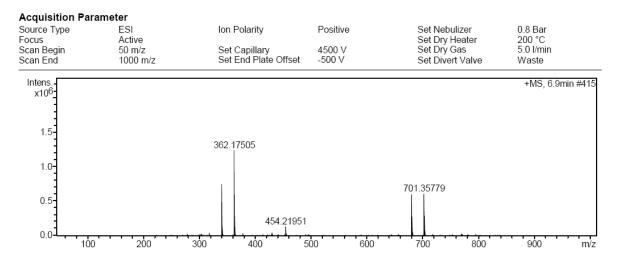
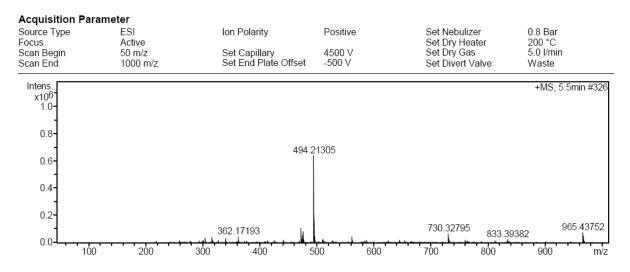


Figure S19. HMBC-2 in CD<sub>3</sub>OD for compound 2.







## Figure S21. HR-TOF-MS in MeOH for compound 2.

© 2014 by the authors; licensee MDPI, Basel, Switzerland. This article is an open access article distributed under the terms and conditions of the Creative Commons Attribution license (http://creativecommons.org/licenses/by/3.0/).