



Supplementary Materials: Investigation of Fugitive Aerosols Released into the Environment during High Flow Therapy

James A. McGrath, Ciarraí O'Toole, Gavin Bennett, Mary Joyce, Miriam A. Byrne and Ronan MacLoughlin




Figure S1. A photograph highlighting the physical setup for the paediatric nasal cannula set up.

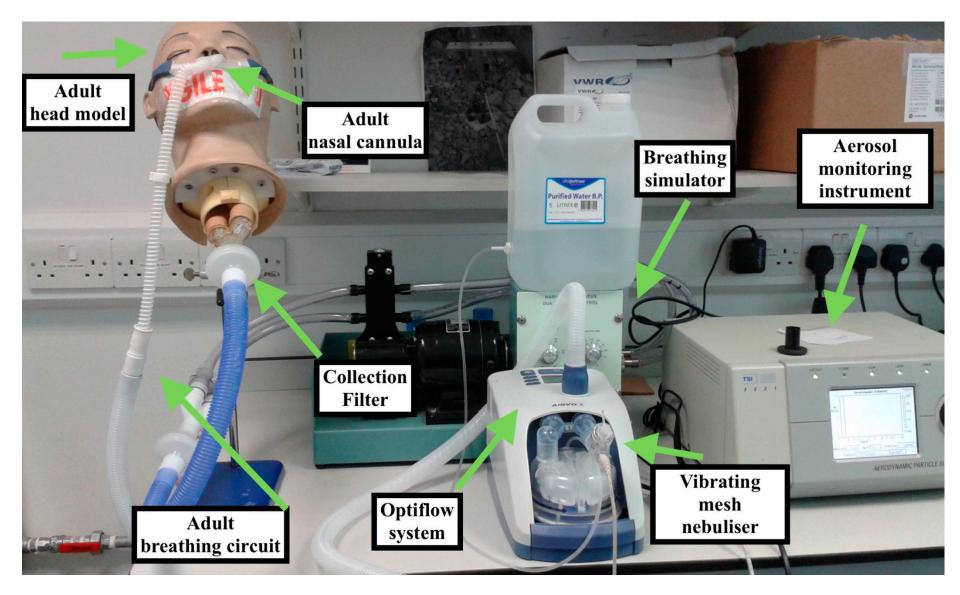


Figure S2. A photograph highlighting the physical setup for the adult nasal cannula set up.




Figure S3. A photograph highlighting the physical setup for the adult and paediatric tracheotomy set up.