Supplementary Materials: Core-Shell Beads as Microreactors for Phylogrouping of *E. coli* Strains

Lena Gorgannezhad, Kamalalayam Rajan Sreejith, Melody Christie, Jing Jin, Chin Hong Ooi, Mohammad Katouli, Helen Stratton and Nam-Trung Nguyen

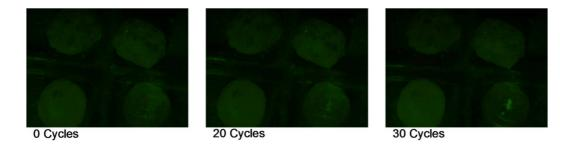


Figure S1. Photographs of one set of the beads during thermal cycling.

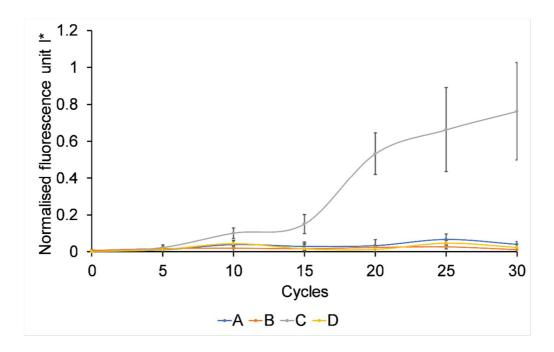


Figure S2. Reproducibility test of amplification for an unknown *E. coli* strain using core shell beads.

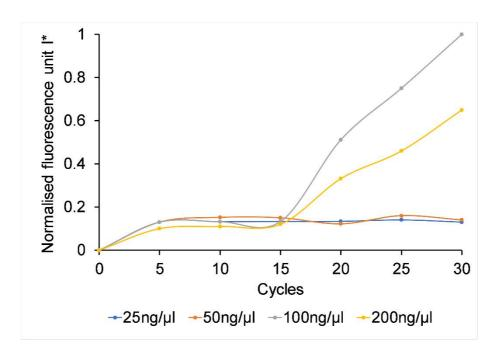


Figure S3. Sensitivity test of amplification for one unknown *E. coli* strain with different concentrations using core shell beads.