Supplementary Material

Effect of homochirality of dipeptide to polymers' degradation

Xinqiang Xu 1,2, Fuyan He 1,2, Wenke Yang 1,2 and Jinshui Yao 1,2*

- ¹ School of Materials Science & Engineering, Qilu University of Technology (Shandong Academy of Sciences), Jinan 250353, China; xu_xin_qiang@163.com (X.X.); hefuyan555@163.com (F.H.); wkyang@qlu.edu.cn (W.Y.)
- 2 Shandong Provincial Key Laboratory of Processing & Testing Technology of Glass and Functional Ceramics, Jinan 250353, China
- * Correspondence: yaojsh@qlu.edu.cn

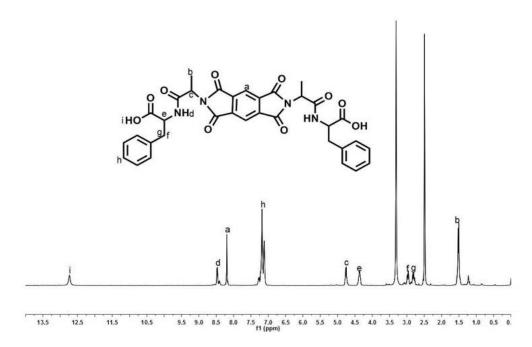


Figure S1: Representative ¹H NMR spectrum of monomers.

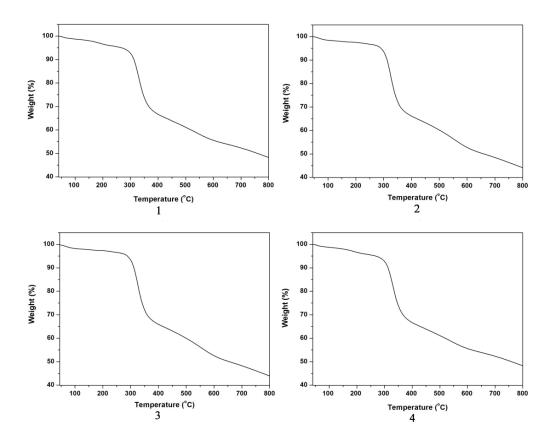


Figure S2: TGA graphs of PAI 1-4.

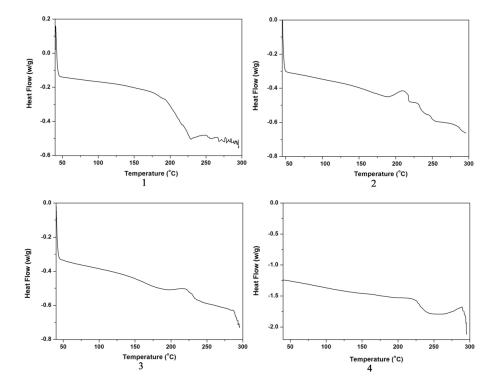


Figure S3: DSC graphs of PAI 1-4.

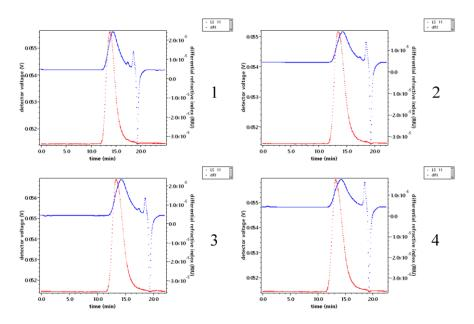


Figure S4: GPC graphs of PAI 1-4 after degradation.