Appl. Sci. 2018, 8, 762 S1 of S3

Supplementary Materials: Application of [Pt(II)(Tetra-Tert-Butylsalophen)] Complex within Organic Devices: Deep Red Emission, Bistable Light-Emitting Diodes and Operational Stability

Benoît Blondel ^{1,2}, Anaïs Colin¹, Manuel Lopes ¹, Fabienne Alary ³, Georges Zissis ¹, Isabelle Sasaki ² and Cédric Renaud ^{1,*}

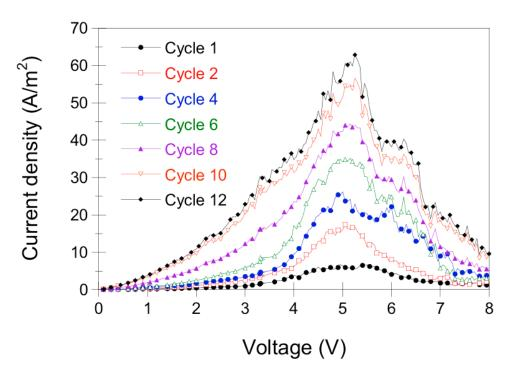


Figure S1. indicated the evolution of NDR peak after several positive sweeping cycles (from 0 to +14 V). Positive poling procedure consists in performing several sweeping voltage cycles from 0 to +14 V, till the intensity of the current peak tends to saturate.

Appl. Sci. 2018, 8, 762 S2 of S3

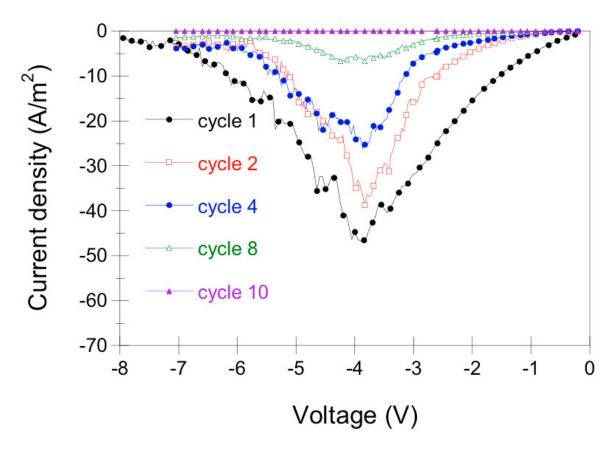


Figure S2. Evolution of NDR peak after several negative sweeping cycles (from 0 to -14 V). Negative poling procedure consists in performing several sweeping voltage cycles from 0 to -14 V, till the intensity of the current peak is lower than 10 mA/m^2 .

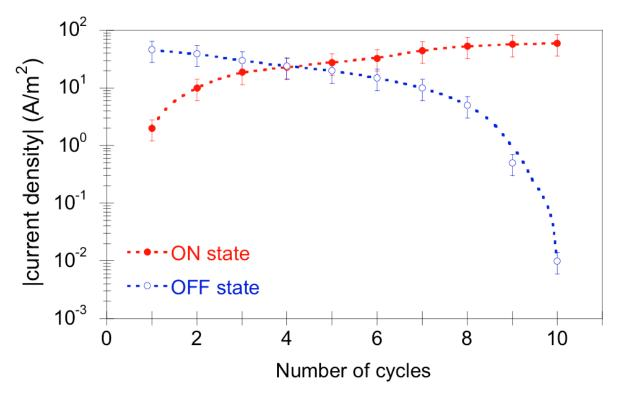


Figure S3. Variation of the current density (in ON and OFF state) versus the number of sweeping voltage cycles. The current density was measured for an applied voltage of +/-5 V.

Appl. Sci. 2018, 8, 762 S3 of S3

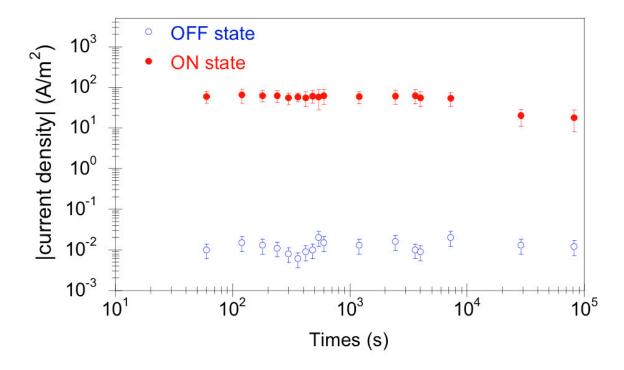


Figure S4. Retention time of both ON and OFF states measured at room temperature by applying constant voltage of 5 V. The current densities of both states (JoN and JoFF) do not show significant degradation after 10^4 s.