



Supplementary Information

A Critical Comparison between Flow-through and Lateral Flow Immunoassay Formats for Visual and Smartphone-based Multiplex Allergen Detection

Georgina M.S. Ross 1,*, Gert IJ. Salentijn 1,2 and Michel W.F. Nielen 1,2

- ¹ Wageningen Food Safety Research, Wageningen University & Research, P.O Box 230, 6700 AE Wageningen, The Netherlands
- ² Wageningen University, Laboratory of Organic Chemistry, Helix Building 124, Stippeneng 4, 6708 WE Wageningen, The Netherlands
- * georgina.ross@wur.nl

Table of Contents

| Figure S1: Calibration range for multiplex flow-through assays using passive and active flow |
|------------------------------------------------------------------------------------------------------------------------|
| Figure S2: Calibration range for multiplex flow-through assay optimization: sample aspirations |
| Figure S3: Calibration range for lateral flow immunoassay with test line configuration: hazelnut peanut, control (HPC) |
| Figure S4: Calibration range for smartphone analysis of hazelnut, peanut, control (HPC) lateral flow immunoassay |
| Figure S5: Calibration curves for smartphone analysis of lateral flow immunoassays using background subtraction4 |
| Figure S6: Calibration curves for smartphone analysis of active flow-through immunoassay |
| Figure S7: Optimized lateral flow immunoassay calibration curve in spiked matrix extrac |
| Table S1: Ingredient and allergen information for the 20 varieties of biscuit used for matrix experiments |

Biosensors 2019, 9, 143 2 of 7




Figure S1. Calibration range for multiplex flow-through assays using (A) passive and (B) active flow. For control outlined in red (C), hazelnut outlined in dark blue (H) and peanut outlined in light blue (P). Assays tested in Total Hazelnut Protein (THP) and Total Peanut Protein (TPP) spiked into Running Buffer (RB; 0–1000 ppm in A and 0–100 ppm in B). Membranes were manually spotted with 0.5 μ L of primary antibody (1 mg/mL). Eye icons are used to denote the lowest concentration of TPP or THP the assays are readable by naked eye, but difficult to capture on a smartphone camera.




Figure S2. Calibration range for multiplex flow-through assay optimization: sample aspirations. Active flow-through assays tested in 10 ppm Total Hazelnut Protein (THP) and Total Peanut Protein (TPP) spiked into Running Buffer (RB) with 1 (A), 5 (B) and 10 (C) aspirations. The control region is outlined in red (C), the hazelnut region in dark blue (H) and the peanut region in light blue (P). There is an increase in surface wetting with the increasing number of aspirations.




Figure S3. Calibration range for lateral flow immunoassay with test line configuration: hazelnut, peanut, control (HPC). The strips were tested with Total Hazelnut Protein (THP) and Total Peanut Protein (TPP) spiked into the Running Buffer (RB) in decreasing concentration. Where C represents the control line, P the peanut line and H the hazelnut line, and the eye icon represents the visual LOD,

Biosensors 2019, 9, 143 3 of 7

which is not as clearly readable in the smartphone image. (A) tested in 1 μ L of sample in 99 μ L of RB (B) tested in 25 μ L of sample in 75 μ L of RB.

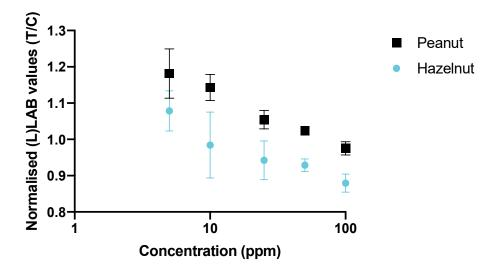
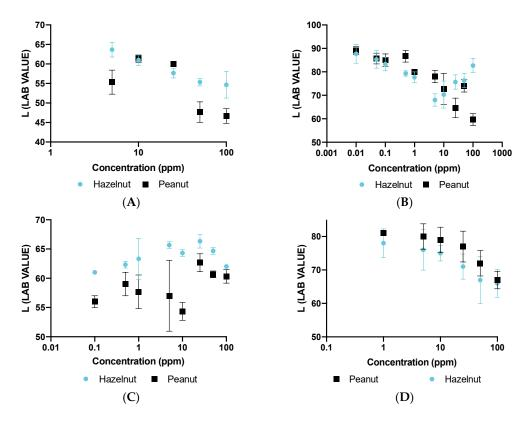


Figure S4. Calibration range for smartphone analysis of hazelnut, peanut, control (HPC) lateral flow immunoassay. Smartphone (Huawei P20) analysis, where normalized L (LAB) values (test line intensity/control line intensity; T/C) are plotted as a function of the concentration (100–5 ppm) Total Hazelnut Protein (THP) and Total Peanut Protein (TPP) spiked into Running Buffer (RB) (1 μ L of the given dilution was diluted in 99 μ L of RB). Error bars represent the standard deviation (n = 3). For experimental details, see the full manuscript.



Biosensors 2019, 9, 143 4 of 7

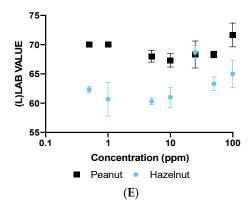


Figure S5. Calibration curves for smartphone analysis of lateral flow immunoassays using background subtraction. Smartphone (Huawei P20) analysis for lateral flow immunoassay Peanut Hazelnut Control (PHC) and Hazelnut Peanut Control (HPC) assays, plotted as a function of the concentration of Total Hazelnut Protein (THP) and Total Peanut Protein (TPP) spiked into Running Buffer (RB) (100–0.05 ppm). Where LAB values are obtained by subtraction of the background nitrocellulose values from the test lines. (**A**) PHC in 1 μL sample: 99 μL Running Buffer (RB) (**B**) PHC in 25 μL sample: 75 μL RB (**C**) PHC in 75 μL sample: 25 μL RB (**D**) HPC in 1 μL sample and 99 μL RB (**E**) HPC in 25 μL sample: 75 μL RB. Error bars represent the standard deviation (n = 3). For experimental details, see the full manuscript.

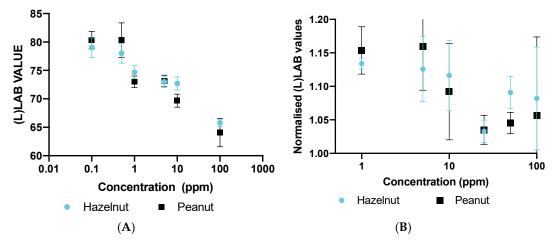


Figure S6. Calibration curves for smartphone analysis of active flow-through immunoassay. Smartphone (Huawei P20) analysis of active flow-through immunoassay in a decreasing concentration of Total Hazelnut Protein (THP) and Total Peanut Protein (TPP) spiked in Running Buffer (RB) (100-0.01 ppm) all flow-through assays performed and analyzed in triplicate. (**A**) Analysis performed by subtracting the background reading from test spots. (**B**) Analysis performed by normalizing L (LAB) values (test line intensity/control line intensity; T/C). Error bars represent standard deviation (n = 3) For experimental details, see the full manuscript.

Biosensors 2019, 9, 143 5 of 7




Figure S7. Optimized lateral flow immunoassay calibration curve in spiked matrix extract. Peanut Hazelnut Control (PHC) format Lateral Flow Immunoassay tested in a decreasing concentration (100–0.1 ppm) of Total Hazelnut Protein (THP) and Total Peanut Protein (TPP) spiked in matrix extract. The control region is indicated by C, the hazelnut detection region by H and the peanut detection region by P. (A) PHC using optimized assay under optimized conditions of 25 μ L biscuit matrix extract spiked with THP, and TPP and 75 μ L Running Buffer (RB). (B) PHC using optimized assay using 1 μ L of biscuit matrix spiked with THP, TPP and 99 μ L of RB conditions. For experimental details, see the full manuscript.

Table S1. Ingredient and allergen information for the 20 varieties of biscuit used for matrix extract experiments.

| Sample Number | Ingredients | Allergen Information |
|------------------|-------------------------------------------------------------------------------------------------------------------------------------------------------------------------|------------------------------------------------------------------|
| 1 | Sugar, palm oil, glucose—fructose syrup, salt, raising agents: sodium carbonates, ammonium carbonates | 40% oat flakes, wholegrain wheat flour, wheat flour |
| | | May contain: milk, sesame |
| raisin | Sugar, sunflower oil, glucose–fructose syrup, raising agent (citric acid [E330], sodium | 33% whole wheat flour, 19% wheat flour, 11% wheat flake |
| | carbonate [E500], ammonium carbonate [E503]), salt | Contains: gluten May contain: milk, sesame |
| | | 46% wheat flour, wholemeal wheat flour, oat flake |
| 3 | Sugar, 15% palm oil, glucose—fructose syrup, salt, raising agent (sodium carbonate [E500]), ammonium carbonate [E503]) | Contains: port gluten, wheat gluten |
| | | May contain: milk, sesame |
| 4 | Sugar, vegetable oil (palm, turnip), glucose syrup, leavening agent (diphosphate [E450], sodium carbonate [E503], mono and diglycerides of fatty acids, esterified with | Oat flake, wheat flour, wholemeal wheat flour, barley malt flour |
| | | Contains: port gluten, wheat gluten, gluten |

Biosensors 2019, 9, 143 6 of 7

| | monoacetyl and diacetyl tartaric acid [E472e | |
|----|-----------------------------------------------------------------------------------------------------------------------------------------------------------|---------------------------------------------------------------|
| | molasses, salt cane, salt | May contain: egg, gluten contain cereals, milk, nuts, peanuts |
| | | Gluten and Lactose free |
| 5 | Maize starch, palm fat, cane sugar (16%), maize flour, buckwheat flour (4%), sugar beet syrup, modified tapioca starch, salt, raising agents | Soya flour, soya bran (7%) |
| | (ammonium hydrogen carbonate, sodium | Contains: soy |
| | hydrogen carbonate) | May contain: lupin |
| | , | , 1 |
| 6 | Sugar, palm oil, salt, glucose–fructose syrup, | Wheat flour |
| | raising agent, (sodium carbonate [E500], ammonium carbonate [E503]), natural flavor | Contains: wheat gluten |
| | []// | May contain: milk, sesame |
| | | Wheat flour, butter (26%), free- range eggs |
| 7 | Corn starch, vanilla (sugar, corn starch, vanilla extract), sea salt, raising agent: ammonium carbonates | Contains: wheat gluten, milk, eggs |
| | | May contain: soy, almonds, cashews, hazelnut |
| 8 | Wheat flour, Sugar, palm oil, salt, glucose— fructose syrup, raising agent, (ammonium | Contains: wheat gluten |
| O | carbonate [E503]), natural flavor | May contain: milk, sesame |
| | Maize starch, butter (milk), palm fat, sugar, maize flour, maize starch, sugar beet syrup, | Gluten free |
| 9 | modified tapioca starch, salt, whole milk powder, emulsifier (mono- and diacetyl tartaric | Contains: milk, eggs |
| | acid) raising agents (ammonium hydrogen carbonate, sodium hydrogen carbonate) | May contain: soya, lupin |
| | Maize starch, maize flour, vegetable margarine [vegetable fats and oils (palm, palm kernel, rape seed)] water, salt emulsifier: mono- and | Gluten free |
| 10 | diglycerides of fatty acids (E471); natural flavoring, maltodextrin, modified tapioca | Soya protein, soya flour |
| 10 | starch, sea salt, 2% rice syrup, raising agents: ammonium hydrogen carbonate (E503ii), | Contains: soya |
| | sodium bicarbonate (E500ii); glucose. Syrup, yeast emulsifier, citric acid, maize starch | May contain: lupin |
| | Sugar, palm oil, glucose–fructose syrup, salt, | 65% oat flakes, barley malt extract |
| 11 | raising agents: sodium carbonates, ammonium carbonates | Contains: gluten |
| | | May contain: sesame seeds, milk |
| | Sugar nalmoil glucoso-fructoso symun calt | 65.5% wheat flour, lactose (milk), lecithin (soya) |
| 12 | Sugar, palm oil, glucose—fructose syrup, salt, raising agents: sodium carbonates, ammonium carbonates, emulsifier lecithin, antioxidant: sodium disulfite | Contains: wheat gluten, milk, soy |
| | | May contain: sesame seed |
| 13 | Sugar, vegetable oil (palm), glucose syrup, raising agents (sodium carbonates, disodium | Wheat flour, lactose and milk proteins |
| | | |

Biosensors **2019**, 9, 143

| | diphosphate, ammonium carbonates), salt, aromas | Contains: gluten, milk |
|----|-----------------------------------------------------------------------------------------------------------------------------|------------------------------------------------------------------------------------------------------------------------|
| | | May contain: egg, soya, sesame seed |
| | | 40% oat flakes, 18% wholemeal |
| | Curan malma ail impromos augus armus aalt | wheat flour |
| 14 | Sugar, palm oil, inverse sugar syrup, salt, raising agent, (sodium carbonate [E500], ammonium [E503]) | Contains: oat gluten, wheat gluter |
| | | May contain: milk, sesame |
| 15 | Gluten free oat flakes 42%, sugar, gluten free oatmeal 17%, vegetable oil (palm), partially | Gluten free |
| | inverted sugar syrup, raising agent (sodium carbonates), salt | May contain: milk, egg, soya |
| | | 48% wheat flour, 14% whole wheat |
| | Palm oil, sugar, inversion syrup, salt, raising | flour |
| 16 | agents: sodium carbonates, citric acid, ammonium carbonates | Contains: wheat gluten |
| | | May contain: sesame seed, milk |
| | | Wheat flour, milk powder |
| 17 | Sugar, palm oil, glucose syrup, raising agents (sodium carbonates, disodium diphosphate, ammonium carbonates), salt, aromas | Contains: wheat gluten, milk |
| | uninomani carbonacesy, sarty aromas | May contain: egg, soya |
| | Sugar, 10% palm oil, glucose–fructose syrup, | 40% wheat flour, wholemeal whea flour, oat flake |
| 18 | | |
| 18 | salt, raising agent (sodium carbonate, ammonium carbonate) | Contains: gluten, wheat gluten |
| 18 | | Contains: gluten, wheat gluten May contain: milk, sesame seeds |
| 18 | | May contain: milk, sesame seeds |
| 18 | ammonium carbonate) Sugar, palm oil, salt, glucose—fructose syrup, raising agents: sodium carbonates, ammonium | |
| | ammonium carbonate) Sugar, palm oil, salt, glucose–fructose syrup, | May contain: milk, sesame seeds 60% oat flakes, barley malt extract |
| | ammonium carbonate) Sugar, palm oil, salt, glucose—fructose syrup, raising agents: sodium carbonates, ammonium | May contain: milk, sesame seeds 60% oat flakes, barley malt extract Contains: gluten |
| | ammonium carbonate) Sugar, palm oil, salt, glucose—fructose syrup, raising agents: sodium carbonates, ammonium | May contain: milk, sesame seeds 60% oat flakes, barley malt extract Contains: gluten May contain: sesame seeds, milk |

^{*}See manuscript for full details.