



The Promise of Turning Induced Deformation Process for Synthesizing Magnesium Based Materials with Superior Mechanical Response

Michael Johanes and Manoj Gupta *

Department of Mechanical Engineering, 9 Engineering Drive 1, National University of Singapore, Singapore 117575, Singapore; michael.johanes@u.nus.edu

* Correspondence: mpegm@nus.edu.sg; Tel.: +65-6516-6358

Abstract: In recent times, an alternative synthesis pathway involving severe plastic deformation for Mg-based materials has been explored involving the generation of turnings according to a set of machining parameters and cold compaction into billets followed by hot extrusion. This is known as the turning induced deformation (TID) method and has shown potential to alter the properties of resulting Mg-based materials for the better, not to mention economic benefits arising from this processing method. This work summarizes exploratory efforts involving this method for synthesis of Mg-based materials. The TID method resulted in overall superior properties compared to conventional processing methods, while two distinct parameters (high depth of cut and low cutting speed) were found to have significant positive influence on the final material properties, and as such are considered to be suitable basis on which further exploratory work in this field may be conducted.

check for updates

Citation: Johanes, M.; Gupta, M. The Promise of Turning Induced Deformation Process for Synthesizing Magnesium Based Materials with Superior Mechanical Response. *Technologies* 2021, *9*, 69. https:// doi.org/10.3390/technologies9040069

Academic Editor: Paolo Veronesi

Received: 25 August 2021 Accepted: 17 September 2021 Published: 22 September 2021

Publisher's Note: MDPI stays neutral with regard to jurisdictional claims in published maps and institutional affiliations.



Copyright: © 2021 by the authors. Licensee MDPI, Basel, Switzerland. This article is an open access article distributed under the terms and conditions of the Creative Commons Attribution (CC BY) license (https:// creativecommons.org/licenses/by/ 4.0/). Keywords: magnesium; turning; processing; strength; recycling; deformation

1. Introduction

As a lightweight structural metal, magnesium (Mg) and its alloys have found applications in the engineering and biomedical industries [1,2]. Mg-based materials are also very suitable for machining [3]. Advantages in this regard include lower power consumption, longer tool life, and better surface finishes for a given set of conditions. For these reasons, machining is a commonly employed processing method for Mg-based materials [4].

However, the machining process (which is subtractive in nature) invariably results in generation of swarf (turnings). These would normally then be discarded or re-melted to recycle the magnesium, which presents additional energy costs and material wastage [5,6]. Thus, it is of economic importance that any possible energy and material savings be introduced into the process flow.

Given that primary production of Mg consumes a minimum of 35 kWh/kg while remelting of Mg scrap/turnings only consumes 3 kWh/kg [7], the already-large energy savings potential of recycling Mg can be increased even further by usage of direct recycling which does not need any form of remelting, with implications of even larger energy savings considering global primary production of Mg in 2020 exceeded 1 million metric tons [8]. With regards to automobiles, it was also found that a 10% reduction in weight resulted in 5.5% better fuel economy [9], further providing justification in utilization of Mg materials as structural members not just for their engineering properties, but also associated cost and energy savings in use and recycling.

Swarf recycling is a well-explored concept, and thus far, efforts into recycling of Mg swarf and scrap have been documented. However, as Mg is used as an alloying metal in conjunction with other metals such as aluminum (Al), most recycling efforts are focused on remelting scrap/swarf or electrolysis [7,10]. There is some work done on solid-state

recycling of swarf/scrap material of metals such as Al and copper, with findings of energy savings and acceptable resulting material properties [9,11,12].

For Mg materials, previous work with solid-state recycling involved Mg alloys with methods such as rheo-diecasting (RDC) utilizing both primary alloy ingots and diecast scrap [13], blow-forming [14], extrusion of runner scrap [15] and turnings [16], as well as a study regarding the effect of recycled turning/chip sizes on the mechanical properties of the subsequent extruded Mg alloy [17].

While the resulting recycled Mg products from these studies show acceptable and even improved mechanical properties (especially with regards to tensile strength and in some cases, ductility), these solid-state recycling efforts only concerned Mg alloys and did not explore possibilities involving Mg nanocomposites or other novel materials. In addition, these prior efforts did not indicate plastic deformation on the recycled turnings as a factor in strengthening of the materials.

As the primary focus was on the feasibility and mechanical properties of solid-state recycled Mg scraps/turnings rather than systematic attempts at creating and optimizing a new processing method and its effects on a wider range of properties (such as ignition resistance, damping performance, etc.), the aforementioned works concerning recycling Mg alloy turnings also did not disclose the machining parameters used in generating the turnings.

These factors provided impetus for recent, systematic, and more comprehensive study involving direct utilization of the Mg-material turnings (which underwent plastic deformation in the process) according to documented, fixed machining parameters and cold-compressing them into billets, which were then hot-extruded in the same fashion as conventional machined billets. This was coined as the turning-induced deformation (TID) method and was applied not to just Mg alloys, but also to other lightweight Mg materials such as nanocomposites [18]. This paper summarizes the most recent works on Mg materials utilizing this method.

2. TID Methodology

As the generated turnings are obtained by localized plastic deformation on the Mgmaterial surface arising from the cutting motion [19], the TID method, apart from its energy savings, also has potential to alter and improve the properties of Mg materials based on existing knowledge surrounding processing of Mg using severe plastic deformation (SPD) techniques [17,20,21], where the extent of deformation during processing imparts superplastic properties on the material. Historically, this has been performed at higher temperatures such as the equal channel angular pressing (ECAP) process as well as at lower temperatures with the high-pressure torsion (HPT) method [22], thus providing a basis for TID as a new SPD method utilizing pre-deformed Mg materials (turnings) at lower temperatures as an extension of primary processing as seen in Figure 1 below:

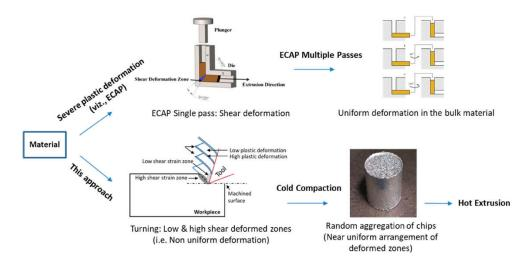


Figure 1. Comparison between ECAP as an existing SPD technique and the newly-explored TID processing method as a new SPD technique [18].

Mg materials in their bulk form are first cast into ingots using the disintegrated melt deposition method [23] to form the basis for this processing method. The resulting cast ingot then has its surfaces machined off to eliminate surficial contaminants. Turnings were then machined off the ingot using a lathe, which show apparent plastic deformation zones across the surfaces as in Figure 2 below:

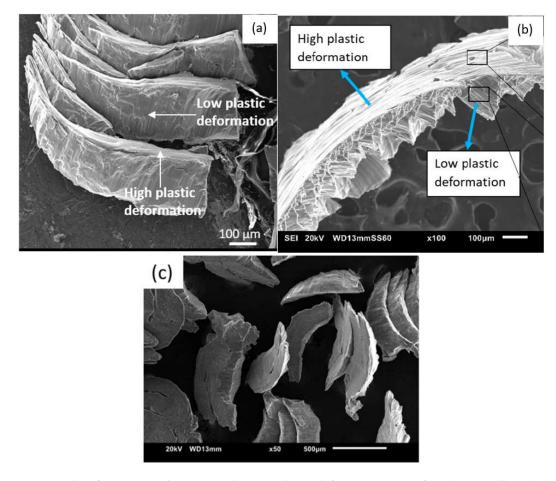
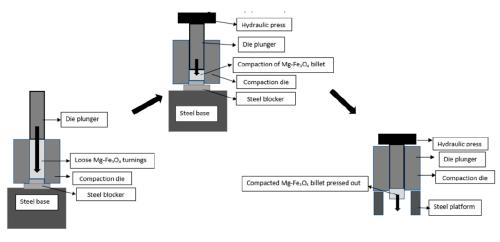


Figure 2. Micrographs of Mg-material turnings, showing plastic deformation zones for (**a**) AZ91 alloy, (**b**) Mg/Fe₃O₄ nanocomposites, and (**c**) ZK60 alloy. [18,24,25].

It is of note that in this case, dry machining was done to generate the turnings, owing to the excellent machinability of Mg [26], ensuring that no additional decontamination or separation steps were required during consolidation of turnings, thus increasing the economic viability of this processing method. The turnings were stored such that contamination and oxidation were minimized.

As the TID method is also intended to improve material properties, for any given material, parameters that may be adjusted such as depth of cut (DOC), cutting speed, and feed speed [27] are first selected, and kept constant for each set of turnings associated with each Mg material. Once sufficient loose turnings have been collected and gathered, they were then compressed into billets as in Figure 3 below:



Loose turnings before compaction

Extraction of compacted billet

Figure 3. Schematic of turning compaction into TID billets [24].

The resulting compacted billets then undergo secondary processing (soaking for homogenization and hot extrusion) to obtain rods suitable for characterization, much in the same manner as with conventional machined billets. It should also be noted that the TID billets were synthesized without need for sintering, which further lowers the associated energy and production costs and thus increases the economic potential of this method.

For each material studied, conventional processing benchmarks were obtained by conventionally machining a billet from these ingots, followed by soaking and hot extrusion into sample rods under the same conditions as the TID billets. These sample rods were then also processed for characterization and quantification of material properties.

3. Results

Results and properties of Mg materials from previous works [18,24,25] concerning the TID method were consolidated and discussed in this review.

3.1. TID Effect on Porosity

As the TID method results in materials synthesized from compacted turnings, the resultant materials also had higher porosity than equivalent materials synthesized conventionally [12]. The increase in porosity due to the TID method is caused by presence of voids and pores within the resulting materials, consistent with findings in previous works related to recycling of Al turnings [12]. This can be mitigated by appropriate selection of machining parameters during turning generation, namely, with higher DOCs and lower cutting speeds, as seen in the following Table 1:

Material	Fabrication Method	Theoretical Density (g/cc)	Experimental Density (g/cc)	Porosity (%)
AZ91_AR	Conventional	1.835	1.816	1.06
AZ91_0.5DOC	TID (0.5 mm DOC)	1.835	1.815	1.10
AZ91_1DOC	TID (1.0 mm DOC)	1.835	1.812	1.27
AZ91_1.5DOC	TID (1.5 mm DOC)	1.835	1.817	1.02
Mg/1Fe ₃ O ₄ DMD	Conventional	1.77	1.76 ± 0.00	0.56
Mg/2Fe ₃ O ₄ DMD	Conventional	1.81	1.78 ± 0.01	1.66
Mg/3Fe ₃ O ₄ DMD	Conventional	1.84	1.79 ± 0.02	2.72
Mg/1Fe ₃ O ₄ TID	TID (one set of parameters)	1.77	1.75 ± 0.01	1.13
Mg/2Fe ₃ O ₄ TID	TID (one set of parameters)	1.81	1.76 ± 0.02	2.76
Mg/3Fe ₃ O ₄ TID	TID (one set of parameters)	1.84	1.77 ± 0.02	3.81
ZK60_AR	Conventional	1.83	1.825 ± 0.002	0.26
ZK60_HS	TID (high cutting speed)	1.83	1.807 ± 0.025	1.23
ZK60_MS	TID (medium cutting speed)	1.83	1.816 ± 0.007	0.77
ZK60_LS	TID (low cutting speed)	1.83	1.822 ± 0.005	0.4

Table 1. Density and porosity values of Mg materials undergoing both conventional and TID method processing [18,24,25].

3.2. TID Effect on Ignition Resistance

The resultant increase in porosity is linked with lower ignition temperature (and hence resistance) due to higher exposed material surface area for oxidation [25,28]. Hence the ignition temperatures of TID materials as measured using a thermo gravimetric analyzer (TGA) are generally lower with higher porosity compared to conventionally-processed Mg materials seen in Table 2 below:

Table 2. Ignition temperatures of Mg materials undergoing both conventional and TID method processing [24,25].

Material	Fabrication Method	Ignition Temperature (°C)
Mg/1Fe ₃ O ₄ DMD	Conventional	630.6
Mg/2Fe ₃ O ₄ DMD	Conventional	635.0
Mg/3Fe ₃ O ₄ DMD	Conventional	635.2
Mg/1Fe ₃ O ₄ TID	TID (one set of parameters)	625.4
Mg/2Fe ₃ O ₄ TID	TID (one set of parameters)	633.1
Mg/3Fe ₃ O ₄ TID	TID (one set of parameters)	632.2
ZK60_AR	Conventional	556
ZK60_HS	TID (high cutting speed)	521
ZK60_MS	TID (medium cutting speed)	528
ZK60_LS	TID (low cutting speed)	544

As seen in Table 2 above, while the TID method does result in lower ignition temperature compared to conventionally-processed Mg materials, it is also seen that lower cutting speeds resulted in higher ignition temperatures, indicating that this parameter can be used to mitigate the adverse impact on ignition resistance.

3.3. TID Effect on Damping Performance

The increased porosity of the TID method has brought a benefit in terms of material damping performance; TID materials were found to have higher damping capacities as shown in Table 3 below. This is due to the presence of air gaps within the TID materials [29], and this effect has also been observed in works concerning porous magnesium materials [30,31] as well as spray-formed alloys [32]. It is also noted that for TID materials, no significant differences in elastic modulus were observed, indicating that the materials retained their stiffness, which is of importance in engineering/structural applications:

Material	Fabrication Method	Damping Capacity (×10 ⁻⁶)	Elastic Modulus (GPa)
Mg/1Fe ₃ O ₄ DMD	Conventional	410 ± 48	49.58
Mg/2Fe ₃ O ₄ DMD	Conventional	673 ± 179	46.92
Mg/3Fe ₃ O ₄ DMD	Conventional	1303 ± 143	46.05
Mg/1Fe ₃ O ₄ TID	TID (one set of parameters)	453 ± 27	48.70
Mg/2Fe ₃ O ₄ TID	TID (one set of parameters)	690 ± 22	46.31
Mg/3Fe ₃ O ₄ TID	TID (one set of parameters)	1735 ± 206	46.85
ZK60_AR	Conventional	99	47.78 ± 0.29
ZK60_HS	TID (high cutting speed)	138	45.21 ± 0.27
ZK60_MS	TID (medium cutting speed)	92	47.98 ± 0.29
ZK60_LS	TID (low cutting speed)	145	46.89 ± 0.28

Table 3. Damping capacities and elastic modulus of Mg materials undergoing both conventional and TID method processing [24,25].

It was observed that while the TID method led to better (higher) damping capacities as a whole, the lowest cutting speeds were found to result in Mg materials with the best overall damping properties, achieved with minimal differences to elastic modulus compared with conventionally-processed counterparts.

3.4. TID Effect on Mechanical Strength

TID-processed Mg materials have been observed to possess superior compressive and fracture strengths without compromising ductility. Considering the role of Mg as a structural metal in many engineering applications, increases in strength without compromising ductility (a well-known shortcoming of Mg) [33] using the TID method enables it to be used as a favorable pathway to generate superior Mg materials in the future as seen in Figure 4 and Table 4 below:

Table 4. Consolidated compressive properties associated with TID Mg materials and their improvement over conventionally-processed materials [18,24,25].

Material	Fabrication Method	0.2% Yield Strength (MPa)	Failure Strain (%)
AZ91_AR	Conventional	207	20.3 ± 1.3
AZ91_0.5DOC	TID (0.5 mm DOC)	275	21.5 ± 3.3
AZ91_1DOC	TID (1.0 mm DOC)	309	20 ± 2.0
AZ91_1.5DOC	TID (1.5 mm DOC)	375	19 ± 3.9
Mg/1Fe ₃ O ₄ DMD	Conventional	75	15.8
$Mg/2Fe_3O_4$ DMD	Conventional	100	16.9
$Mg/3Fe_3O_4$ DMD	Conventional	76	18.9
Mg/1Fe ₃ O ₄ TID	TID (one set of parameters)	99	18.2
Mg/2Fe ₃ O ₄ TID	TID (one set of parameters)	111	18.4
Mg/3Fe ₃ O ₄ TID	TID (one set of parameters)	91	19.1
ZK60_AR	Conventional	284 ± 3	20 ± 0.2
ZK60_HS	TID (high cutting speed)	257 ± 1	20 ± 1.4
ZK60_MS	TID (medium cutting speed)	299 ± 26	22 ± 1
ZK60_LS	TID (low cutting speed)	319 ± 3	21 ± 3

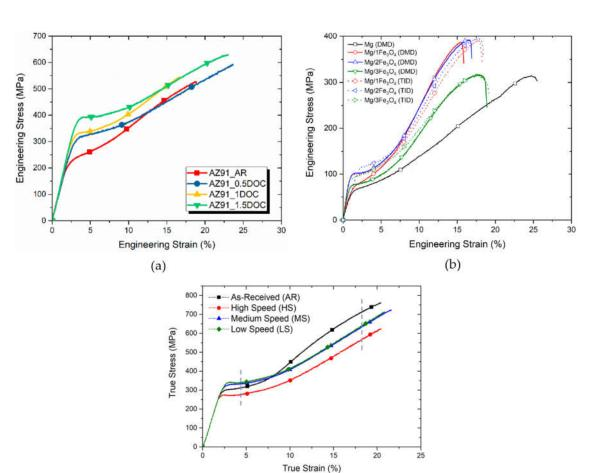


Figure 4. Compressive stress–strain charts associated with TID Mg materials and their improvement over conventionally-processed materials for (**a**) AZ91 alloy, (**b**) Mg/Fe₃O₄ nanocomposites, and (**c**) ZK60 alloy [18,24,25].

(c)

As seen in the Figure 4 and Table 4 above, the TID method has positive influence on the yield strengths of all Mg materials. Notably, for Mg alloys, highest DOCs and lowest cutting speeds were observed to result in Mg materials with the best yield strength, while maintaining the ductility levels associated with the as-received (conventionally-processed) samples. For Mg nanocomposites, while the study was a direct comparison between conventional machining and the TID method with only one set of TID parameters, the TID method resulted in not only improved strength, but also improved ductility with higher failure strains. Such improvements without compromise in ductility thus provide justification for this method in producing Mg materials with superior strengths.

To an extent, these findings align with previous observations involving solid-state recycling of Mg materials, both from scraps as well as machine turnings [14–17] as they exhibit higher mechanical (tensile) strength than conventionally-processed materials. However, with regards to (tensile) ductility, previous efforts involving machine turnings report inferior ductility compared to conventionally-processed counterparts [14,17], citing excessive oxide presence due to contamination as the cause.

Considering that recent TID efforts specifically stored Mg turnings in such a manner as to avoid contamination and oxidation [24,25], and the knowledge that oxide size affects ductility [18], this can explain the difference in reported ductility levels and thus overall material performance.

It was also reported that increases in mechanical strength could be attributed to dispersion of oxide particles from turning surfaces [34], but in absence of a comprehensive

study concerning the effects of oxide particle presence and dispersion on mechanical strength within recycled Mg materials, a definitive conclusion cannot yet be made.

3.5. TID Effect on Microhardness

Another mechanical property positively affected by the TID method is the microhardness. Unlike yield strength, as previously elaborated, this is an indicator of local mechanical behavior of the material. Table 5 below shows the microhardness values of Mg alloys:

Table 5. Average microhardness of Mg materials undergoing both conventional and TID method processing [18,25].

Material	Fabrication Method	Microhardness (HV)
AZ91_AR	Conventional	155 ± 7
AZ91_0.5DOC	TID (0.5 mm DOC)	157 ± 9
AZ91_1DOC	TID (1.0 mm DOC)	166 ± 5
AZ91_1.5DOC	TID (1.5 mm DOC)	185 ± 3
ZK60_AR	Conventional	136 ± 7
ZK60_HS	TID (high cutting speed)	141 ± 6
ZK60_MS	TID (medium cutting speed)	151 ± 9
ZK60_LS	TID (low cutting speed)	157 ± 2

The increased microhardness of TID materials relative to conventionally-processed counterparts conform with prior efforts involving severe plastic deformation processing methods of Mg materials [21], indicating that the TID method was effective in imparting superior microhardness.

With regards to Mg alloys fabricated by the TID method, as with the previous compressive strength observed previously, once again highest DOCs and lowest cutting speeds produced Mg alloys with the highest microhardness values.

3.6. TID Effect on Grain Size

Furthermore, with regards to grain size, the hot extrusion performed on the Mg materials also allows for dynamic recrystallization to occur, resulting in finer (smaller) average grain sizes [35–37]. Previous TID method studies on Mg materials (alloys and nanocomposites) have further reduced the grain sizes compared to conventionally-processed Mg materials undergoing the same hot extrusion process, as in Table 6 below:

Material	Fabrication Method	Average Grain Size (µm)
AZ91_AR	Conventional	3.17 ± 0.86
AZ91_0.5DOC	TID (0.5 mm DOC)	1.82 ± 0.44
AZ91_1DOC	TID (1.0 mm DOC)	1.54 ± 0.43
AZ91_1.5DOC	TID (1.5 mm DOC)	1.27 ± 0.34
Mg/1Fe ₃ O ₄ DMD	Conventional	16 ± 6
Mg/2Fe ₃ O ₄ DMD	Conventional	8 ± 3
Mg/3Fe ₃ O ₄ DMD	Conventional	10 ± 4
Mg/1Fe ₃ O ₄ TID	TID (one set of parameters)	8 ± 2
$Mg/2Fe_3O_4$ TID	TID (one set of parameters)	8 ± 3
Mg/3Fe ₃ O ₄ TID	TID (one set of parameters)	9 ± 3
ZK60_AR	Conventional	0.99 ± 0.47
ZK60_HS	TID (high cutting speed)	1.13 ± 0.45
ZK60_MS	TID (medium cutting speed)	1.05 ± 0.29
ZK60_LS	TID (low cutting speed)	0.89 ± 0.25

Table 6. Average grain sizes of Mg materials undergoing both conventional and TID method processing [18,24,25].

Comparing the findings in Figure 4 and Tables 4–6 above, the smaller grains contribute to multiple desirable outcomes such as grain hardening [38] and higher hardness. The

smaller average grain sizes also correlate with increasing mechanical strength according to the Hall–Petch relationship [39] due to the greater amounts of grain boundary area, increasing the barriers to dislocation propagation [40].

This is also in line with other studies concerning Mg materials which underwent prior deformation including severe plastic deformation as with ECAP and HPT [21,22], uniaxial compaction [17,28], and efforts regarding solid-state recycling of Mg turnings [14–17] exhibiting smaller average grain sizes and higher mechanical strength. Thus, this is yet another finding in favor of TID as a Mg-material processing method.

Within the TID method itself, for Mg alloys highest DOCs and lowest cutting speeds resulted in the finest grain sizes. As for nanocomposites, available work focused on only one set of machining parameters. However, the TID method resulted in markedly finer grains as compared to conventionally-processed nanocomposites. This finding explains the previous observed correlation between machining parameters (highest DOCs and lowest cutting speeds) with superior mechanical properties.

4. Conclusions

Based on published work thus far concerning the TID method, the following conclusions have been observed:

- 1. Turnings generated from machining were viable for direct utilization in further processing to billets, thus increasing the proportion of material utilized following primary processing (casting) relative to conventional processing methods where material beyond specified dimensions is normally machined off and discarded. In addition, this was achieved without use of sintering, resulting in a processing method that confers energy savings as well as reducing Mg-material waste and requirements for a given production volume.
- 2. The TID method consistently produced materials possessing superior properties to that of conventionally processed materials with minimal compromises, opening up the path to synthesis of superior Mg materials. Notably, increased mechanical strength, ductility, microhardness, and damping performance were observed with only minimal compromises in porosity and ignition resistance.
- 3. Machining parameters such as higher DOCs and lower cutting speeds have produced Mg materials with the most desirable properties including low porosity, higher ignition resistance, finer grains, higher mechanical strength and microhardness, as well as damping capacities without significant compromises in ductility, providing a basis for further studies on parameter adjustment and effects on outcomes of TID-processed materials.

These findings show that the TID method is a favorable pathway to synthesis and recycling of Mg materials and is feasible as a basis on which further work on using the TID method may continue. Further work in this field will contribute towards more optimization in terms of economic benefits as well as the pursuit of ever-better Mg materials.

Author Contributions: Conceptualization, M.G.; formal analysis, M.J.; investigation, M.J.; writing original draft preparation, M.J.; writing—review and editing, M.J. and M.G.; supervision, M.G.; All authors have read and agreed to the published version of the manuscript.

Funding: This research was funded by MINISTRY OF EDUCATION, SINGAPORE Tier 1, grant number R-265-000-684-114.

Conflicts of Interest: The authors declare no conflict of interest.

References

- Cao, H.; Pistidda, C.; Riglos, M.V.C.; Chaudhary, A.-L.; Capurso, G.; Tseng, J.-C.; Puszkiel, J.; Wharmby, M.T.; Gemming, T.; Chen, P.; et al. Conversion of magnesium waste into a complex magnesium hydride system: Mg(NH2)2–LiH. *Sustain. Energy Fuels* 2020, 4, 1915–1923. [CrossRef]
- 2. Maier, P.; Hort, N. Magnesium Alloys for Biomedical Applications. Metals 2020, 10, 1328. [CrossRef]
- 3. Akyuz, B. Machinability of Magnesium and Its Alloys. TOJSAT Online J. Sci. Technol. 2011, 1, 31–38.

- 4. Blawert, N.H.C.; Kainer, K.U. Automotive Application of Magnesium and Its Alloys. Trans. Indian Inst. Met. 2004, 57, 397–408.
- 5. Lapovok, R.Y.; Thomson, P.F. Production of dense rod from magnesium swarf for re-melting. *Magnes. Technol.* 2004, *1*, 149–154.
- Bell, R.W.N.; Parker, D.; Baker, K.; Lee, P.; Magnesium Recycling in the EU. Oakdene Hollins. 7 June 2017. Available online: https://cdn.ymaws.com/www.intlmag.org/resource/resmgr/sustainability/FullRprt_EU-Mg-recycling_201.pdf (accessed on 13 August 2021).
- Ditze; Scharf, C. Recycling of Magnesium Alloys. In *Magnesium—Alloys and Technology*; Wiley Online Books: Hoboken, NJ, USA, 2003; pp. 254–278.
- Survey, U.S.G. Mineral Commodity Summaries 2021. In *Mineral Commodity Summaries*; Reston, V.A., Ed.; Report; 2021. Available online: http://pubs.er.usgs.gov/publication/mcs2021 (accessed on 13 August 2021).
- 9. Shamsudin, S.; Lajis, M.A.; Zhong, Z.W. Solid-state recycling of light metals: A review. *Adv. Mech. Eng.* **2016**, *8*, 1687814016661921. [CrossRef]
- Powell IV, A.C.; Pati, S.; Derezinski, S.; Strauss, J.; Pal, U.; Zink, P.; Guan, X. Efficient One-Step Electrolytic Recycling of Low-Grade and Post-Consumer Magnesium Scrap. Metal Oxygen Separation Technologies, Inc., 19 July 2012. Available online: https://www.osti.gov/servlets/purl/1046980 (accessed on 13 August 2021).
- 11. Galanty, M.; Kazanowski, P.; Kansuwan, P.; Misiolek, W.Z. Consolidation of metal powders during the extrusion process. *J. Mater. Process. Technol.* **2002**, *125–126*, 491–496. [CrossRef]
- 12. Chiba, R.; Yoshimura, M. Solid-state recycling of aluminium alloy swarf into c-channel by hot extrusion. *J. Manuf. Process.* 2015, 17, 1–8. [CrossRef]
- 13. Liu, G.; Wang, Y.; Fan, Z. A physical approach to the direct recycling of Mg-alloy scrap by the rheo-diecasting process. *Mater. Sci. Eng. A* **2008**, 472, 251–257. [CrossRef]
- 14. Chino, Y.; Kobata, M.; Shimojima, K.; Hosokawa, H.; Yamada, Y.; Iwasaki, H.; Mabuchi, M. Blow Forming of Mg Alloy Recycled by Solid-State Recycling. *Mater. Trans.* 2004, 45, 361–364. [CrossRef]
- Chino, Y.; Jae-Seol, L.; Nakaura, Y.; Ohori, K.; Mabuchi, M. Mechanical Properties of Mg-Al-Ca Alloy Recycled by Solid-State Recycling. *Mater. Trans.* 2005, 46, 2592–2595. [CrossRef]
- 16. Mabuchi, M.; Kubota, K.; Higashi, K. New Recycling Process by Extrusion for Machined Chips of AZ91 Magnesium and Mechanical Properties of Extruded Bars. *Mater. Trans. JIM* **1995**, *36*, 1249–1254. [CrossRef]
- 17. Wu, S.; Ji, Z.; Zhang, T. Microstructure and mechanical properties of AZ31B magnesium alloy recycled by solid-state process from different size chips. *J. Mater. Process. Technol.* 2009, 209, 5319–5324. [CrossRef]
- Tekumalla, S.; Ajjarapu, M.; Gupta, M. A Novel Turning-Induced-Deformation Based Technique to Process Magnesium Alloys. *Metals* 2019, 9, 841. [CrossRef]
- 19. Ghadbeigi, H.; Bradbury, S.R.; Pinna, C.; Yates, J.R. Determination of micro-scale plastic strain caused by orthogonal cutting. *Int. J. Mach. Tools Manuf.* **2008**, *48*, 228–235. [CrossRef]
- Lapovok, R.; Estrin, Y. 4—Superplasticity in magnesium alloys by severe plastic deformation. In *Advances in Wrought Magnesium Alloys*; Bettles, C., Barnett, M., Eds.; Woodhead Publishing: Cambridge, UK, 2012; pp. 144–185.
- Yuan, Y.; Ma, A.; Jiang, J.; Lu, F.; Jian, W.; Song, D.; Zhu, Y.T. Optimizing the strength and ductility of AZ91 Mg alloy by ECAP and subsequent aging. *Mater. Sci. Eng. A* 2013, 588, 329–334. [CrossRef]
- Al-Zubaydi, A.S.J.; Zhilyaev, A.P.; Wang, S.C.; Reed, P.A.S. Superplastic behaviour of AZ91 magnesium alloy processed by high-pressure torsion. *Mater. Sci. Eng. A* 2015, 637, 1–11. [CrossRef]
- 23. Rao, K.; Suresh, K.; Prasad, Y.; Hort, N.; Gupta, M. Enhancement of Strength and Hot Workability of AZX312 Magnesium Alloy by Disintegrated Melt Deposition (DMD) Processing in Contrast to Permanent Mold Casting. *Metals* **2018**, *8*, 437. [CrossRef]
- 24. Johanes, M.; Tekumalla, S.; Gupta, M. Fe3O4 Nanoparticle-Reinforced Magnesium Nanocomposites Processed via Disintegrated Melt Deposition and Turning-Induced Deformation Techniques. *Metals* **2019**, *9*, 1225. [CrossRef]
- 25. Tekumalla, S.; Gupta, N.; Gupta, M. Influence of turning speed on the microstructure and properties of magnesium ZK60 alloy pre-processed via turning-induced-deformation. J. Alloy. Compd. 2020, 831, 154840. [CrossRef]
- Guo, Y.; Salahshoor, M. Process mechanics and surface integrity by high-speed dry milling of biodegradable magnesium–calcium implant alloys. *CIRP Ann.* 2010, 59, 151–154. [CrossRef]
- Gugulothu, B.; Kumsa, D.K.; Kassa, M.B. Effect of process parameters on centre lathe of EN8 steel in turning process. *Mater. Today* Proc. 2020, 46, 228–233. [CrossRef]
- Tekumalla, S.; Chun, L.S.; Gupta, M. Preprocessing of powder to enhance mechanical and thermal response of bulk magnesium. *Met. Powder Rep.* 2019, 74, 137–140. [CrossRef]
- 29. Atlas Foundry Company. *Mechanical Properties of Gray Iron—Damping Capacity*. Available online: http://www.atlasfdry.com/grayiron-damping.htm (accessed on 6 August 2021).
- Li, Q.; Jiang, G.; Dong, J.; Hou, J.; He, G. Damping behavior and energy absorption capability of porous magnesium. J. Alloy. Compd. 2016, 680, 522–530. [CrossRef]
- Xie, Z.-K.; Tane, M.; Hyun, S.-K.; Okuda, Y.; Nakajima, H. Vibration–damping capacity of lotus-type porous magnesium. *Mater. Sci. Eng. A* 2006, 417, 129–133. [CrossRef]
- 32. Li, B.; Lavernia, E.J. Spray Forming of MMCs. In *Comprehensive Composite Materials*, 1st ed.; Kelly, A., Zweben, C., Eds.; Online; Elsevier: Amsterdam, The Netherlands, 2000; Volume 3, pp. 617–653.

- 33. Gupta, M.; Wong, W.L.E. Magnesium-based nanocomposites: Lightweight materials of the future. *Mater. Charact.* 2015, 105, 30–46. [CrossRef]
- 34. Tekumalla, S.; Shabadi, R.; Yang, C.; Seetharaman, S.; Gupta, M. Strengthening due to the in-situ evolution of β1′ Mg-Zn rich phase in a ZnO nanoparticles introduced Mg-Y alloy. *Scr. Mater.* **2017**, *133*, 29–32. [CrossRef]
- Tekumalla, S.; Yang, C.; Seetharaman, S.; Wong, W.L.E.; Goh, C.S.; Shabadi, R.; Gupta, M. Enhancing overall static/dynamic/damping/ignition response of magnesium through the addition of lower amounts (<2%) of yttrium. *J. Alloy. Compd.* 2016, 689, 350–358. [CrossRef]
- Kim, S.-H.; Lee, S.W.; Moon, B.G.; Kim, H.S.; Kim, Y.M.; Park, S.H. Influence of extrusion temperature on dynamic deformation behaviors and mechanical properties of Mg-8Al-0.5Zn-0.2Mn-0.3Ca-0.2Y alloy. *J. Mater. Res. Technol.* 2019, *8*, 5254–5270. [CrossRef]
- 37. Stanford, N. Micro-alloying Mg with Y, Ce, Gd and La for texture modification—A comparative study. *Mater. Sci. Eng. A* 2010, 527, 2669–2677. [CrossRef]
- 38. Yu, H.; Xin, Y.; Wang, M.; Liu, Q. Hall-Petch relationship in Mg alloys: A review. J. Mater. Sci. Technol. 2018, 34, 248–256. [CrossRef]
- Yang, W.; Tekumalla, S.; Gupta, M. Cumulative Effect of Strength Enhancer—Lanthanum and Ductility Enhancer—Cerium on Mechanical Response of Magnesium. *Metals* 2017, 7, 241. [CrossRef]
- 40. Brush Wellman, Inc. Grain Size and Material Strength. In *Technical Tidbits*; Brush Wellman, Inc.: Mayfield Heights, OH, USA, 2010.