Supplementary Materials: pH-Triggered Interfacial Interaction of Kaolinite/Chitosan Nanocomposites with Anionic Azo Dye

Shaikat Chandra Dey, Mokrema Moztahida, Mithun Sarker, Md. Ashaduzzaman and Sayed Md. Shamsuddin

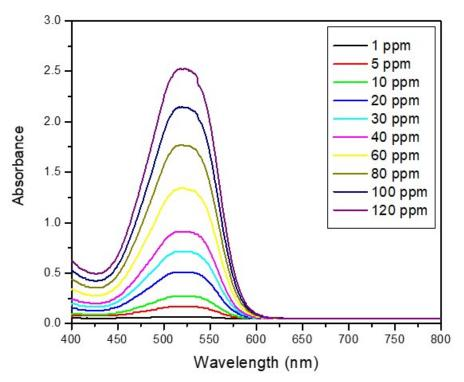


Figure S1. Visible spectra for aqueous solutions of Remazol Red (RR).

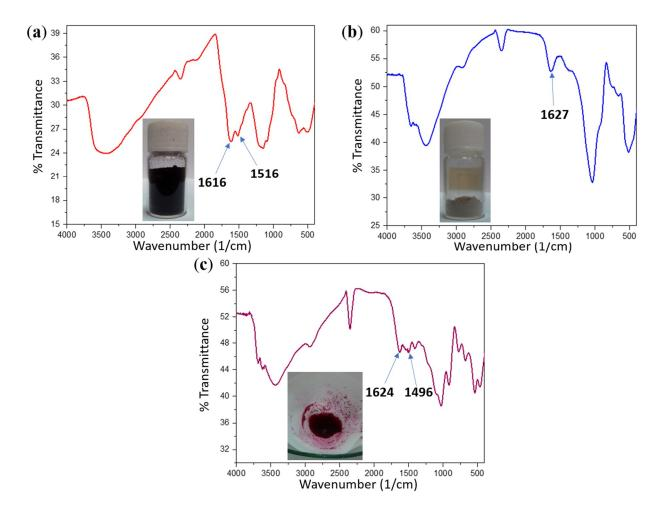


Figure S2. FTIR spectrum of (a) RR, (b) NK80C20, and (c) RR loaded NK80C20. Insets show photographs of the respective materials. The shifting of characteristic absorption bands strongly supports the interfacial electrostatic interaction between positively charged NK80C20 and anionic RR. Dye-loaded adsorbents were successfully isolated from the aqueous solution via filtration.




Figure S3. Image of (a) RR solution before adsorption, (b) RR solution after adsorption by Chitosan, and (c) RR solution after adsorption by NK₈₀C₂₀.