## Supplementary material: Key Findings from the European Men-Who-Have-Sex-With-Men Internet Survey in Greece

Katerina Pantavou, Georgios Tsiakalakis, Sophocles Chanos, Georgios Polkas, Georgios Papageorgiou, Nicolaos Dedes, Axel J. Schmidt and Georgios K. Nikolopoulos

None893.1How many years have you spent in full-time education since the age of 16?1 to 577226.516?6 to 10129844.6Over 1045415.6Not answered29610.2Total2909100Employed furt-time.131245.1Employed part-time2418.3Self-employed36312.5Unemployed36912.7Which of the following best de- scribes your current occupation?Retired672.3Long-term sick leave/medically retired150.5Other702.4Not answered180.6Total2909100Living really comfortably on present income2177.5Living comfortably on present income2113.3Neither comfortable nor struggling on present income21213.0Neither comfortable nor struggling on present income52418.0"Really struggling on present income250.9		N	%	
full-time education since the age of 16? 6 to 10 1298 44.6   16? Over 10 454 15.6   Not answered 296 10.2   Total 2909 100   Employed full-time. 1312 45.1   Employed part-time 241 8.3   Self-employed 363 12.5   Unemployed 369 12.7   Student 454 15.6   Student 454 15.6   Core-rem sick leave/medically retired 67 2.3   Long-term sick leave/medically retired 15 0.5   Other 70 2.4   Not answered 18 0.6   Total 2909 100   Living really comfortably on present income 217 7.5   Living comfortably on present income 621 21.3   Neither comfortable nor struggling on present income 524 18.0   Struggling on present income 524 8.7	None	89	3.1	
16?   Over 10   454   15.6     Not answered   296   10.2     Total   2909   100     Employed full-time.   1312   45.1     Employed part-time   241   8.3     Self-employed   363   12.5     Unemployed   369   12.7     Student   454   15.6     Student   454   15.6     Long-term sick leave/medically retired   67   2.3     Long-term sick leave/medically retired   15   0.5     Other   70   2.4     Not answered   18   0.6     Total   2909   100     Living really comfortably on present income   217   7.5     Living comfortably on present income   621   21.3     Neither comfortable nor struggling on present income   1268   43.6     Struggling on present income   524   18.0     "Really struggling on present income   254   8.7	1 to 5	772	26.5	
Not answered29610.2Total2909100Employed full-time.131245.1Employed part-time2418.3Self-employed36312.5Unemployed36912.7Student45415.6Student45415.6Cong-term sick leave/medically retired672.3Long-term sick leave/medically retired150.5Other702.4Not answered180.6Total2909100Living really comfortably on present income2177.5Living comfortably on present income62121.3Neither comfortable nor struggling on present income52418.0Struggling on present income52418.0"Really struggling on present income5248.7	6 to 10	1298	44.6	
Total2909100Employed full-time.131245.1Employed part-time2418.3Self-employed36312.5Unemployed36912.7Student45415.6Student45415.6Cong-term sick leave/medically retired672.3Long-term sick leave/medically retired150.5Other702.4Not answered180.6Total2909100Living really comfortably on present income2177.5Living comfortably on present income21221.3Neither comfortable nor struggling on present income126843.6Struggling on present income52418.0"Really struggling on present income5248.7	Over 10	454	15.6	
Employed full-time.131245.1Employed part-time2418.3Self-employed36312.5Unemployed36912.7Unemployed36912.7Student45415.6Scribes your current occupation?Retired672.3Long-term sick leave/medically retired150.5Other702.4Not answered180.6Total2909100Living really comfortably on present income2177.5Living comfortably on present income62121.3Neither comfortable nor struggling on present income126843.6Struggling on present income52418.0"Really struggling on present income2548.7	Not answered	296	10.2	
Employed part-time2418.3Self-employed36312.5Unemployed36912.7Which of the following best de- scribes your current occupation?Student45415.6Cong-term sick leave/medically retired672.32.3Long-term sick leave/medically retired150.50.5Other702.40.60.6Total2909100100100Living really comfortably on present income2177.521.3Neither comfortable nor struggling on present income62121.3Neither comfortable nor struggling on present income52418.0Struggling on present income52418.0"Really struggling on present income5248.7	Total	2909	100	
Self-employed36312.5Unemployed36912.7Which of the following best describes your current occupation?Student45415.6Student672.3Long-term sick leave/medically retired150.5Other702.4Not answered180.6Total2909100Living really comfortably on present income2177.5Living comfortably on present income62121.3Neither comfortable nor struggling on present income126843.6Struggling on present income52418.0"Really struggling on present income2548.7	Employed full-time.	1312	45.1	
Self-employed36312.5Unemployed36912.7Which of the following best describes your current occupation?Student45415.6Scribes your current occupation?Retired672.3Long-term sick leave/medically retired150.5Other702.4Not answered180.6Total2909100Living really comfortably on present income2177.5Living comfortably on present income62121.3Neither comfortable nor struggling on present income126843.6Struggling on present income52418.0"Really struggling on present income2548.7	Employed part-time	241	8.3	
Which of the following best describes your current occupation?Student45415.6scribes your current occupation?Retired672.3Long-term sick leave/medically retired150.5Other702.4Not answered180.6Total2909100Living really comfortably on present income2177.5Living comfortably on present income62121.3Neither comfortable nor struggling on present income126843.6Struggling on present income52418.0"Really struggling on present income2548.7		363	12.5	
scribes your current occupation?Retired672.3Long-term sick leave/medically retired150.5Other702.4Not answered180.6Total2909100Living really comfortably on present income2177.5Living comfortably on present income62121.3Neither comfortable nor struggling on present income126843.6Struggling on present income52418.0"Really struggling on present income2548.7	1 P	369	12.7	,
Which of these phrases would you say comes closest to your feelings about your income these days?Long-term sick leave/medically retired150.50 Cher702.40 Not answered180.6100180.6100<	Student	454	15.6	
Long-term sick leave/medically retired150.5Other702.4Not answered180.6Total2909100Living really comfortably on present income2177.5Living comfortably on present income62121.3Neither comfortable nor struggling on present income126843.6Struggling on present income52418.0"Really struggling on present income2548.7	Retired	67	2.3	
Other702.4Not answered180.6Total2909100Living really comfortably on present income2177.5Living comfortably on present income62121.3Neither comfortable nor struggling on present income126843.6Struggling on present income52418.0"Really struggling on present income2548.7	Long-term sick leave/medically retired	15	0.5	
Total 2909 100   Total 2909 100   Living really comfortably on present income 217 7.5   Living comfortably on present income 621 21.3   Neither comfortable nor struggling on present income 1268 43.6   Struggling on present income 524 18.0   "Really struggling on present income 254 8.7	· ·	70	2.4	
Which of these phrases would you say comes closest to your feelings about your income these days?Living really comfortably on present income2177.5Living comfortably on present income62121.3Neither comfortable nor struggling on present income126843.6Struggling on present income52418.0"Really struggling on present income2548.7	Not answered	18	0.6	
Which of these phrases would you say comes closest to your feelings about your income these days?Living comfortably on present income62121.3Living comfortable nor struggling on present income126843.6Struggling on present income52418.0"Really struggling on present income2548.7	Total	2909	100	
Which of these phrases would you say comes closest to your feelings about your income these days?Living comfortably on present income62121.3Living comfortable nor struggling on present income126843.6Struggling on present income52418.0"Really struggling on present income2548.7	Living really comfortably on present income	217	7.5	
which of these phrases would you say comes closest to your feelings about your income these days?Neither comfortable nor struggling on present income126843.6Struggling on present income52418.0"Really struggling on present income2548.7	· · · ·	621	21.3	
about your income these days?Struggling on present income52418.0"Really struggling on present income2548.7		1268	43.6	
"Really struggling on present income 254 8.7		524	18.0	
		254	8.7	
		25	0.9	
Total 2909 100	Total	2909	100	
Total 2909	Living comfortably on present income Neither comfortable nor struggling on present income Struggling on present income "Really struggling on present income Not answered	1268 524 254 25		43.6 18.0 8.7 0.9
	exual Identity <sup>2</sup> N % Outness <sup>3</sup>		N	0
 T		1 to 5 6 to 10 Over 10 Not answered Total Employed full-time. Employed part-time Self-employed Unemployed Student Retired Long-term sick leave/medically retired Other Not answered Total Living really comfortably on present income Living comfortably on present income Neither comfortable nor struggling on present income Struggling on present income Struggling on present income "Really struggling on present income Not answered Total Total	None   89     1 to 5   772     6 to 10   1298     Over 10   454     Not answered   296     Total   2909     Employed full-time.   1312     Employed part-time   241     Self-employed   363     Unemployed   369     Student   454     Retired   67     Long-term sick leave/medically retired   15     Other   70     Not answered   18     Total   2909     Living really comfortably on present income   217     Living comfortably on present income   621     Neither comfortable nor struggling on present income   524     "Really struggling on present income   524     "Really struggling on present income   25     Not answered   25     Total   2909	None   89   3.1     1 to 5   772   26.5     6 to 10   1298   44.6     Over 10   454   15.6     Not answered   296   10.2     Total   2909   100     Employed full-time.   1312   45.1     Employed part-time   241   8.3     Self-employed   363   12.5     Unemployed   363   12.5     Unemployed   369   12.7     Student   454   15.6     Retired   67   2.3     Long-term sick leave/medically retired   15   0.5     Other   70   2.4     Not answered   18   0.6     Total   2909   100     Living really comfortably on present income   217   7.5     Living comfortably on present income   1268   43.6     Struggling on present income   524   18.0     "Really struggling on present income   25   0.9     Total   290

Table S1. Education, current occupation/work status, and feelings about current income.

Sexual Attraction <sup>1</sup>	N	%	Sexual Identity <sup>2</sup>	N	%	Outness <sup>3</sup>	N	%
Sexual Attraction	1	/0	Sexual Identity	14	/0	Outliess	11	70
Men	2868	82.2	Gay or homosex- ual	2099	72.2	All or almost all	489	17.0
Women	511	14.6	Bisexual	440	15.1	More than half	643	22.4
Non-binary <sup>4</sup>	99	2.8	Straight or hetero- sexual	44	1.5	Less than half	423	14.7
I'm not attracted to anyone	5	0.1	I don't usually use a term	11	0.4	Few	941	32.7
Not answered	8	0.2	Not answered	314	10.8	None	371	12.9
						Not answered	9	0.3
Total	3491	100		2909	100		2876	100

<sup>1</sup> Who are you sexually attracted to?—Participants could select as many as apply. <sup>2</sup> Which of the following options best describes how you think of yourself? <sup>3</sup> Thinking about all the people who know you (including family, friends, and work or study colleagues), what proportion know that you are attracted to men?—Question shown when answer to question "who are you sexually attracted to?" was any of men. <sup>4</sup>People who identify as neither men nor women, or as both.

Do you currently have a steady partner?	N	%		N	%
No, I am single	1750	60.2	When did your most recent steady relation	nship break-	up?
		_	I've never had a steady relationship	450	15.5
			Within the last 24 hours	2	0.1
			Within the last 7 days	11	0.4
			Within the last 4 weeks	53	1.8
			Within the last 6 months	201	6.9
			Within the last 12 months	229	7.8
			Within the last 5 years	495	17.0
			More than 5 years ago	228	7.8
			Not answered	83	2.9
		_	Total	1752	100
Yes, I have a steady partner	867	29.8	Are you currently in a steady relation	nship with <sup>1</sup>	
		_	One man only	704	81.0
			More than one man (no women/non-binary)	63	7.2
			One non-binary only	4	0.5
			One woman	18	2.1
			More than one woman	10	1.2
I'm not sure or it's compli-			Not answered	3	0.3
cated	290	10.0	Total	869	100
Not answered	2	0.1			
Total	2909	100			

Table S3: Percentages of current partnerships, type of partnership, and when the last steady partnership broke up.

<sup>1</sup>Participants could select as many as apply.

Table S4.	Buying	and	selling	sex.
-----------	--------	-----	---------	------

	When was the last tim	e you paid a man to hav	e When was the last tin	ne you were paid by
	sex w	ith you?	man to have s	sex with him?
	Ν	%	Ν	%
Never	2224	76.5	2484	85.4
Within 24 hours	5	0.2	10	0.3
Within 7 days	44	1.5	17	0.6
Within 4 weeks	55	1.9	19	0.7
Within 6 months	117	4.0	35	1.2
Within 12 months	90	3.1	29	1.0
Within 5 years	146	5.0	90	3.1
More than 5 years ago	133	4.6	128	4.4
Not answered	95	3.3	97	3.3
Total	2909	100	2909	100

**Table S5.** Mental health. Men were asked to report how often they had been bothered by the following problems over the last two weeks (*n* = 2909).

			N		
			(%)		
	Not at All	Some	More than Half	Nearly Every	Not Answered
	Not at All	Days	the Days	Day	Not Answered
Fasling narrows, envious or on adap	660	1397	417	420	15
Feeling nervous, anxious or on edge	(22.7)	(48.0)	(14.3)	(14.4)	(0.5)
Not hains able to stan or control warrying	1361	1049	268	200	31
Not being able to stop or control worrying	(46.8)	(36.1)	(9.2)	(6.9)	(1.1)
Little interest or placetors in doing things	1084	1180	356	261	28
Little interest or pleasure in doing things	(37.3)	(40.6)	(12.2)	(9.0)	(1.0)
Feeling down, depressed, or hopeless	1137	1183	316	246	27

	(39.1)	(40.7)	(10.9)	(8.5)	(0.9)
	Normal	Mild	Moderate	Severe	Not Answered
Anviety and depression (PHO 4) secto (PHO 4 secto) 1	1116	1055	420	259	59
Anxiety and depression (PHQ-4) score (PHQ-4 score) <sup>1</sup>	(38.4)	(36.3)	(14.4)	(8.9)	(2.0)
<sup>1</sup> Patient Health Qu	estionaire-4	4 (PHQ-4 )	) [2].		
Table S6. Al	cohol depe	ndency.			
				N (%)	
			Yes	No	Not answered
Have you tried to cut down on your drink	in a?		602	1952	26
Have you med to cut down on your drink	ing:		(23.3)	(76.7)	(1.0)
Have people annoyed you by criticising your o		186	2357	37	
mave people annoyed you by childising your o	iiiikiiig:		(7.1)	(91.4)	(1.4)
Have you felt bad or guilty about your drir		319	2222	39	
Have you left bad of guilty about your diff	iking:		(12.4)	(86.1)	(1.5)
Have you taken a drink first thing in the morning to steady y	your nerves	or get rid	l of 94	2458	28
a hangover?			(3.6)	(95.3)	(1.1)
Alcohol donondone: (CACEA) 1			289	2560	60
Alcohol dependency (CAGE4) <sup>1</sup>			(9.9)	(88.0)	(2.1)

<sup>1</sup>CAGE4 questions for alcohol use [1].

Table S7. Sex with non-steady male partners and condom use in the last 12 months.

	N	%		N	%
lave you ever had any kind of sex	with a man (please	include any	Have you ever had intercourse	with a man eith	er with o
sexual contact, not ju	ust intercourse)?		without a co	ondom?	
No	85	2,9		212	7.3
Yes	2.821	97,0		2.603	89.5
Not answered	3	0,1		9	0.3
Total	2909	100		2909	100
Have you had any kind of sex wit	th a non-staady ma	la nartnar?	How often were condoms used	when you had in	ntercours
Have you had any kind of sex with	in a non-steady ma	le partiler:	with non-steady n	nale partners?	
No	742	25.5	Never	79	4.2
Yes	2153	74.0	Seldom	74	3.9
Not answered	14	0.5	Sometimes	132	7.0
			Mostly	540	28.6
			Always	1058	56.0
			Not answered	6	0.3
Total	2909	100	Total	1889	100
	Num	ber of non-st	eady male		
Intercourse	partners		Condomless interc	ourse partners	
None	245	11.4		946	50.1
1	294	13.7		322	17.1
2	274	12.7		182	9.6
3	180	8.4		82	4.3
4	137	6.4		64	3.4
5	163	7.6		30	1.6
6	70	3.3		21	1.1
7	44	2.0		18	1.0
8	55	2.6		5	0.3
9	18	0.8		6	0.3
10	133	6.2		33	1.8
11–20	254	11.8		48	2.5
21–30	108	5.0		26	1.4
31–40	49	2.3		9	0.5
41–50	32	1.5		10	0.5

>50	78	3.6		19	1.0
Not answered	19	0.9		68	3.6
Total	2153	100		1889	100
	Table S8. S	Gex under intoxication.			
			Ν		%
		None o	of it 1573		58.6
		Almost nor	ne of it 582		21.7
		Less thar	n half 256		9.5
In the last 12 months, how much of the	ne sex you've had	About l	half 82		3.1
with men has been under the influence	e of alcohol or any	More that	n half 76		2.8
other drug?		Almost al	ll of it 73		2.7
-		All of	it 29		1.1
		Not answ	vered 13		0.5
		Tota	1 2688		100

Table S9. Self-eff	icacy measures cons	idering se	ex(n = 290)	19).		
			i	N		
(%)						
	Strongly Disagree	Disagree	e Not Sure	e Agree	Strongly Agree	Not Answered
The sex I have is always as safe as I want it to be.	60	184	417	1302	938	8
	(2.1)	(6.3)	(14.3)	(44.8)	(32.2)	(0.3)
I find it soon to som (not to som I don't ment	31	113	328	1084	1337	16
I find it easy to say 'no' to sex I don't want.	(1.1)	(3.9)	(11.3)	(37.3)	(46.0)	(0.5)

			N (%)			
Concerned here available to	I knew this al-	I wasn't sure	I didn't know this	I don't understand this	I do not holiovo this	Not answered
General knowledge	ready	about this	already	I don t understand this	I do not believe this	Not answered
AIDS is caused by a virus called HIV.	2835	47	19	2	4	2
AID'S IS caused by a virus called III v.	(97.5)	(1.6)	(0.7)	(0.1)	(0.1)	(0.1)
You cannot be confident about whether someone has	2706	116	35	23	25	4
HIV or not from their appearance.	(93.0)	(4.0)	(1.2)	(0.8)	(0.9)	(0.1)
Transmission						
HIV cannot be passed during kissing, including deep	2581	229	53	1	27	18
kissing, because saliva does not transmit HIV.	(88.7)	(7.9)	(1.8)	(0.0)	(0.9)	(0.6)
You can pick up HIV through your penis while being	2479	293	107	0	9	21
'active' in anal or vaginal sex without a condom, even if you don't ejaculate.	(85.2)	(10.1)	(3.7)	(0.0)	(0.3)	(0.7)
You can pick up HIV through your rectum or vagina while being 'passive' during sex.	2788	55	36	2	2	26
	(95.8)	(1.9)	(1.2)	(0.1)	(0.1)	(0.9)
Test						
There is a medical test that can show whether or not	2858	26	13	3	3	6
you have HIV.	(92.3)	(0.9)	(0.5)	(0.1)	(0.1)	(0.2)
If someone becomes infected with HIV it may take	2629	171	93	4	8	4
several weeks before it can be detected in a test.	(90.4)	(5.9)	(3.2)	(0.1)	(0.3)	0.1)
Treatment						
There is currently no cure for HIV infection.	2379	294	97	16	107	16
There is currently no cure for the v intection.	(81.8)	(10.1)	(3.3)	(0.6)	(3.7)	(0.6)
HIV infection can be controlled with medicines so	2689	135	53	2	6	24
that its impact on health is much less.	(92.4)	(4.6)	(1.8)	(0.1)	(0.2)	(0.8)

**Table S10.** HIV transmission, testing, and treatment knowledge (*n* = 2909). All the following statements are true.

Epidemiologia <b>2021</b> , 2				S6 of S11		
A person with HIV who is on effective treatment	1466	709	495	36	187	16
(called 'undetectable viral load') cannot pass his/her virus to someone else during sex.	(50.4)	(24.4)	(17.0)	(1.2)	(6.4)	(0.6)

**Table S11.** Post-exposure prophylaxis (PEP) and pre-exposure prophylaxis (PrEP) knowledge (*n* = 2909). All the following statements are true.

		N (%)				
	I knew this al-		out I didn't know	* 1 // 1 / 1/1*		NT / 1
	ready	this	this already	I don't understand this	I do not believe this	Not answered
Post-exposure prophylaxis (PEP) attempts to stop HIV	1640	387	814	34	24	10
infection taking place after a person is exposed to the						
virus (for example by having intercourse without a condom).	(56.4)	(13.3)	(28.0)	(1.2)	(0.8)	(0.3)
	1158	505	1215	12	11	8
PEP is a one-month course of anti-HIV drugs.	(39.8)	(17.4)	(41.8)	(0.4)	(0.4)	(0.3)
PEP should be started as soon as possible after expo-	1556	309	1006	5	8	25
sure, preferably within hours.	(53.5)	(10.6)	(34.6)	(0.2)	(0.3)	(0.9)
Pre-exposure prophylaxis (PrEP) involves someone	1267	365	1209	36	19	13
who does not have HIV taking pills before as well as after sex to prevent him/her from getting HIV.	(43.6)	(12.6)	(41.6)	(1.2)	(0.7)	(0.5)
PrEP can be taken as a single daily pill if someone	963	416	1454	28	30	18
does not know in advance when they will have sex.	(33.1)	(14.3)	(50.0)	(1.0)	(1.0)	(0.6)
If someone knows in advance when they will have sex, PrEP needs to be taken as a double dose approximately	379	376	2.043	47	32	32
24 hours before sex and then at both 24 and 48 hours after the double dose.	(13.0)	(12.9)	(70.2)	(1.6)	(1.1)	(1.1)

				N (%)			
	I knew this already	I wasn't sure about this	I didn't know this already	I don't understand this	I do not believe this	Not answered	
Hepatitis is an inflammation of the liver.	2224	401	266	3	4	11	
	(76.5)	(13.8)	(9.1)	(0.1)	(0.1)	(0.4)	
Most cases of hepatitis are caused by vi-	2073	550	259	3	6	18	
ruses.	(71.3)	(18.9)	(8.9)	(0.1)	(0.2)	(0.6)	
There are several types of hepatitis vi-	2589	128	165	2	1	24	
ruses, named after the letters of the alphabet.	(89.0)	(4.4)	(5.7)	(0.1)	(0.0)	(0.8)	
Vaccines exist for both hepatitis A and	2457	329	101	2	2	18	
hepatitis B.	(84.5)	(11.3)	(3.5)	(0.1)	(0.1)	(0.6)	
Doctors recommend men-who-have-sex	1501	603	774	7	10	14	
with- men are vaccinated against both hepatitis A and hepatitis B viruses.	(51.6)	(20.7)	(26.6)	(0.2)	(0.3)	(0.5)	
^		Hep	oatitis A		Hepatitis B		
Do you know where you could get vac-	No	671	40.6		620	40.8	
cinated against	Yes	600	36.3		551	36.2	
	Not sure	360	21.8		345	22.7	
_	Not answered	20	1.2		5	0.3	
	Total	1651	100		1521	100	

**Table S12.** Hepatitis knowledge and knowledge of where to get hepatitis A and B vaccinations among men who could benefit from hepatitis A and B vaccine (i.e., men who had not been vaccinated against hepatitis A/B or who had not completed the course of vaccinations, or who did not know their hepatitis A/B vaccination status).

When was the last time you		Ν	%
	Never	1316	45.2
	Within the last 24 hours	58	2.0
were stared at or intimidated because some- one knew or presumed you are attracted to men?	Within the last 7 days	136	4.7
	Within the last 4 weeks	129	4.4
	Within the last 6 months	204	7.0
	Within the last 12 months	162	5.6
	Within the last 5 years	322	11.1
	More than 5 years ago	573	19.7
	Not answered	9	0.3
—	Never	1298	44.6
	Within the last 24 hours	25	0.9
	Within the last 7 days	45	1.6
had verbal insults directed at you, because	Within the last 4 weeks	79	2.7
omeone knew or presumed you are attracted to men?	Within the last 6 months	155	5.3
to men?	Within the last 12 months	129	4.4
	Within the last 5 years	407	14.0
	More than 5 years ago	757	26.0
	Not answered	14	0.5
—	Never	2553	87.8
	Within the last 24 hours	5	0.2
	Within the last 7 days	3	0.1
were punched, hit, kicked, or beaten because someone knew or presumed you are attracted	Within the last 4 weeks	9	0.3
	Within the last 6 months	10	0.3
to men?	Within the last 12 months	19	0.7
	Within the last 5 years	53	1.8
	More than 5 years ago	247	8.5
	Not answered	10	0.3

**Table S13.** Homophobic abuse: intimidation, insults, and violence (*n* = 2909).

Table S14. Sources of condoms in the last 12 months and most common source.

	$oldsymbol{N}$	%
Where have you got condo	oms from? 1	
From an online pharmacy	119	2.9
Bought at a physical shop (not online)	2072	49.9
Bought from a vending machine	76	1.8
Free from clinics	265	6.4
Free from gay bars or clubs	232	5.6
Free from saunas	206	5.0
Free from gay or HIV community organisations	419	10.1
From friends or sex partners	376	9.0
Other answers	80	1.9
I have not got condoms in the last 12 months	299	7.2
Not answered	11	0.3
Total	4155	100

<sup>1</sup> Participants could select as many as apply.

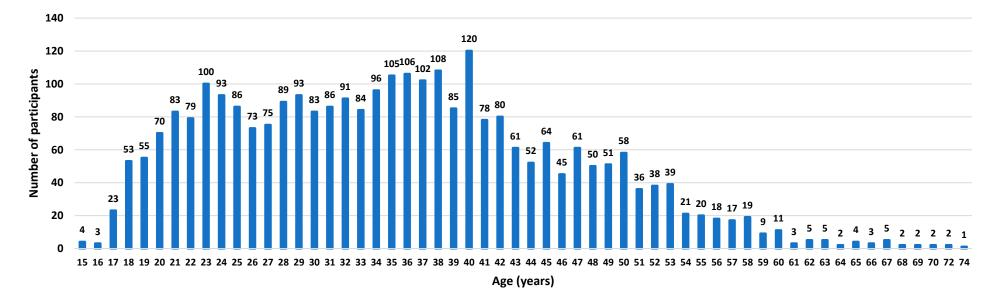
		N	%
	Never	64	2.2
	Within the last 24 hours	324	11.1
	Within the last 7 days	564	19.4
When was the last time you saw or heard	Within the last 4 weeks	484	16.6
any information about HIV or STIs specifi-	Within the last 6 months	514	17.7
cally for men who have sex with men?)	Within the last 12 months	234	8.0
	Within the last 5 years	118	4.1
	More than 5 years ago	71	2.4
	Not answered	536	18.4
	Total	2909	100

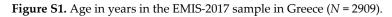
Table S15. Recency of seeing/hearing any information about HIV or STIs specifically for men who have sex with men.

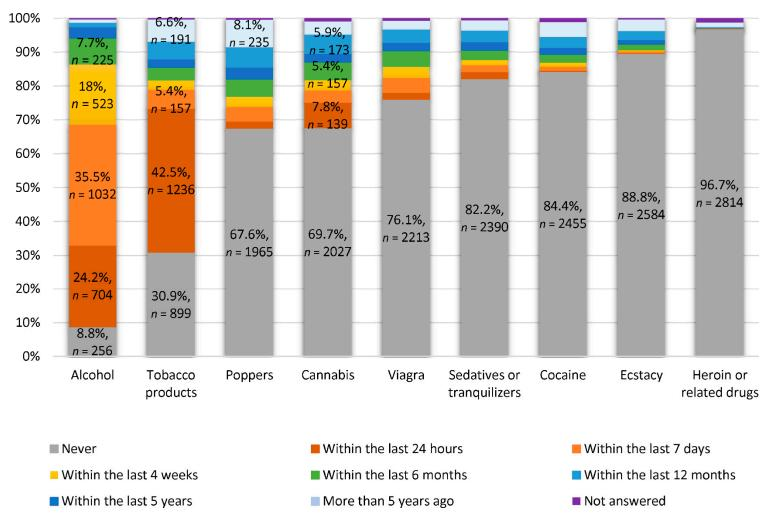
Table S16. Satisfaction with support and information received during HIV testing.

hen you were diagnosed HIV positive/tested for HIV, how satisfied were you with the support and information you received?		positive	HIV negative <sup>1</sup>	
		%	Ν	%
Did not receive any support or information	43	13.5	620	33.0
Very satisfied	88	27.6	677	36.1
Satisfied	109	34.2	396	21.1
Dissatisfied	41	12.9	37	2.0
Very dissatisfied	25	7.8	17	0.9
I don't remember/I did not think about it	13	4.1	100	55.3
Not answered			31	1.7
Total	319	100	1878	100

Epidemiologia 2021, 2, 114–123. https://doi.org/10.3390/epidemiologia2010010







**Figure S2.** Recency of using selected substances. Not included are synthetic cannabinoids, amphetamine, crystal methamphetamine, mephedrone, synthetic stimulants other than mephedrone, GHB/GBL, ketamine, LSD, crack cocaine.